**Polarimetric Raman instrumental development and Stress measurement** application by using polarized Raman spectroscopy

> Gerald Ndong<sup>a,b</sup>, Julien Le Clec'h<sup>c</sup>, Marc Chaigneau<sup>a</sup>, Jean-Luc Hallaert<sup>b</sup>, Mauro Bettiati<sup>c</sup>, Razvigor Ossikovski<sup>a</sup>

<sup>a</sup> LPICM – Ecole Polytechnique, <sup>b</sup> HORIBA Jobin Yvon, <sup>c</sup> 3SPHOTONICS



# Scientific and technical objectives

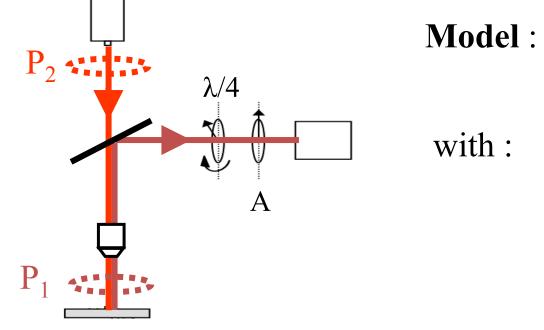
**CONTRAM**: Determining the stress tensor through spatially resolved polarimetric Raman

spectroscopy

Polarimetric Raman spectrometer development (LPICM, HORIBA Jobin Yvon)

- > Validation of the method by reference samples and techniques (LPICM, CEA-LETI)
- > Applications in the stress characterization to innovative structures (LPICM, CEA-LETI)
- >Applications in the stress characterization to semiconductor (Si, SiGe, Ge, GaAs...) and photonic structures (STM, 3SP, LPICM)

**Modeling and characterization of the spectrometer response** 

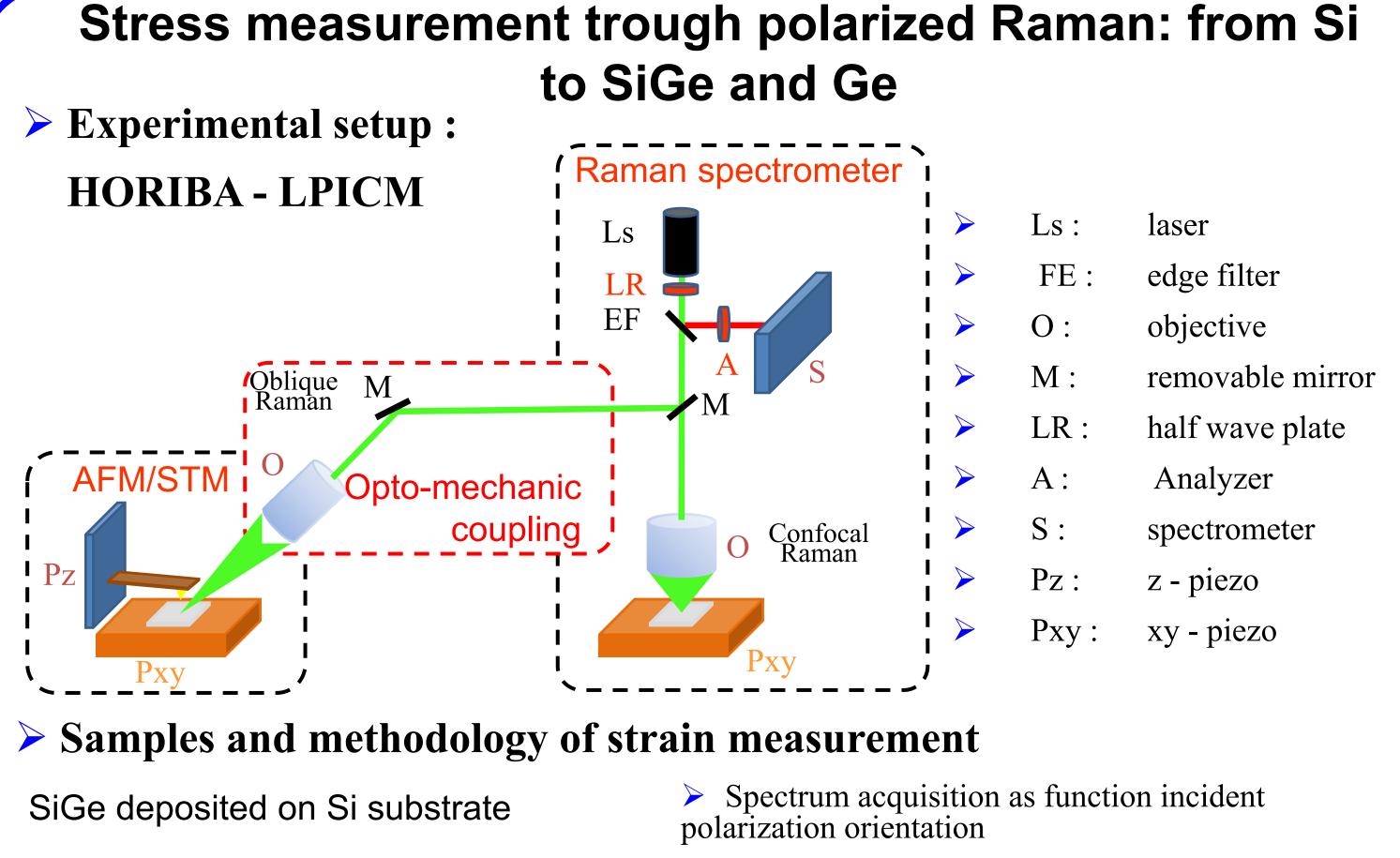


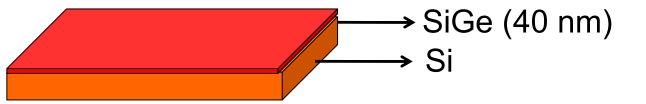
- Exciting path:  $M_{exc} = M_{\Delta}.M_{R}.M_{\Delta}$
- Scattering path :  $M_{det} = M_R M_D M_{\Delta}$
- $M_D$ : linear diattenuator Mueller matrix
- $M_R$ : linear birefringence Mueller matrix
- $M_{\Lambda}$ : depolarizing element Mueller matrix

## **1.** Scattering path characterization :

**2.** Excitation path characterization :

 $\geq$  Rotating polarizer in position  $P_1$  and measurement of the scattering Stokes vectors







## **Oblique incidence**

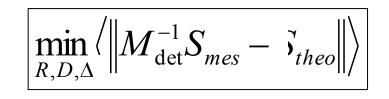
## Normal incidence

> Adjustment the results with the numerical model for

strain or stress tensor identification

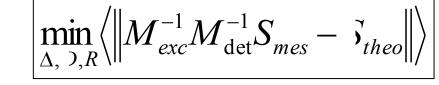
Determining of Raman shift

 $\geq$  Determination of M<sub>det</sub> from :



 $\geq$  Rotating polarizer in position  $P_2$  and measurement of scattering Stokes vectors

 $\geq$  Determination of M<sub>exc</sub> from :



**Parameters of the model :** 

 $[R D \Delta] = [10.88 \circ 0.01 1]$ 

Accuracy of the model:

 $\sigma_{\rm S} = 10^{-2} [2.46 \quad 3.3 \quad 0.8]^{\rm T}$ 

Raman

144

80-20 AuSn eutectic alloy solder pa

CuW heat spread

Metallic layer

AIN bottom plate

GaAs-based laser diode

 $[\Delta D R] = [0.987 \ 0.0069 \ -6.91 \ ^{\circ}]$ 

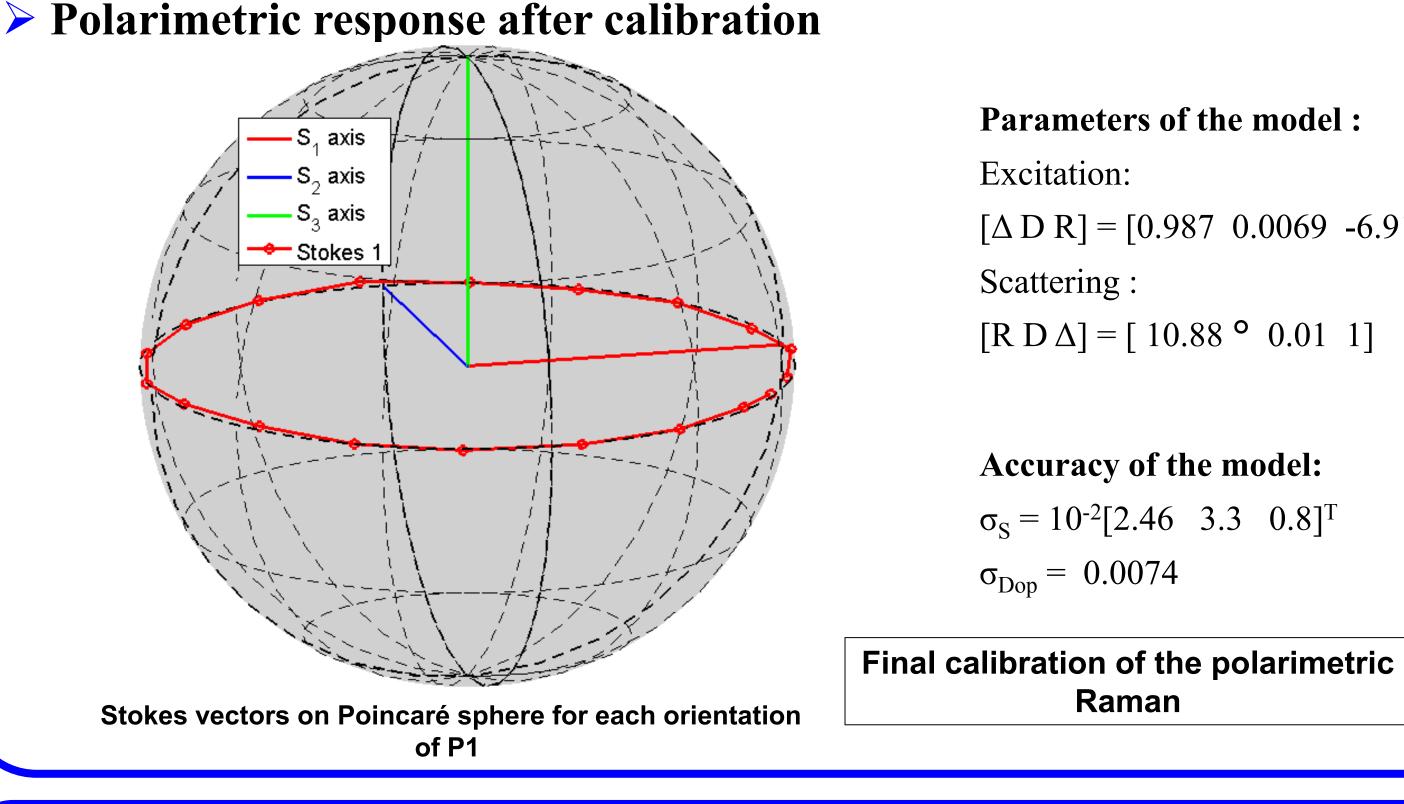
Excitation:

Scattering :

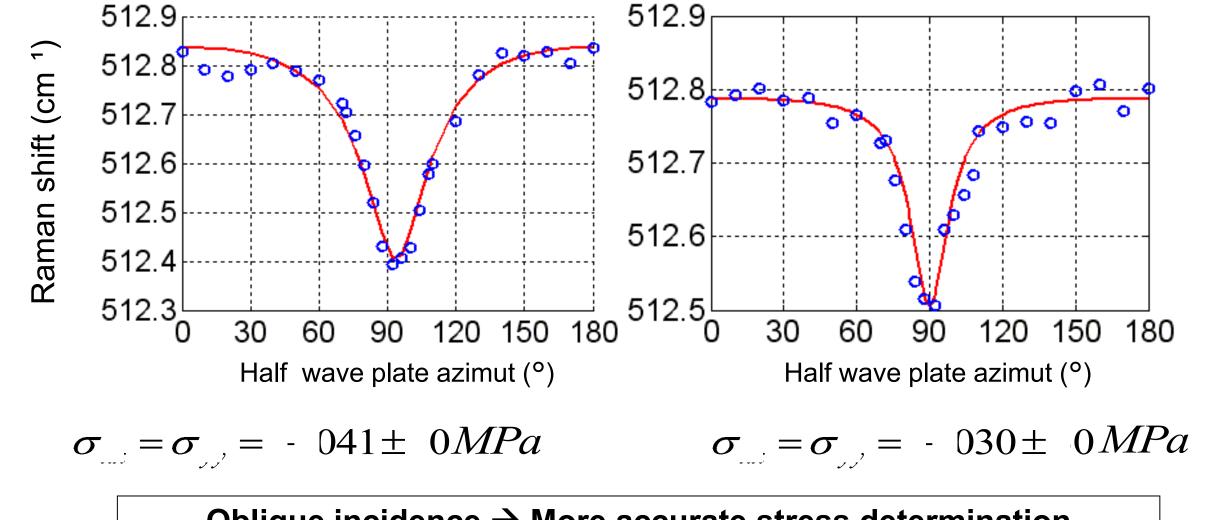
 $\sigma_{\rm Dop} = 0.0074$ 

<u>sulation channe</u>

Output facet



**Problems** : Reducing the mechanical strain due to the transfer (deposition)



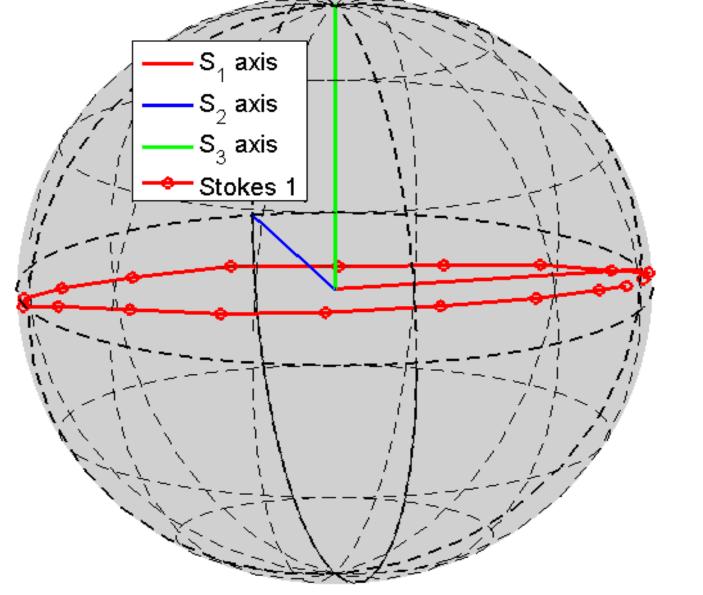
#### Oblique incidence $\rightarrow$ More accurate stress determination

# From polarized Raman to polarimetric Raman...

**Experimental methodology:** polarimétric Raman calibration on Si band  $(521 \text{ cm}^{-1})$ 

To determine Stokes vectors (by Fourier Transform method), we insert in the detection (scattering) path before the analyzer, a rotating quarter wave plate. From 36 measurements at different orientations of the plate, we can determine the backscattering Stokes vector

# > Real polarimetric response of the system in Raman scattering



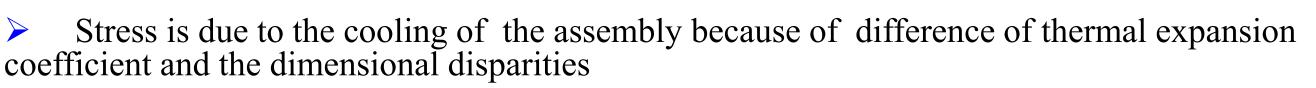
- Confocal Raman configuration
- $\lambda = 514.5 \text{ nm}$
- Dop variation between 0.95 et 1

Three components  $[S_1, S_2, S_3]$ constitute ellipse and no united circle

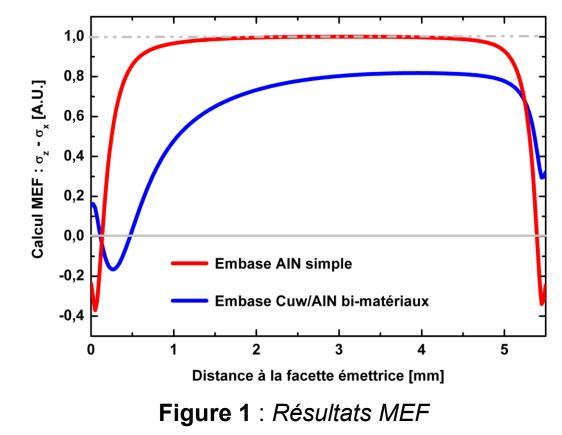
# **3S PHOTONICS RESULTS (with University of McMaster)**

## > Samples

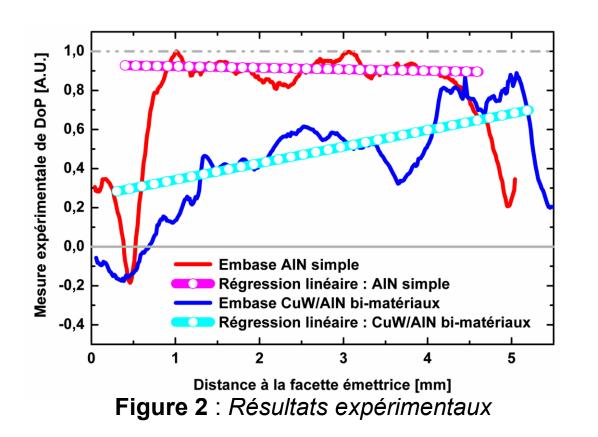
- High power laser diode AlGaAs/GaInAs Plain AIN or original bi-material CuW/AIN
- Lasts brazing in eutectic alloy AuSn [80-20 wt%]
- « *p-side up* » assembly

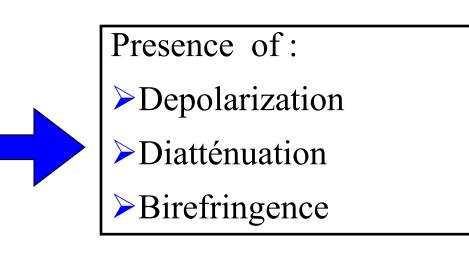


- **Decreasing of the strain by bi-materials approach**
- 1. Theoretical approach: Modeling by finite element method (FEM)
  - **3D thermo-mechanics** model
  - Mechanicals properties of materials
  - Simulation of brazing solidification → cooling from **280°C to 20°C**
  - Determining of the Stress tensor  $\rightarrow$  we show ( $\sigma_z - \sigma_x$ ) (in Fig. 1)



- 2. Experimental approach : degree of polarization (DoP) measurement trough photoluminescence
  - Photoluminescence emitted by superior face of the plan diode AlGaAs/GaInAs
  - DoP is proportional to the difference of strain





**Stokes vectors on Poincaré sphere for each** orientation of P1

## according to two axis of the studied plan $\rightarrow DoP = \frac{L_z - L_x}{L_z + L_x} = \kappa_{\_sGa} \times \sigma_{\_} - \sigma_{\_}$ **Results**

- **FEM** : Reducing the stress level to -20%
- **DoP** : Reducing the stress level to -46%
- **Double side effect** on bi-material submount

Results to be confirmed in polarized or polarimetric Raman by LPICM

razvigor.ossikovski@polytechnique.edu mbettiati@3sphotonics.com jean-luc.hallaert@horiba.com

