

Hydrate Mitigation in Sour and Acid Gases Martha Hajiw

▶ To cite this version:

Martha Hajiw. Hydrate Mitigation in Sour and Acid Gases. Chemical and Process Engineering. Ecole Nationale Supérieure des Mines de Paris, 2014. English. NNT: 2014ENMP0042. tel-01139496

HAL Id: tel-01139496 https://pastel.hal.science/tel-01139496

Submitted on 5 Apr 2015 $\,$

HAL is a multi-disciplinary open access archive for the deposit and dissemination of scientific research documents, whether they are published or not. The documents may come from teaching and research institutions in France or abroad, or from public or private research centers. L'archive ouverte pluridisciplinaire **HAL**, est destinée au dépôt et à la diffusion de documents scientifiques de niveau recherche, publiés ou non, émanant des établissements d'enseignement et de recherche français ou étrangers, des laboratoires publics ou privés.







École doctorale n° 432 : Sciences des Métiers de l'Ingénieur

Doctorat ParisTech

THÈSE

pour obtenir le grade de docteur préparée dans le cadre d'une cotutelle entre

l'École nationale supérieure des mines de Paris

et l'université Heriot Watt

Spécialité " Energétique et Procédés "

présentée et soutenue publiquement par

Martha HAJIW

le 24 novembre 2014

Etude des Conditions de Dissociation des Hydrates de Gaz en Présence de

Gaz Acides

Hydrate Mitigation in Sour and Acid Gases

Directeur de thèse : Christophe COQUELET Co-directeur de la thèse : Antonin CHAPOY

Jury M. Jean-Michel HERRI M. Jean-Noel JAUBERT M. Georgios KONTOGEORGIS M. Florian DOSTER M. Pierre DUCHET-SUCHAUX M. Gerhard LAUERMANN M. Antonin CHAPOY M. Christophe COQUELET

Président Rapporteur Rapporteur Examinateur Examinateur Directeur de thèse Directeur de thèse T H È S E

MINES ParisTech Centre Thermodynamique des Procédés 35, rue Saint Honoré, 77305 Fontainebleau cedex, France

ABSTRACT

While global demand for energy is increasing, it is mostly covered by fossil energies, like oil and natural gas. Principally composed of hydrocarbons (methane, ethane, propane...), reservoir fluids contain also impurities such as carbon dioxide, hydrogen sulphide and nitrogen. To meet the request of energy demand, oil and gas companies are interested in new gas fields, like reservoirs containing high concentrations of acid gases.

Natural gas transport is done under high pressure and these fluids are also saturated with water. These conditions are favourable to hydrates formation, leading to pipelines blockage. To avoid these operational problems, thermodynamic inhibitors, like methanol or ethanol, are injected in lines.

It is necessary to predict with more accuracy hydrates boundaries in different systems to avoid their formation in pipelines for example, as well as vapour liquid equilibria (VLE) in both sub-critical regions. Phase equilibria predictions are usually based on cubic equations of state and applied to mixtures, mixing rules involving the binary interaction parameter are required. A predictive model based on the group contribution method, called PPR78, combined with the Cubic – Plus – Association (CPA) equation of state has been developed in order to predict phase equilibria of mixtures containing associating compounds, such as water and alcohols.

To complete database for multicomponent systems with acid gases, VLE and hydrate dissociation point measurements have been conducted.

The developed model, called GC-PR-CPA, has been validated for binary systems and applied for different multicomponent mixtures. Its ability to predict hydrate stability zone and mixing enthalpies has also been tested. It has been found that the model is generally in good agreement with experimental data.

A mes parents A ma sœur Stéphanie et mon frère Lucas A Jean

ACKNOWLEDGMENTS

This work is the result of a joint PhD between the Centre of Gas Hydrates in Heriot Watt University and the Centre Thermodynamic of Processes in Mines ParisTech.

Je souhaiterais dans un premier temps remercier mes deux directeurs de these, Antonin Chapoy et Christophe Coquelet pour leur accueil au sein de leur laboratoire respectif, pour nos nombreux échanges et pour leur soutien durant ces trois années de thèse.

I would like to thank Pr. Georgios Kontogeorgis, Pr. Jean-Noel Jaubert and Dr. Florian Doster for accepting to review my thesis and for their advices.

I would also like to thank Pr. Jean-Michel Herri for accepting to be the chairman of the thesis committee and M. Pierre Duchet-Suchaux and M. Gerhard Lauermann for taking part to the jury but also for our discussions during the meetings we had.

I spent unforgatable eighteen months in Scotland thanks to a great team in IPE. I am particularly thankful to Pr. Bahman Tohidi for welcoming me in the Centre of Gas Hydrates, to Rod Burgass and Jebraeel Gholinezhad who helped me a lot in the lab. Thanks to my colleagues and friends, I enjoyed my stay in Edinburgh. It would not have been the same without you, my "sister" Diana, Ramin, Chuks, Foroogh, Luis, Mohamed, Mahdi, Morteza, Babak, Mojtaba and Reza. I was also lucky to find a second family in the Ukrainian club: thank to the AUGB and the Ukrainian church for welcoming me so warmly.

Bien que moins dépaysant, mon séjour à Fontainebleau n'en a pas été moins agréable et ce grâce au formidable accueil qui m'a été reservée (toute ironie mise à part). J'exprime par ces quelques lignes toute ma sympathie pour les membres du CTP: Jocelyne et Marie-Claude pour m'avoir aidée à me dépêtrer des tracas administratifs, Alain, Pascal, Snaide, Elodie, Eric, David et Hervé pour avoir tour à tour ou ensemble persevéré à faire tourner des manips qui fuient, mes collègues thésards ou anciens thésards, Marco, Fan et Jamal, pour leur soutien (oui « la thèse nuit gravement à la santé » mais « on bosse dur »), Céline, Paolo, Eric et Mauro pour nos discussions pas toujours scientifiques et enfin, mais pas des moindres, Elise pour son aide, ses conseils et pour nos virées shopping.

Je remercie très chaleureusement mes parents qui m'ont toujours soutenue et encouragée dans les études, ma sœur Stéphanie et mon frère Lucas mais aussi toute la famille Hajiw, Krupiak et Zubko.

Je remercie tous mes amis et plus particulièrement Emmanuelle ainsi que la communauté ukrainienne d'Algrange qui m'a vue grandir et qui suit mon parcours depuis tant d'années.

Enfin j'adresse mes plus vifs remerciements à Jean pour son indéfectible soutien durant ma thèse et surtout lors de la rédaction de ce manuscrit. Merci aussi à sa famille.

TABLE OF CONTENTS

ABSTRAC	Г	
DEDICATI	ON	
ACKNOW	LEDGMENTS	
TABLE OF	CONTENTS	
LIST OF T	ABLES	
LIST OF F	IGURES	
INTRODU	CTION	1
	1 – NATURAL GAS AND CARBON DIOXIDE	TRANSPORT:
PROPERT	IES, FEATURES AND PROBLEMS	5
1.1.	INTRODUCTION	6
1.2.	NATURAL GAS TRANSPORT	10
1.2.1.	What is Natural Gas?	10
1.2.1.	6	11
1.2.1.		12
1.2.1.	r i i i i i i i i i i i i i i i i i i i	13
1.2.2.	Natural Gas Transportation	14
1.2.2.	8	14
1.2.2.		15
1.3.	CARBON DIOXIDE TRANSPORT	17
1.3.1.	Sources of Carbon Dioxide	17
1.3.2.	Carbon Dioxide Capture	18
1.3.2.	L.	19
1.3.2.		20
1.3.2.	1	20
1.3.3.	Carbon dioxide Transportation	21
1.4.	PROBLEMS ENCOUNTERED	23
1.4.1.	Produced Water	23
1.4.2.	Corrosion	24
1.4.3.	Gas Hydrates	25
1.4.3.	5	25
1.4.3.	5	29
1.4.3.	5	31
-	2 – EXPERIMENTAL STUDY	35
2.1.	INTRODUCTION	36
2.2.	REVIEW OF AVAILABLE EXPERIMENTAL DATA	38
2.2.1.	Binary Systems Containing Water	38
2.2.2.	Binary Systems Containing Methanol	38
2.2.3.	Binary Systems Containing Ethanol	39
2.2.4.	Binary Systems Containing Alcohols	39
2.3.	EXPERIMENTAL EQUIPMENTS	39
2.3.1.	Bubble Point	39
2.3.1.		39
2.3.1.		40
2.3.2.	Vapour-Liquid Equilibrium Data	41
2.3.2.		41
2.3.2.	2. Materials	42

	2.3.3.	Hydrate Dissociation Point	43
	2.3.3.1.	Apparatus	44
	2.3.3.2.	Materials	45
2.4.	EXP	PERIMENTAL PROCEDURES	48
	2.4.1.	Calibration	48
	2.4.1.1.	Pressure Transducer Calibration	48
	2.4.1.2.	Platinium Probe Temperature Calibration	49
	2.4.2.	Constant Mass Expansion	49
	2.4.3.	Static-Analytic Method	50
	2.4.4.	Isochoric Pressure Search Method	51
2.5.		PERIMENTAL RESULTS	52
	2.5.1.	Bubble Point Measurements	52
	2.5.2.	Vapour-Liquid Equilibrium Measurements	53
	2.5.3.	Hydrate Dissociation Point Measurements	53
	2.5.3.1.	CO ₂ -Rich Mixtures	53
	2.5.3.2.	Acid Gases mixture	54
	2.5.3.3.	Natural Gas with Acid Gases Mixtures	55
2.6.		NCLUSION	61
		THERMODYNAMIC MODELLING: FROM PHAS	-
-	UATIONS O		63
3.1.		RODUCTION	64
3.2.	-	UILIBRIA CALCULATIONS	65
		tion of Thermodynamic Equilibrium	65
	-	ır – Liquid Equilibrium	66
		e Gamma – Phi Approach	66 67
		e Phi – Phi Approach	67 68
		Equations of State rr – Liquid – Liquid Equilibrium	08 72
	3.2.4. Vapot 3.2.5. Hydra		72
33	•	TTION TO THE CPA EQUATION OF STATE	73 76
5.5.	3.3.1. Hydro	-	70
	•	on of Non-bonded Associating Molecules X ^A	78
		PA – PR Model Applied for Mixtures	81
3.4.		CTION TO THE PPR78 MODEL	82
	NCLUSION		86
		THE GC-PR-CPA MODEL	91
	INTRODUC		92
	Pure Compo		92
	_	action Parameters	94
	-	on of the Group H_2O	94
	4.3.3.	Addition of Alcohols	100
4.4.	CON	NCLUSION	104
CHA	APTER 5 – V	VALIDATION OF THE GC-PR-CPA MODEL	105
5.1	INT	RODUCTION	106
5.2.	BIN	ARY SYSTEMS WITH WATER	106
	5.2.1.	Correlation for Hydrocarbons – Water Systems	106
	5.2.2.	Normal Alkanes	107
	5.2.3.	Branched Alkanes	112
	5.2.4.	Alkenes	113

	5.2.5.	Naphthenic Hydrocarbons	114
	5.2.6.	Aromatic Hydrocarbons	116
	5.2.7.	Gases	119
	5.2.8.	Alcohols	123
5.3.		BINARY SYSTEMS WITH METHANOL	125
	5.3.1.	Normal Alkanes	125
	5.3.2.	Branched Alkanes	126
	5.3.3.	Naphthenic Hydrocarbons	127
	5.3.4.	Aromatic Hydrocarbons	128
	5.3.5.	Gases	129
	5.3.6.	Alcohols	131
5.4.		BINARY SYSTEMS WITH ETHANOL	132
	5.4.1.	Normal Alkanes	132
	5.4.2.	Branched Alkanes	133
	5.4.3.	Naphthenic Hydrocarbons	133
	5.4.4.	Aromatic Hydrocarbons	134
	5.4.5.	Gases	136
5.5.		BINARY SYSTEMS WITH ALCOHOLS	136
	5.5.1.	Normal Alkanes	136
	5.5.2.	Alcohols	137
5.6.		VAPOUR-LIQUID EQUILIBRIUM OF MULTICOMPONENT	SYSTEMS
		138	
	5.6.1.	Ternary Systems	138
	5.6.2.	Multicomponent System	139
5.7.		HYDRATE STABILITY ZONE	143
	5.7.1.	Binary System	143
	5.7.2.	Multicomponent System	144
5.8.		ENTHALPIES OF MIXING	146
	5.8.1.	Definition	146
	5.8.2.	Predictions of Enthalpies of Mixing	146
5.9.		CONCLUSION	151
	FEREN		152
		ION AND PERSPECTIVES	155
	FEREN		158
		X A.1. BINARY SYSTEMS CONTAINING WATER	162
		X A.2. BINARY SYSTEMS CONTAINING METHANOL	174
		X A.3. BINARY SYSTEMS CONTAINING ETHANOL	186
		X A.4. BINARY SYSTEMS CONTAINING N-PROPANOL X A.5. BINARY SYSTEMS CONTAINING N-BUTANOL	198 204
		A.5. BINARY SYSTEMS CONTAINING N-BUTANOL A.6. BINARY SYSTEMS CONTAINING N-PENTANOL	204 214
		A.0. BINARY SYSTEMS CONTAINING N-PENTANOL A.7. BINARY SYSTEMS CONTAINING N-HEXANOL	214 220
		A.7. BINARY SYSTEMS CONTAINING N-HEXANOL A.8. BINARY SYSTEMS CONTAINING N-HEPTANOL	220 224
		A.8. BINARY SYSTEMS CONTAINING N-HEI TANOL X A.9. BINARY SYSTEMS CONTAINING N-OCTANOL	224
		X A.9. BINARY SYSTEMS CONTAINING N-OCTANOL	220
		X A.11. BINARY SYSTEMS CONTAINING N-ROMANOL	230
		A.11. BINARY SYSTEMS CONTAINING N-DECANOL	232 234
		X A.12. BINARY SYSTEMS CONTAINING 2-BUTANOL	234 242
		X A.13. BINARY SYSTEMS CONTAINING 2-PENTANOL	242
		X A.15. BINARY SYSTEMS CONTAINING 2-HEXANOL	240 250

APPENDIX A.16. BINARY SYSTEMS CONTAINING 2-HEPTANOL 252 APPENDIX A.17. BINARY SYSTEMS CONTAINING 2-OCTANOL 254 **APPENDIX A.18. BINARY SYSTEMS CONTAINING 3-PENTANOL** 256 APPENDIX B. CALCULATION OF UNCERTAINTIES ON TEMPERATURE AND PRESSURE 258 APPENDIX C. EXPERIMENTAL COMPOSITION OF THE LIQUID AND THE **VAPOUR PHASES FOR MIX 2** 262 APPENDIX D. EXPERIMENTAL HYDRATE DISSOCIATION CONDITIONS OF MIX 3 AND 4 264 APPENDIX E. CALCULATION OF UNCERTAINTIES ON HYDRATE **DISSOCIATION POINT MEASUREMENTS** 265 CALCULATION OF UNCERTAINTIES ON AQUEOUS MOLE APPENDIX F. FRACTION 269 **APPENDIX G. LIST OF PUBLICATIONS** 271

LIST OF TABLES

Table 1.1: Example of natural gas composition	10
Table 1.2: Example of properties of flue gases from thermal power plants	19
Table 1.3: Composition of the mild carbon steel X65	25
Table 1.4: Geometry of cages in the three hydrates structures	28
Table 2.1: VLE status of the bibliographic study	37
Table 2.2: Composition of each component (mole %) of mixture MIX 1	41
Table 2.3: Materials used for VLE measurements	42
Table 2.4: Composition of each component (mole %) of mixture MIX 2	43
Table 2.5: Composition of each component (mole %) of mixture MIX 3	
Table 2.6: Composition of each component (mole %) of mixture MIX 4	46
Table 2.7: Composition of each component (mole %) of mixture MIX 5	47
Table 2.8: Composition of each component (mole %) of mixture MIX 6	47
Table 2.9: Composition of each component (mole %) of mixture MIX 7	48
Table 2.10: Pressure transducers calibration	
Table 2.11: Temperature probes calibration	49
Table 2.12: Experimental bubble points of the 95% CO2 + 5% Ar binary system	52
Table 2.13: Experimental bubble points of MIX 1	53
Table 2.14: Experimental hydrate dissociation conditions in the presence of distilled wa	ter of
the system 95% $CO_2 + 5\%$ Ar	
Table 2.15: Experimental hydrate dissociation conditions in the presence of distilled wa	ter of
MIX 1	
Table 2.16: Experimental hydrate dissociation conditions with gas mixtures MIX 5 i	
presence of distilled water and different aqueous solutions	
Table 2.17: Experimental hydrate dissociation conditions with gas mixtures MIX 6 i	
presence of different aqueous solutions	
Table 2.18: Experimental hydrate dissociation conditions with gas mixtures MIX 7 i	
presence of different aqueous solutions	
Table 2.19: Experimental hydrate dissociation conditions in the presence of distilled was	
$80\%_{mol} CH_4 + 20\%_{mol} H_2 S$ system	
Table 3.1: Classical cubic equations of state	
Table 3.2: Parameters used in the cubic equations of state.	
Table 3.3: Parameters of the attractive parameter	
Table 3.4: Parameters of the co-volume	
Table 3.5: Reference properties for structures I and II hydrates	
Table 3.6: Parameters used in the PR-CPA EoS.	
Table 3.7: Association schemes for associating components	
Table 3.8: Groups defined in the PPR78 EoS.	
Table 3.9: Group parameters in the PPR78 EoS. Green: parameters available. Rec	
parameters	
Table 4.1: PR-CPA parameters for water and alcohol Table 4.2: C	
Table 4.2 : Comparison between adjusted k_{ij} temperature by temperature, calculated k_{ij}	,
PPR78 and calculated k_{ij} with the GC-PR-CPA EoS for the binary system methane-water	
Table 4.3 : Comparison between adjusted k_{ij} temperature by temperature, calculated k_{ij} ppp.78 and calculated k, with the GC PP, CPA EoS for the binary system benzene water	,
PPR78 and calculated k_{ij} with the GC-PR-CPA EoS for the binary system benzene-water Table 4.4: Group interaction parameters with water	
Table 4.4: Group interaction parameters with water Table 4.5: Group interaction parameters for methanol	
Table 4.5: Group interaction parameters for methanol Table 4.6: Group interaction parameters for ethanol	
Table 4.0. Group interaction parameters for ethalion	102

Table 4.7: Group interaction parameters for alcohols 103
Table 5.1 : Deviations between the GC-PR-CPA model and experimental data for normal
alkanes – water binary systems
Table 5.2: n-Pentane and n-hexane solubility in water 110
Table 5.2: In relation and in nexture solutionity in water information Table 5.3: Deviations between the GC-PR-CPA model and experimental data for branched
alkanes – water binary systems
Table 5.4: Deviations between the GC-PR-CPA model and experimental data for alkenes –
water binary systems
Table 5.5: Deviations between the GC-PR-CPA model and experimental data for naphthenic
hydrocarbons – water binary systems
Table 5.6: Cyclohexane and methylcyclohexane solubility in water
Table 5.7: Deviations between the GC-PR-CPA model and experimental data for aromatic
hydrocarbons – water binary systems
Table 5.8: Benzene, toluene and ethylbenzene solubility in water 117 Table 5.0: Deviations between the CC PB CDA model and experimental data for acid access
Table 5.9: Deviations between the GC-PR-CPA model and experimental data for acid gases –
water and inert gases – water binary systems
Table 5.10: Deviations between the GC-PR-CPA model and experimental data for alcohol –
123
Table 5.11: Deviations between the GC-PR-CPA model and experimental data for methane –
methanol binary system
Table 5.12: Deviations between the GC-PR-CPA model and experimental data for normal
alkanes – methanol binary system
Table 5.13: Deviations between the GC-PR-CPA model and experimental data for branched
alkanes – methanol binary systems
Table 5.14: Deviations between the GC-PR-CPA model and experimental data for naphthenic
hydrocarbons – methanol binary systems
Table 5.15: Deviations between the GC-PR-CPA model and experimental data for aromatic
hydrocarbons – methanol binary systems
Table 5.16: Deviations between the GC-PR-CPA model and experimental data for acid gases –
methanol and inert gases – methanol binary systems
Table 5.17: Deviations between the GC-PR-CPA model and experimental data for alcohols –
methanol binary systems
Table 5.18: Deviations between the GC-PR-CPA model and experimental data for methane –
ethanol and ethane – ethanol binary systems
Table 5.19: Deviations between the GC-PR-CPA model and experimental data for normal
alkanes – ethanol binary systems
Table 5.20: Deviations between the GC-PR-CPA model and experimental data for branched
alkanes – ethanol binary systems
Table 5.21: Deviations between the GC-PR-CPA model and experimental data for naphthenic
hydrocarbons – ethanol binary systems
Table 5.22: Deviations between the GC-PR-CPA model and experimental data for aromatic
hydrocarbons – ethanol binary systems
Table 5.23: Deviations between the GC-PR-CPA model and experimental data for carbon
dioxide – ethanol and inert gases – ethanol binary systems
Table 5.24: Deviations between the GC-PR-CPA model and experimental data for alkanes -
alcohols binary systems
Table 5.25: Deviations between the GC-PR-CPA model and experimental data for alcohol -
alcohol binary systems
Table 5.26: Feed composition of each component (mole %) of MIX 8

LIST OF FIGURES

Figure 1.1: World oil production and consumption between 1987 and 2012	6
Figure 1.2: World Natural Gas production and consumption between 1987 and 2012	6
Figure 1.3: World energy consumption by fuel type between 1990 and 2010 and projection	ons for
the next 30 years	
Figure 1.4: World Natural Gas reserves at the end of 2011	8
Figure 1.5: World sour and acid gas reserves	8
Figure 1.6: Global CO ₂ emissions from fossil energies from 1960 to 2012	9
Figure 1.7: Example of natural gas phase diagram	13
Figure 1.8: Natural gas pipeline network	14
Figure 1.9: Natural gas phase envelope and compression conditions	16
Figure 1.10: Transport chain	16
Figure 1.11: Global carbon dioxide emissions by sector between 1990 and 2010	17
Figure 1.12: Schematic of processes for carbon dioxide capture	
Figure 1.13: Temperature and pressure conditions of the CCS systems	22
Figure 1.14 : Phase diagram for different $CO_2 - N_2$ mixtures	
Figure 1.15: Hydrogen bonding between five molecules of water.	
Figure 1.16: Hydrates structures	
Figure 1.17: Gas hydrates removed from a pipeline	29
Figure 1.18: Known and expected methane hydrates locations in the World	
Figure 2.1: n-Pentane solubility in water at atmospheric pressure	
Figure 2.2: Schematic of apparatus used for bubble point measurements.	
Figure 2.3: Flow diagram of the equipment used for VLE measurements	
Figure 2.4: Schematic of apparatus used for hydrate dissociation point measurements	
Figure 2.5: Schematic flow diagram of the apparatus	
Figure 2.6 : Pressure – mass diagram to determine the bubble point at constant temperature	
Figure 2.7 : Pressure – temperature diagram for estimating hydrate dissociation point	
Figure 3.1 : Variation of the alpha function	
Figure 3.2 : Boltzmann probability factor versus r	
Figure 3.3: Shape of Lennard-Jones potential	
Figure 3.4 : Schematic of the notation used in Kihara potential.	
Figure 3.5 : Illustration of site-to-site distance and orientation and square-well potential	
Figure 3.6 : Water solvation of carbon dioxide	
Figure 3.7: Temperature dependence of the kij parameter	
Figure 4.1 : CH_4 solubility in water at 310.93 K, 423.15 K and 473.15 K	
Figure 4.2 : Water content in the vapour phase of the methane and water binary syst	
423.15K	
Figure 4.3 : Shape of the methane – water k_{ii} versus methane reduced temperature	
Figure 4.4 : Shape of the benzene – water k_{ij} versus benzene reduced temperature	
Figure 5.1 : Ethane solubility in water at 313.15 K, 373.15 K and 393.15 K	
Figure 5.2: n-pentane and n-hexane solubilities in water at atmospheric pressure	
Figure 5.3 : Water content in ethane at 283.11 K, 293.11 K and 303.15 K	
Figure 5.4 : Water solubility in n-hexane at atmospheric pressure	
Figure 5.5 : Ethylene solubility in water at 310.93 K, 327.59 K and 344.26 K	
Figure 5.6 : Cyclohexane and Methylcyclohexane solubilities in water at atmospheric pr	
Figure 5.7: Benzene solubility in water at atmospheric pressure	
	-

List of Figures

Figure 5.9: Carbon dioxide solubility in water at 288.26 K, 298.28 K, 308.2 K and 318.23 K121 Figure 5.10: Hydrogen sulphide solubility in water at 393.15 K, 423.15 K and 453.15 K 121 Figure 5.11: Water content in carbon dioxide at 373.15 K, 393.15 K, 413.15 K and 433.15 K Figure 5.12: Water content in carbon dioxide at 366.48 K,394.26 K and 422.04 K..... 122 Figure 5.13: Phase equilibria of the binary system water – ethanol at 313.15 K and 323.15 K Figure 5.14: Freezing points of the binary system water – methanol at 313.15 K..... 124 Figure 5.15: Phase equilibria of the binary system i-butane – methanol at 313.06 K and 323.15 Figure 5.16: Phase equilibria of the binary system cyclohexane – methanol at 293.15 K, 303.15 Figure 5.17: Phase equilibria of the binary systems toluene – methanol and p-xylene – methanol Figure 5.19: Phase equilibria of the binary systems cyclohexane – ethanol at 298.15 K 134 Figure 5.20: Phase equilibria of the binary systems o-xylene – ethanol at 308.15 K 135 Figure 5.21: Compositions of methane and ethane in organic phase of MIX 10 at 298.1 K ... 141 Figure 5.22: Compositions of n-heptane, n-decane and toluene in organic phase of MIX 10 at Figure 5.23: Compositions of methane in vapour phase of MIX 10 at 298.1 K 142 Figure 5.24: Compositions of n-heptane, toluene and water in vapour phase of MIX 10 at 298.1 Figure 5.25: Hydrate dissociation points of 80% methane + 20% hydrogen sulphide system 144 Figure 5.27: Hydrate dissociation points of MIX 5 with deionised water, 25% with ethanol and Figure 5.28: Hydrate dissociation points of MIX 5 with deionised water, 25% wt methanol and Figure 5.29: Enthalpies of mixing at atmospheric pressure of the binary system water -propane Figure 5.30: Enthalpies of mixing at 16.4 MPa of the binary system water – benzene at 581 K Figure 5.31: Enthalpies of mixing at atmospheric pressure of the binary system water –nitrogen Figure 5.32: Excess enthalpies at atmospheric pressure of the water – ethanol binary system at Figure 5.33: Total apparent molar thermodynamic quantity of the water – ethanol binary system

INTRODUCTION

La demande en énergies fossiles ne cesse de s'accroitre avec l'augmentation de la population mondiale et l'émergence économique de nouveaux pays. Les industries pétrolières et gazières sont confrontées à de nouveaux défis : forage en mer profonde, sources non-conventionnelles et gaz acides (dioxyde de carbone et le sulfure d'hydrogène présents en quantités variables dans le gaz naturel). En plus de ces défis technologiques, les énergies fossiles sont aussi émettrices de dioxyde de carbone, gaz à effet de serre qui a un impact non négligeable sur le climat. Une des solutions serait de le capturer et le transporter vers des zones de stockage. Qu'il s'agisse du transport du gaz naturel ou du dioxyde de carbone, de l'eau peut être présente introduisant un risque supplémentaire : la formation d'hydrates de gaz. C'est sur cette problématique que Un travail de modélisation a été effectué pour prédire les s'appuie cette thèse. diagrammes de phases des hydrocarbures, des gaz acides (CO_2 , H_2S) et inertes (N_2 , H_2) en présence d'eau et d'alcools. Des études expérimentales ont été menées sur des systèmes multi-constituants pour évaluer la capacité du modèle à prédire les équilibres entre phases pour des mélanges complexes et le valider.

With the growing population and the economic emergence of new countries, the demand in fossil energies is continuously increasing. To meet the demand, oil and gas industries are looking to new types of reservoirs, and therefore face new challenges: deepwater drilling, unconventional oil and gases, acid gases (gases with an important concentration of carbon dioxide and hydrogen sulphide). In addition to these challenges, combustion of fossil fuels is the principal anthropological source of carbon dioxide emissions to the atmosphere. It is considered as the major cause of global warming. A solution proposed is to capture, transport and store carbon dioxide produced in suitable geological reservoirs.

Whether natural gas or carbon dioxide, they are transported with impurities. One of them is water, which may lead to hydrate formation in pipelines. This introduces a serious flow assurance issue, since hydrates may block pipelines.

Chapter 1 presents natural gas and carbon dioxide transportation. The thesis is principally focused on hydrate formation during transportation. Since the systems of interest contain acid gases, it leads to different problems, which may be encountered during transportation. In the presence of water, they intensify the risk of pipeline corrosion and blockage (hydrates formation). To avoid hydrates formation, inhibitors such as methanol, ethanol or glycols are used. Therefore accurate knowledge of mixtures phase equilibria are important for safe operation of pipelines and production/processing/separation facilities.

As part of three industrial projects experimental measurements have been conducted and presented in Chapter 2:

- Hydrate dissociation points and vapour-liquid equilibrium points have been measured for different mixtures to determine the impact of aromatic impurities on acid gas systems, in the case of acid gas injection.
- Hydrate dissociation points of rich CO₂ systems have been also measured in the context of carbon dioxide transport in Carbon Capture and Storage (CCS)
- Hydrate dissociation points of different hydrocarbon mixtures in the presence of hydrate inhibitors have been determined in the context of flow assurance

Data generated are used to evaluate and validate the capability of the model to predict phase equilibria of complex systems.

Phase equilibria are predicted with thermodynamic models. Cubic equations of state (EoS), such as the Soave-Redlich-Kwong (SRK EoS) [1] and the Peng-Robinson (PR EoS) [2] equations of state are widely used in the industry. But they are limited for mixtures containing associating compounds, i.e. forming hydrogen bonding, such as

water or alcohols, because they have been developed mainly for hydrocarbons. To improve their ability to predict phase behaviour, none zero binary interaction parameters are introduced. They are adjusted on experimental data for each binary system of interest. In the case of no data are available, there are two solutions: or experimental data are conducted to complete database, or predictive models are used. One of the predictive model available in the literature, the PPR78 model [3], is presented in Chapter 3, as well as the Cubic-Plus Associtaion EoS [4], suitable for systems containing associating compounds.

In this thesis, a predictive model (called GC-CPA-PR, for Group Contribution – CPA – PR), combining the CPA EoS and the PPR78 model, has been developed and is explained in Chapter 4. The aim is to take into account the hydrogen bonding with the CPA EoS and to have a robust model to predict phase equilibria (VLE, LLE and hydrate stability zone) of different mixtures. Parameters have been adjusted for binary systems with associating compounds (water and alcohols) on experimental data taken from the literature.

Chapter 5 presents the validation of the model. First, predictions are compared to experimental data (VLE and LLE) taken from the literature for binary systems of water and alcohols. Then, the ability of the model to predict phase equilibria of more complex systems is assessed. Finally, the model is tested on hydrate stability zone and enthalpy of mixing predictions. The mixtures are either from the literature or those generated in laboratory and presented in Chapter 2.

REFERENCES

[1] Soave, G., *Equilibrium Constants from a Modified Redlich-Kwong Equation of State*. Chemical Engineering Science, 1972. **27**(6): p. 1197-&.

[2] Peng, D. and D.B. Robinson, *New 2-Constant Equation of State*. Industrial & Engineering Chemistry Fundamentals, 1976. **15**(1): p. 59-64.

[3] Jaubert, J.N. and F. Mutelet, *VLE Predictions with the Peng-Robinson Equation of State and Temperature Dependent k(ij) Calculated through a Group Contribution Method.* Fluid Phase Equilibria, 2004. **224**(2): p. 285-304.

[4] Kontogeorgis, G.M., et al., *An Equation of State for Associating Fluids*. Industrial & Engineering Chemistry Research, 1996. **35**(11): p. 4310-4318.

CHAPTER 1 – NATURAL GAS AND CARBON DIOXIDE TRANSPORT: PROPERTIES, FEATURES AND PROBLEMS

La consommation en énergies fossiles représente 80% [1.1] de la consommation mondiale en énergies, avec une augmentation de la demande en gaz naturel. Pour répondre à cette demande, les industries s'orientent vers de nouvelles ressources, comme les gaz de schistes ou les gaz naturels à forte teneur en gaz acides. Ces derniers représentent 40% des ressources connues actuellement. Ils contiennent en proportions variables mais conséquentes du dioxyde de carbone et du sulfure d'hydrogène. Or ces composés sont des impuretés qu'il faut séparer des hydrocarbures pour répondre aux exigences techniques nécessaires avant toute commercialisation et utilisation. Il faut donc connaitre les différentes propriétés du gaz naturel pour adapter les conditions de transport.

L'émission de gaz à effet de serre est à l'origine du réchauffement climatique. Les sources anthropiques en sont la principale cause, avec une part importante due à la combustion des énergies fossiles. Les émissions en dioxyde de carbone issues de l'industrie en sont une part non négligeable. Une des solutions étudiées est la capture du dioxyde de carbone et son stockage dans des sites géologiques. Quelque soit la technique de capture, le dioxyde de carbone est récupéré avec des impuretés, qui ont une influence non négligeable sur les propriétés du mélange.

Dans le cas de l'industrie gazière, l'eau est une des plus importantes impuretés à traiter. Elle est aussi présente en quantités variables avec le gaz naturel ou le dioxyde de carbone. En présence de gaz acides et d'un milieu aqueux, les pipelines peuvent se corroder. Le matériau étant détérioré, cela peut être une cause de fuite. La présence d'eau et de petites molécules (méthane, dioxyde de carbone, sulfure d'hydrogène...), dans certaines conditions de pression et de température, est une situation favorable à la formation d'hydrates. Ces structures cristallines peuvent bloquer les pipelines. Le sujet de cette thèse étant centré sur les hydrates de gaz, un rapide descriptif de la corrosion est donné dans la dernière partie avant de décrire plus en détails les caractéristiques des hydrates.

1.1. INTRODUCTION

The twentieth century has seen an important increase of the fossil energy demand with an annual growth rate for the natural gas of 3% for 30 years [1.2]. They represent today 80% of world energy consumption [1.1]. Figure 1.1 and Figure 1.2 show the world oil and gas production and consumption between 1987 and 2012. According to the US Energy Information Administration (EIA) the total world energy use is supposed to rise from 524 quadrillion British thermal units (Btu) in 2010 to 820 quadrillion Btu in 2040 [1.3].

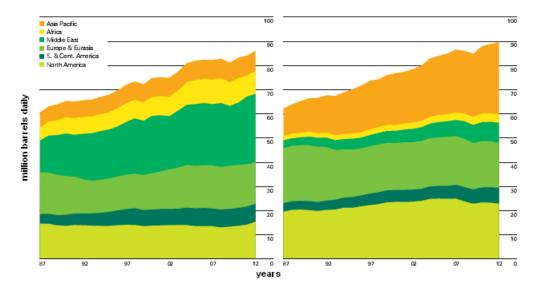


Figure 1.1: World oil production (left) and consumption (right) between1987 and 2012 **[1.4]**.

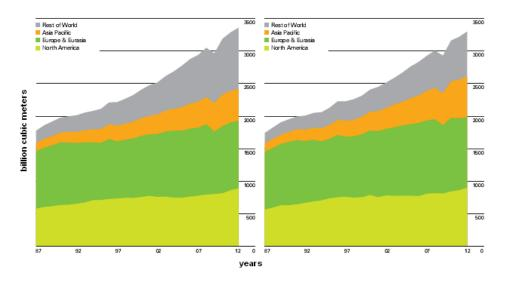


Figure 1.2: World Natural Gas production (left) and consumption (right) between1987 and 2012 **[1.4]**.

With the growing population, the demand is still increasing: the EIA foresees a 56% raise in the world energy consumption between 2010 and 2040 (Figure 1.3). This trend is strongest in countries outside the Organization for Economic Cooperation and Development (OECD) with a rise of 90%, while it is just 17% in OECD countries. Moreover, world industrial sector and transport consume half of the energies produced. Despite a decrease of liquid fuels use and an increase of renewable energies and nuclear plant use (plus 2.5 % per year), fossil fuels continue to supply the majority of the world energy demand. Indeed, liquid fuels are the most used in the transport sector and despite of the increasing prices, their used is supposed to rise by 38% from 2010 to 2040.

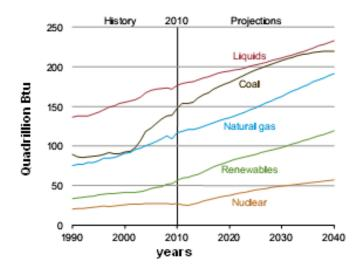


Figure 1.3: World energy consumption by fuel type between 1990 and 2010 and projections for the next 30 years [1.3].

According to the EIA, natural gas use increases by 1.7% per year. With 116 quadrillion Btu consumed in 2010, the increase is estimated at 64 % with a consumption of 190 quadrillion Btu in 2040. Among all fossil energies, natural gas presents a lot of benefits: low risk since it is not toxic, lower carbon dioxide emissions relative to other fossil fuels and quicker reaction to demand peaks. With the consumption pace, the actual proven reserves (Figure 1.4) are supposed to be enough for 60 years. Oil and gas companies are interested in new gas fields, like shale, coal bed, tight and sour gas.

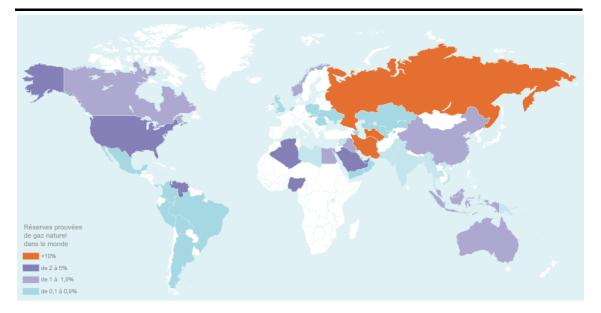


Figure 1.4: World Natural Gas reserves at the end of 2011 [1.5]. \blacksquare +10%, \blacksquare from 2 to 5%, \blacksquare from 1 to 1.9%, \blacksquare from 0.1 to 0.9%

40% of these reserves [1.6] are acid and sour gases (Figure 1.5), i.e. the percentage of carbon dioxide and hydrogen sulphide is significant. Middle Eastern and central Asian countries have the most important fields. Their production and transport can be a challenge, due to their corrosiveness in the presence of water, leading to pipelines damages and H_2S toxicity. Oil and gas companies are in search of environmentally friendly and gainful methods for dealing with acid and sour gases, as well as low energy consumption.

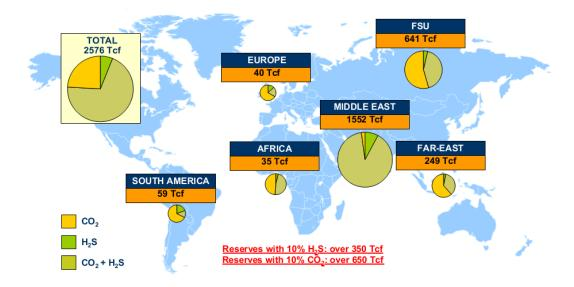


Figure 1.5: World sour and acid gas reserves [1.7].

Some fields are even ultra-sour, with over 20% of CO_2 or H_2S . In all cases, these compounds are considered as impurities as well as water usually present in the reservoirs and other elements (e.g. nitrogen, helium...). They are removed by chemical absorption in separation units. Acid gases are commonly removed with different types of amines. For example, the maximum concentration of hydrogen sulphide allowed in treated gas is about 4 ppm [1.8]. They are then compressed and injected into suitable underground formations.

As a result of world's dependence on fossil energies, the release of carbon into atmosphere is increasing and leads to climate changes. The combustion of fossil fuels generates about 30 gigatons of CO_2 per year, or 43% of total CO_2 emissions [1.9]. In 2012, Coal represents 43% of total fuel-based CO_2 emissions, oil 33% and natural gas 18% [1.10] (see Figure 1.6).

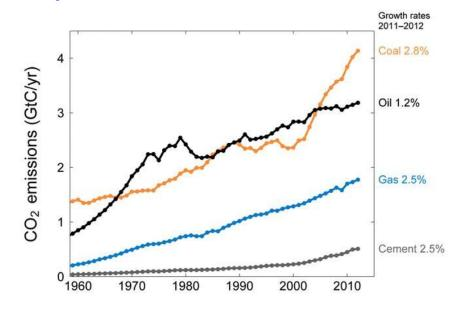


Figure 1.6: Global CO_2 emissions from fossil energies from 1960 to 2012 [1.10].

Estimations predict an increase of temperature between 1.0 to 2.1°C per 3600 gigatons of CO_2 emitted [1.11]. Even if a solution is found now to stop carbon dioxide emissions, the climate changes are irreversible and last up to 1000 years [1.12]. Fossil energies-based CO_2 emissions come from both stationary (e.g. power plant, refinery) and non-stationary systems (e.g. urban transport) [1.9]. Different ways to reduce CO_2 emissions in the atmosphere have been proposed. One of the most promising is the Carbon Capture and Storage (CCS). Amines are currently used as chemical solvent in fuel process plants to remove carbon dioxide. But all carbon dioxide capture technologies, existing or future, depend on different factors:

• What kind of system (stationary or non-stationary)?

- CO₂ concentration in the gas mixture
- Presence of impurities (water, SO_x, NO_x...)?
- Temperature and pressure conditions

Then carbon dioxide is transported through pipelines for Enhanced Oil Recovery (EOR), which looks to be the main target for many operators, or to storage sites. The ones actually considered are geologic formations (deep saline aquifers, depleted oil and gas fields...) [1.9].

Whether in natural gas production, carbon dioxide capture or acid gas injection, water may be present. During the different steps in production, transportation and processing, changes in temperature and pressure can lead to water condensation, ice and/or gas hydrates formation.

General information of both natural gas and carbon dioxide, as well as their transportation conditions are presented below. Origins of water, corrosion problem and hydrate formation in pipelines are also explained.

1.2. NATURAL GAS TRANSPORT

1.2.1. What is Natural Gas?

If a natural substance is in gaseous state at IUPAC standard conditions¹, it is a **permanent gas**. In subsurface rock reservoirs it is hydrocarbons from methane to butane, carbon dioxide, nitrogen, hydrogen sulphide, hydrogen, helium and argon **[1.8]**. But the natural gas recovered, contains permanent gases but also heavier hydrocarbons. Compositions depend on reservoir source, history and present conditions. An example of typical composition is given in Table 1.1.

Components	Composition [mole %]
Methane	84.07
Ethane	5.86
Propane	2.20
<i>i</i> -Butane	0.35

Table 1.1: Example of natural gas composition [1.13]

¹ Air at 273.15 K and 10^5 Pa

Components	Composition [mole %]
<i>n</i> -Butane	0.58
<i>i</i> -Pentane	0.27
<i>n</i> -Pentane	0.25
<i>n</i> -Hexane	0.28
<i>n</i> -Heptane and heavier	0.76
Carbon dioxide	1.30
Hydrogen sulphide	0.63
Nitrogen	3.45

Table 1.1 (to be continued): Example of natural gas composition [1.13]

The proportion of carbon dioxide, hydrogen sulphide and nitrogen depends on the reservoir. For example, there is 15 % of hydrogen sulphide in the reservoir in Lacq (France), but 87 % in Alberta (Canada).

1.2.1.1. Origin of Natural Gas

As seen above, natural gas is composed of hydrocarbon and non-hydrocarbon compounds. Hydrocarbons result from organic decomposition in two different modes [1.8].

• The first one is the bacterial gas. It is formed in recent sediments, formed from the accumulation of marine muds. Bacteria affect the decomposition of organic remains during the deposition of sediments. Methane is the only hydrocarbon formed, and derives from the reaction (R-1.1).

$$4\mathrm{H}_2 + \mathrm{CO}_2 \rightarrow \mathrm{CH}_4 + 2\mathrm{H}_2\mathrm{O}$$

(R-1.1)

Carbon dioxide is dissolved in water naturally present in reservoirs. Hydrogen results from the other bacteria. Suitable conditions are required for this reaction: the temperature must be lower than 338.15 K, which is encountered at a depth between 2000 and 25000 m, and in an environment without free oxygen.

• The second one is the thermal gas. In an environment without oxygen, the organic matter is slowly degraded, according to a set of kinetic equations of order 1 under the following form (Equation (1.1)).

$$\frac{dX_i}{dt} = -kX_i \tag{1.1}$$

with k the activation energy following the Arrhenius law^2 and X_i the concentration of the compound considered.

Residues of the decomposition are not soluble in organic solvents and form the kerogen. With the evolution of the sedimentary basins, sediments are buried deeper: the increase of temperature (between 50 to 110 °C) leads to a thermal degradation of the kerogen. In this case, it produces hydrocarbon and non-hydrocarbon compounds (CO₂, H₂O, H₂S, H₂, N₂).

1.2.1.2. Natural Gas Resources

Gas reservoirs are classified into two categories: "conventional" and "nonconventional" reservoirs. The conventional ones are mainly those operated today. The different types of non-conventional reservoirs are listed below [1.13]:

- *Gas in tight sand* is generally in formation having porosities of 0.001 to 1 millidarcy (md). At higher permeabilities, conventional fracturing is used;
- *Gas in tight shales*: the shale is fissile, finely laminated and varicoloured. Permeability is less than 1 md;
- *Coal-bed methane* is gas in minable coal beds with depths less than 914.4 meters. The production of this type of gas may be limited regarding to practical constraints;
- *Geopressured reservoirs* at abnormally pressured reservoirs;
- *Methane gas hydrates* are naturally present throughout the world, in seabeds and in some permafrost regions. It is considered as a future unconventional gas resource.

They are considerable, but they are underexploited for technical and economical reasons.

1.2.1.3. Natural Gas Properties

Phase diagrams are essential for the processing of natural gases and the design of transportation facilities. They show the state of the gas at different temperature and pressure conditions. For example, conditions of the formation of a liquid phase in process conditions can be seen on a phase diagram of the system considered. Therefore it is possible to distinguish different types of gases in the context of production:

- *Dry gas*: no liquid phase is formed in the conditions of the production;
- *Humid gas*: a liquid phase is formed during the production in surface conditions;
- Gas condensate: a liquid is formed during the production in the reservoir;
- Associated gas: the gas coexists with oil. Associated gas occurs both in the gaseous phase above the oil phase and dissolved in the oil phase.

An example of a phase diagram is given in Figure 1.7.

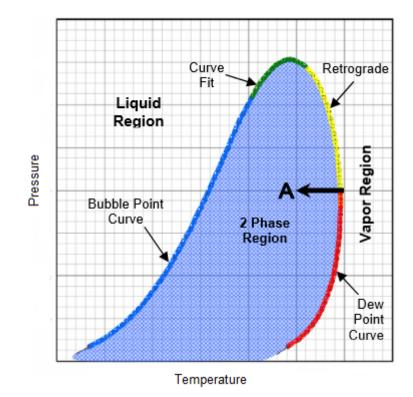


Figure 1.7: Example of natural gas phase diagram [1.14]

The zone of retrograde condensation is a zone where a liquid phase appears if the pressure is decreased at a certain temperature.

The form of the phase envelope depends on gas compositions. More there are heavier hydrocarbons, larger is the curve.

Solubility in water has to be considered. This information helps for separation of the different components, but also for the production of the reservoir. In general, natural

gases are slightly soluble in water. And water salinity decreases their solubility in water [1.8].

1.2.2. Natural Gas Transportation

Pipeline network transports natural gas from the wellhead to the customer (Figure 1.8).

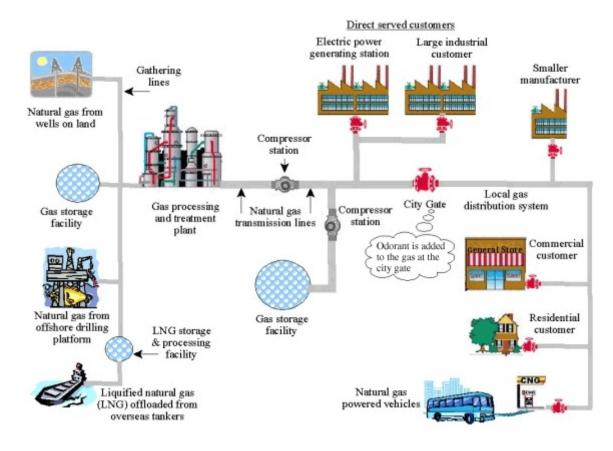


Figure 1.8: Natural gas pipeline network [1.15]

After drilling, natural gas is transported first to gas processing plants through flow lines and gathering lines (their specific features are explained in 1.2.2.1 and 1.2.2.2), then transmission systems to market areas and finally distribution lines to customers. There are mainly two transmission systems:

- Long-distance pipelines or mainline transmission systems;
- Gas carriers after methane liquefaction;

This work is focused on pipeline transport, which will be described below.

1.2.2.1. Flow Lines and Gathering Lines

Flow lines are connected to a single wellhead, while gathering lines collect gas from multiple flow lines. They transport raw gas to processing plants, where water and impurities are removed. Corrosive content is present in raw gas and may affect pipelines integrity. According to the U.S. Environmental Protection Agency (EPA), "Methane leakage from flow lines is a significant source of emissions in the gas industry" [1.16]. To prevent corrosion pipelines are protected with a special coating: a fusion bonded epoxy (resin).

Flow lines are narrow pipelines (with diameter as small as 0.5") and the operating pressure is about 1.7 MPa, while gathering pipelines are larger, with a diameter under 18", made of steel and carrying compressed gas at 4.9 MPa [1.17].

Since the gas has not been treated, heavier hydrocarbons (from propane) may condense during the transport and form a liquid phase. The transport becomes multiphase.

1.2.2.2. Transmission and Distribution Lines

Transmission and distribution lines transport treated gas to customers. Transmission lines are usually long-distance and large pipelines (from 10" to 42" in diameter) made of steel, while distribution lines are categorized as regional systems [1.17]. They are also covered of a protective coating, but corrosion and material failure may happen. Indeed, even if the gas is considered as dry gas, there is still a certain amount of water, which may condense at a certain point, and acid gases. Some filters, used as liquid separators may be installed with the compression stations to purify as much as possible the gas before its compression.

Gas is carried at pressure from 1.4 to 8.3 MPa, usually in single phase [1.17]. For safety reason, the gas is compressed (Figure 1.9) and then transported and delivered under dense phase.

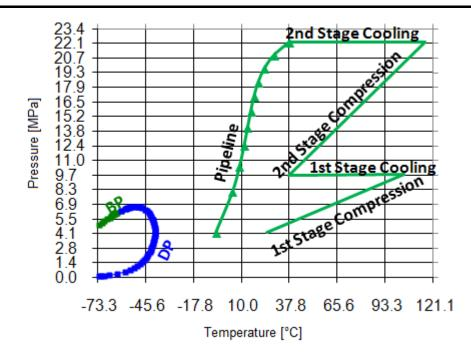


Figure 1.9: Natural gas phase envelope and compression conditions [1.18]

To ensure that the flow remains pressurized, compression stations are placed at 64 to 1600 km along the pipeline [1.19] (Figure 1.10).

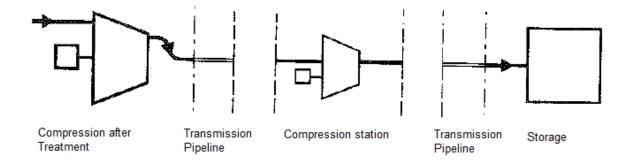


Figure 1.10: Transport chain [1.8].

It is compressed by a turbine, operating thanks to the combustion of a proportion of the gas carried, or by an electric motor, requiring a reliable source of electricity around [1.15].

Compared to methane liquefaction and transport by gas carrier, pipeline transport is the simplest and cheapest solution [1.8].

1.3. CARBON DIOXIDE TRANSPORT

1.3.1. Sources of Carbon Dioxide

Emissions of greenhouse gases (methane, carbone dioxide, ozone, nitrous oxide...) are associated to a global world warming. It is expected to increase to 6.4 K by the end of the 21st century **[1.20]**. Several and serious consequences may be related to global warming: rising of sea level, more frequent natural disasters (hurricane, flood etc), rainfall disruption, changes in agriculture yields, disappearance of certain species and increase of disease-carrying insects.

Carbon dioxide is the largest contributor. It is mainly released by the combustion of fossil fuels and the burning of forests (Figure 1.11).

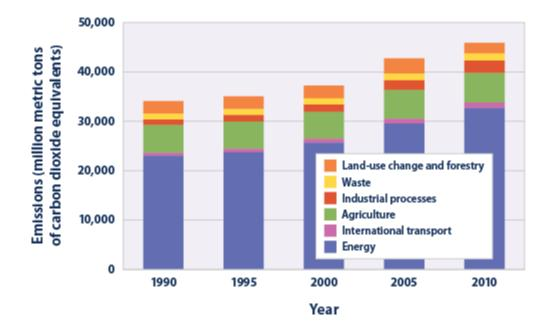


Figure 1.11: Global carbon dioxide emissions by sector between 1990 and 2010 [1.21].

Carbon dioxide emissions from combustion of fossil fuels are estimated at 30 gigatons per year. Petroleum represents the majority of CO_2 emissions (approximately 43 %) among all fossil fuels. They may come from both stationary (e.g. power plants) and non-stationary (e.g. conveyance) [1.9]. For example, natural gas combustion is used in power plants to produce electricity and carbon dioxide and water produced are currently vented to the atmosphere.

1.3.2. Carbon Dioxide Capture

A promising solution to reduce carbon dioxide emissions to the atmosphere is Carbon dioxide Capture and Storage (CCS). It is captured from power plants, transported and stored in suitable geological storage for a long-term. Three capture ways are possible (Figure 1.12):

- Post-combustion capture
- Oxy-combustion capture
- Pre-combustion capture

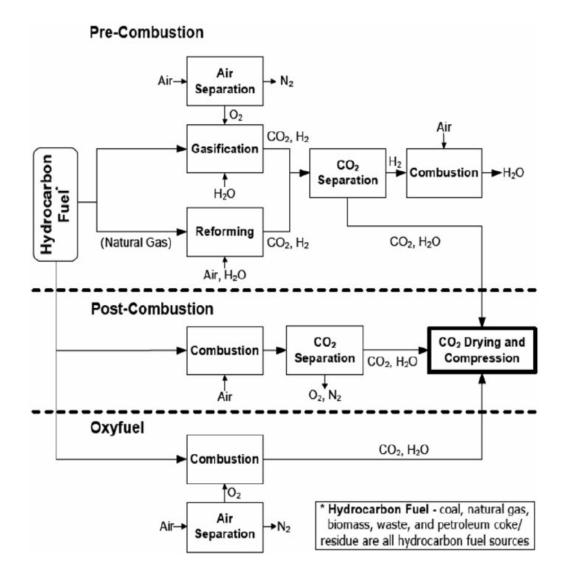


Figure 1.12: Schematic of processes for carbon dioxide capture **[1.9**].

In the case of CCS, carbon dioxide captured is not pure. Impurities concentration varies depending on capture technology used. These impurities, H₂O, N₂, O₂, Ar, CH₄, SO₂

and H_2S , and SO_x and NO_x in the case of post-combustion capture, have to be considered in thermodynamic studies.

1.3.2.1. Post-Combustion Capture

Fossil fuels are combusted in the presence of air. Flue gases are produced and a solution would be to compress and inject them into geological storage or reuse in Enhanced Oil Recovery (EOR). But more energy would be needed for the compression and there would be more constraints to be considered on geological storage. Therefore, carbon dioxide is extracted from the flue gases produced. But its concentration is relatively low (its partial pressure is generally between 0.1 and 0.2 bar) considering the huge quantities of nitrogen (air) used for the combustion. It is a downstream process: carbon dioxide is removed by a chemical absorption process using alkanolamines at near atmospheric pressure. About 90% of CO_2 is recovered [1.22] and will be transported to storage reservoirs. The rest of the flue gas, a majority of nitrogen with carbon dioxide, water and oxygen is released to the atmosphere. An example of flue gas features is given in Table 1.2.

	Units	Natural Gas	Coal	
Capacity	MWe	600	600	
Flue gas flow rate	Nm ³ /h	3 300 000	1 700 000	
Density	kg/Nm ³	1.3	1.3	
Temperature	°C	95-105	85-120	
Pressure	MPa	0.1	0.1	
Composition				
CO ₂	%vol	3.5	13.5 7-11	
H ₂ O	%vol	7		
N_2	%vol	75-80	70-75	
O ₂	%vol	13.5	4	
\mathbf{H}_2	%vol	-	-	
СО	%vol	-	10-25	
Ar	%vol	0.02	0.9	

Table 1.2: Example of properties of flue gases from thermal power plants [1.22]

	Units	Natural Gas	Coal
Composition			
NO _x	mg/Nm ³	25-50	200
SO _x	mg/Nm ³	0-35	150-200
HCl	ppm	-	4
NH ₃	ppm	-	<1
Ashes	mg/Nm ³	<5	30
Heavy metals (Hg, Mn, Ni,	µg/Nm ³	-	<5 (each)
Pb)			

Table 1.2 (to be continued): Example of properties of flue gases from thermal power plants [1.22]

1.3.2.2. Oxy-Combustion Capture

Oxy-combustion is combustion in the presence of pure oxygen. It increases the concentration of carbon dioxide in flue gases. These gases are mostly carbon dioxide and water. Therefore, capture process is reduced to water condensation. But the major obstacle is the necessity to have a continuous oxygen flow, with purity greater than 95% to limit nitrogen content, which presents a high cost. The temperature of combustion has also to be taken into account: it is increased from 1 900 °C with air (21% of oxygen) to 2 800 °C with 95% of oxygen. It can be an advantage, with the possibility to intensify heat transfers. But a solution to reduce the temperature would be to re-inject the carbon dioxide recovered. Other advantages are:

- Decrease of emissions and of flue gases flow rate (decrease of costs of flue gases treatment, smaller equipments, etc)
- Better efficiency (decrease of fuel consumption)

Although this technique is already applied in some industries (glass, cement, metals...), it is still at the state of research for an oxy-combustion in boilers.

1.3.2.3. Pre-Combustion Capture

The aim of pre-combustion is to form carbon dioxide before the combustion step. The fuel is converted to a syngas (a mixture of carbon monoxide and hydrogen). The steam reaction is the suitable process for natural gas (R-1.2):

$$CH_4 + H_2 0 \rightarrow CO + 3H_2 \tag{R-1.2}$$

It is an endothermic reaction that is why hydrogen production is done in furnaces. Before the oven, the temperature is between 540 and 580 °C. To move out the vapour from the catalyst, the temperature in the oven is between 850 and 900 °C. Pressure is between 2 and 3 MPa [1.22].

The syngas is treated through a *shift conversion* to increase hydrogen production (R-1.3).

$$CO + H_2O \rightarrow CO_2 + H_2 \tag{R-1.3}$$

This reaction is done in two furnaces:

- The principal reactor is a High Temperature Shift: it operates between 400 and 415 °C
- A smaller reactor, a Low Temperature Shift, increases the conversion of carbon monoxide. It operates from 220 to 240 °C.

Carbon dioxide is formed during this reaction and can be captured while hydrogen is burned to produce energy. Since CO_2 partial pressure is greater than the one for postcombustion, it is possible to extract carbon dioxide by physical solvent, like methanol. There are still research efforts to simplify the entire process scheme and to reduce costs [1.22].

1.3.3. Carbon dioxide Transportation

Carbon dioxide can be either used for Enhanced Oil Recovery (EOR) or stored in underground geological reservoirs or used in chemical processes. Regardless of its destination, it is compressed for transport. Typical pipeline conditions are between 10 and 15 MPa, at pressures above its critical point (7.4 MPa), to avoid multiphase flow, increase the density and reduce the volume to be transported. Temperature is equivalent to the surrounding temperature: it varies seasonally and depends on regions, from below zero to 279.15-281.15 K, with peaks at 293.15 K in tropical regions.

There are three compression devices used to enable transport in single phase [1.9]:

- Compressors, which move gas at differential pressures (from 0.2 to 450 MPa);
- Blowers, which move large volumes of gas up to 0.3 MPa;
- Fans, which move gas up to 0.015 MPa.

Ship conditions are 0.7 MPa and 223.15 K [1.9] (Figure 1.13).

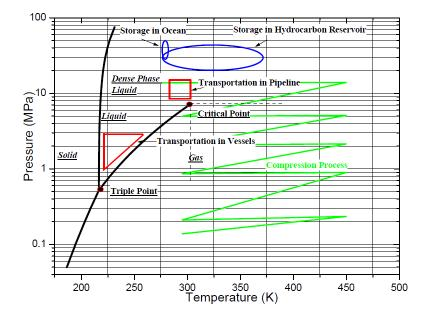


Figure 1.13: Temperature and pressure conditions of the CCS systems [1.20]

Design of pipeline diameter depends on different parameters: pressure drop, elevation change, carbon dioxide mass flow rate, compressibility and viscosity. But these properties are highly influenced by impurities. Indeed, a two-phase region appears as the purity of carbon dioxide decreases (Figure 1.14).

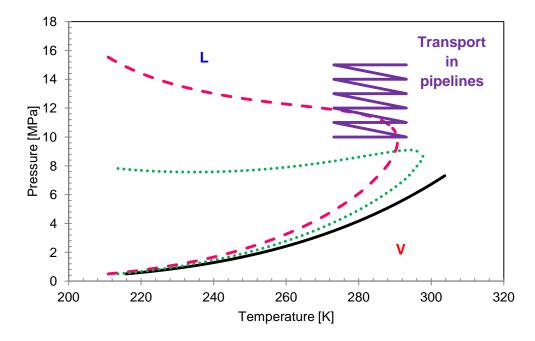


Figure 1.14: Phase diagram for different $CO_2 - N_2$ mixtures (_____) 99.99%_{mol} $CO_2+0.01\%_{mol}N_2$. (______) 90%_{mol} $CO_2+10\%_{mol}N_2$. (______) 80%_{mol} $CO_2+20\%_{mol}N_2$.

Moreover, for the same temperature and pressure, fluid density may be up to 35% less [1.23], which has a serious impact on transportation: the energy needed for compression is increased or transport happens at lower densities.

Therefore, accurate phase diagrams and representation of density and viscosity of pure CO_2 and CO_2 mixtures are necessary for an efficient design of pipelines and a safe transport.

1.4. PROBLEMS ENCOUNTERED

As seen in part 1.2 and 1.3, natural gas and carbon dioxide are transported in the presence of various impurities. The major one in both cases is water, which is also one of the major wastes in the oil and gas industry. Presence of water and acid gases in pipeline may lead to corrosion (pipeline rupture) and hydrate formation (reason of pipeline blockage. These two phenomena are serious flow assurance issues.

1.4.1. Produced Water

Natural gas or oil produced are usually saturated with *formation water* [1.24]. In addition to formation water, there are two other sources of produced water:

- *Injected water*: to produce in the right conditions, the pressure must be maintained in oil reservoirs. Water with additives is injected in parallel wellbores and recovered later with the produced oil.
- *Condensed water*: water is also present in the gas phase in the reservoir. During the drilling and the transport, temperature and pressure conditions may change and water can condense. It is thus recovered as liquid phase.

These three sources of water are called produced water. It is the major waste in oil and gas industries. It is estimated at 250 million barrels per day compared to 80 million barrels of oil per day, which is equivalent to water cut of 70% [1.25]. Different factors may affect the amount of produced water, like the location of the well or the method of drilling. But the water rate is inherent to the well considered. On the other hand, mechanical problems may be the cause of unexpected increases of water production. Excessive pressure, material failures or holes caused by corrosion can let unwanted reservoir fluids enter the casing. Pump failure may also cause casing leaks. They occur usually above the top of the cement, so the drilling mud enters the wellbore. Composition of produced water includes different sort of compounds [1.25]:

- *Dissolved and dispersed oil compounds*: BTEX (Benzene, Toluene, Ethylbenzene and Xylenes) are the most soluble compounds in produced water. They cannot be removed efficiently by oil/water techniques.
- *Dissolved gases*: carbon dioxide, nitrogen, oxygen and hydrogen sulphide are the most common gases in produced water.
- Dissolved formation minerals: cations and anions which affect water salinity. Salinity is mainly due to dissolved sodium and chloride. Salt concentration may vary from few ppm to 300 g/L. There are also traces of heavy metals such as mercury, copper, silver and zinc and Naturally Occurring Radioactive Materials (NORM).
- *Production chemical compounds*: additives in injected water, like treatment chemicals (corrosion inhibitors, biocides, antifoam...). Their concentration is lower than 0.1 ppm, except for corrosion and scale inhibitors, which can have a serious environmental impact [1.26].
- Solids, like corrosion products, bacteria, waxes and asphaltenes.

In gas fields, there is no necessity to inject water. Therefore produced water is only a mixture of formation water and condensed water, so its volume is less than in oil fields.

Produced reservoir fluids are generally in equilibrium with the *formation water* and therefore contain significant quantities of water. In parallel, carbon dioxide is captured and transported with some amounts of water. In both cases, water content may lead to several problems. Corrosion is the first one. It can weaken pipelines. Because temperature and pressure conditions can change during the transport, it may lead to water condensation and to hydrate formation.

1.4.2. Corrosion

Presence of water and acid gases in natural gas transportation may lead to corrosion of pipelines. Corrosion is commonly defined as an irreversible deterioration of a material because of a chemical reaction with its environment. It induces to a degradation of the material. If the reaction continues with the same intensity, the metal can be completely converted into metal salts. High content of chromium and nickel prevents the corrosion of the alloy. But these types of steels are not used for pipelines, because it would be uneconomical. High-strength carbon steels (X65-X80) are generally used for pipelines [1.27]. A typical composition of additional compounds to iron is given in Table 1.3.

Chapter 1 – Natural Gas and Carb	on Dioxide Transport:	Properties, Feature	s and Problems
	· · · · · · · · · · · · · · · · · · ·	· · · · · · · · · · · · · · · · · · ·	

% _{wt}	0.057	0.22	1.56	0.002	0.010	
				0.002	0.013	0.05
able 1.3 (to be	continua	d): Composi	tion of the mi	Id carbon sta	al X65 [1 28]	
X65	Ni	v. Composu	Mo	Cu	Al	Sn

Dissolved carbon dioxide is the most prevalent form of corrosion: it promotes electrochemical reaction between steel and the aqueous phase. Because the formed carbonate Fe CO_3 has a low solubility in water, a corrosion layer grows on pipeline surface. In addition, the presence of hydrogen sulphide may also cause corrosion and pipeline failures (Sulphide Stress Corrosion Cracking).

Corrosion rate is dependent on the partial pressure of carbon dioxide [1.29]. 25% of failures in oil and gas industry are due to corrosion [1.29].

1.4.3. Gas Hydrates

Discovered in 1810 by Sir Humphrey Davy, gas hydrates became source of interest for the hydrocarbon industry in 1934 **[1.30]**, due to the blockage of pipelines.

1.4.3.1. What are Gas Hydrates?

Gas hydrates are solid crystalline compounds, formed through a combination of water (host molecules) and small molecules (guest molecules under vapour or liquid state) under low temperature and elevated pressure conditions (e.g. 3-10 MPa and 275-285 K for methane hydrate [1.31]), stable above the ice point of water.

In general, considering a mixture of non polar (e.g. hydrocarbons) and polar molecules (e.g. water), there is no strong interactions between the solute and the solvent. Therefore, each molecule of solute is trapped into a cage of solvent. This cage involves hydrogen bonds. The solute is stabilised in the cage thanks to hydrophobic interactions [1.32].

More precisely, water molecules can be described as having two positive and two negative charges. The hydrogen bond, as proposed by Latimer and Rodebush [1.33] in

1920, is the attraction of the positive pole of a water molecule to the negative pole of another molecule (Figure 1.15).

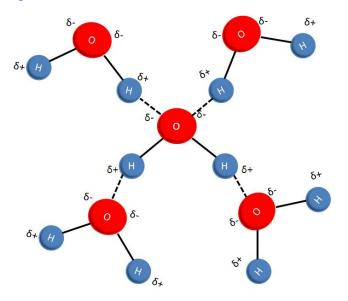


Figure 1.15: Hydrogen bonding between five molecules of water.

In this way, a water molecule is attached to four others, forming a network whose cavities are filled by guest molecules (e.g. CH_4 or CO_2).

The most common gas hydrates structures are structure I (sI) and structure II (sII) [1.34]. The existence of a third structure (sH) was discovered in 1987 by Ripmeester et al. [1.35]. Guest molecules in structure I are small molecules with a diameter between 4.2 and 6 $Å^3$ (e.g. methane, carbon dioxide and hydrogen sulphide). Structure II guest molecules are larger molecules, with diameters between 6 and 7 Å (e.g. propane, isobutane). Larger molecules (up to 9 Å) accompanied with small molecules (typically the one forming sI) can form structure H (cycloheptane, methylcyclohexane, 2,2dimethylbutane). Besides common hydrate formers, some hydrocarbons have unusual behaviours. For example, cyclopropane is either a sI or sII hydrate former, entering in the larger cages of these two types. As for *n*-butane, it is a transition component. It is not a hydrate former itself, but can enter in the large cages in structure II in the presence of smaller hydrate former. Alkanes smaller than *n*-butane are hydrate former, while the one wider do not form hydrates. Hydrogen is a particular case. For a long time, it has been considered as non-hydrate former, based on the assumption that it was too small to stabilize cavities. But it has been shown that it can form structure II hydrates at very high pressures (200 MPa at 280 K) or cryogenic temperatures (145 K) [1.36, 1.37].

³ Ångstrom: 1 Å is equal to 0.1 nm

SI and sII hydrates are cubic structures, formed by two types of water cages, while sH is a hexagonal structure with three different types of water molecules (Figure 1.16).

Other hydrate structures have been reported: the tetragonal structure of bromine hydrate **[1.38]** and the trigonal structure of dimethyl ether hydrate **[1.39]**.

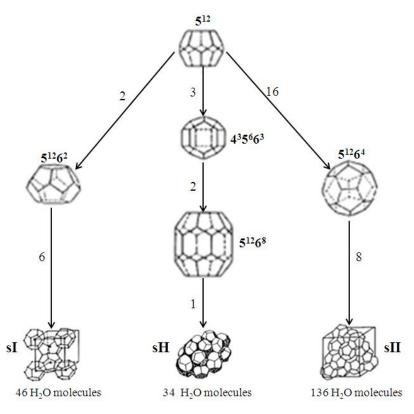


Figure 1.16: Hydrates structures [1.40]

Table 1.4 gives a brief description of the geometry of the different cages.

These structures are non-stoichiometric hydrates, since not all cages are filled. The occupancy depends on system pressure and temperature, and on the nature of the guest molecules. For example, about 96% of the cages are occupied in methane hydrates [1.31].

	Struc	ture I	Struc	ture II	\$	Structure H			
Cavity						B			
	Small	Large	Small	Large	Small	Medium	Large		
	5 ¹²	5 ¹² 6 ²	5 ¹²	5 ¹² 6 ⁴	5 ¹²	4 ³ 5 ⁶ 6 ³	5 ¹² 6 ⁸		
Description									
Number of cavities/unit cell	2	6	16	8	3	2	1		
Average cavity radius ^a (Å)	3.95	4.33	3.91	4.73	3.91 ^b	4.06 ^b	5.71 ^b		
Variation on radius ^c (%)	3.4	14.4	5.5	1.73	Not available				
Coordination number ^d	20	24	20	28	20	20	36		
Number of waters/unit cell	46	136	34						

Table 1.4: Geometry of cages in the three hydrates structures **[1.40]**

^{*a*} The average cavity radius varies with temperature, pressure and guest composition.

^b Estimates of structure H cavities from geometric models.

^c Variation in distance of oxygen atoms from centre of cage.

^{*d*} Number of oxygen atoms at the periphery of each cavity.

1.4.3.2. Hydrates Occurrence

Three conditions are necessary to form hydrates: suitable temperature and pressure conditions (usually low temperatures and high pressures), suitable sized molecules and the presence of water.

In natural gas or carbon dioxide processing and transportation, hydrate formation are a consequence of unusual flow line operations, and can block pipelines in the worst scenario (Figure 1.17).



Figure 1.17: Gas hydrates removed from a pipeline [1.41]

It occurs principally in gathering pipelines, before gas drying and during transient operations such as restarts after emergency shut-ins. The fluid arrives to process facilities at low temperature and it may not be completely dehydrated, so hydrate formation can also happen in transportation pipeline or after a restriction (choke or valve). Moreover, as the oil and gas industry moves into deeper water, the risk of hydrate formation in long subsea tiebacks is increasing.

Hydrate formation is similar to a crystallization process. There are two principle stages:

- *Hydrate nucleation or induction time*: temperature and pressure conditions are the one of hydrate stability zone, but no hydrate is forming. It is a metastable state, where a non equilibrium state lasts for a long time. The memory effect has an effect on induction time. If hydrates were formed and dissociated or if water was under ice form, the induction time is reduced;
- *Hydrate growth*: rapid hydrate formation and growth with the consumption of the gas present.

As for hydrate dissociation, it is an endothermic process: by supplying heat, hydrogen bonds forming the cages can be broken.

From a kinetic point of view, hydrate formation may be very long and difficult considering the induction time. Compared to formation process, hydrate dissociation is

quite easier. Unlike hydrate thermodynamics, the kinetic of formation is difficult to be measured and modelled [1.34].

Methane hydrates are also naturally present in the ocean at depths greater than 500 m and permafrost (Figure 1.18).

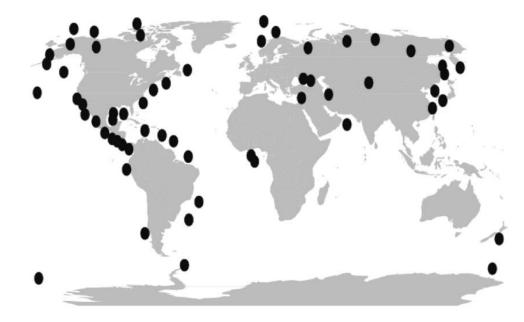


Figure 1.18: Known and expected methane hydrates locations in the World [1.42].

They are considered today as a considerable potential source of energy, since the reserves are estimated to be between 2.10^3 and 4.10^6 gigatons [1.43]. But conventional reservoirs can be present in the same locations and drilling operations through hydrates can be very hazardous. Indeed, drilling through hydrate bearing sediments may change the temperature and the pressure of the sediments and then destabilize the hydrates. It may lead to wellbore instability with an enlargement of the wellbore and even a collapse or changes of mechanical and physical properties of the sediments [1.44]. Hydrates may form again when dissolved gas rises to the surface, forming plugs in subsurface equipments (around the drill string in the riser, the casing and the blowout preventer).

Whether in pipelines or during the drilling, plugs may cause equipment damage but also injury and even life loss. But, removing hydrates plug is time-consuming, expensive and can be dangerous depending on the location. Therefore to drill and transport the gas safely, it is important to understand hydrates formation conditions and to prevent them.

1.4.3.3. Thermodynamic Inhibitors

Several techniques have been developed to avoid hydrates formation. The first ones are based on hydrate formation conditions. Since it is necessary to have water to form hydrates, a solution would be to dehydrate the gas before its transport. It is usually done during on-shore processing, but it is, for the moment, difficult to apply for deepwater production. Another way is to reduce the pressure below the hydrate formation pressure. If the pipeline is already plugged, pressure must be reduced equally on both sides of the blockage to avoid the movement at high velocity of the plug along the line [1.45]. A more frequent method is to heat up the system, but again it is harder to apply on deepwater facilities. Chemical inhibition is the widely used technique to prevent hydrate formation, either in on-shore or off-shore production. Methanol and ethylene glycol are particularly used in the natural gas industry, but also ethanol to a lesser extent [1.34]. By reducing water activity, they allow a decrease of the temperature and an increase of pressure: the hydrate phase boundary is shifted enough to be able to operate outside hydrates stability zone.

Methanol is less expensive than glycols and therefore has been prevalent in the industry. But, because of its volatility, high concentrations are required, usually from 25 to 50% by volume in produced water [1.46]. Considering these high concentrations, some important issues have to be considered:

- Methanol is toxic[1.47];
- The permitted total organic carbon levels in the wastewater are often exceeded due to methanol [1.48];
- Due to its high vapour pressure, there are losses in the vapour phase. It therefore difficult and expensive to recover [1.49].
- If methanol content is too high in oil or gas, refineries often impose penalties.
 For example, the penalty for methanol can be higher than 5\$ per bbl (oil barrel)
 [1.34].
- Spaces are limited for methanol storage on offshore platforms. It presents also a safety issue, since methanol is a flammable and easily ignited liquid, which flame is not visible when burning [1.47];
- Methanol may concentrate in the liquefied petroleum gas (mostly propane with butanes). Nevertheless, propane and n-butane form azeotropes with methanol. So binary distillation is impossible to separate them [1.45].

• Methanol may dissolve corrosion inhibitors, leading to corrosion problems in pipelines [1.45].

The advantage of glycols is their low volatility, thus there are fewer losses in the vapour phase and it is easier to recover. Since they are usually used at low temperatures there are fewer losses. But they are also toxic. Their high viscosity leads to flow difficulties so they would be more efficient for plug removals [1.49]. From an economical point of view, glycols are more expensive than methanol. For years, inhibitors recovering has not been done, but for ecological reasons, it has to be considered now in the gas production plants and in financial plans [1.45].

Another kind of inhibitors is developed, called kinetic inhibitors. Usually polymers, they are based on kinetic and not on thermodynamic equilibrium. They slow down hydrate formation and growth, so the fluids are transported without plug.

But thermodynamic inhibitors are still the most used in the industry, so it is important to improve and optimize their use. Accurate models and experimental data are essential for better understanding of the systems, safe production and transport. This work aimed to develop a predictive model allowing good predictions of phase equilibria, including hydrate stability zone. Measurements have been carried out to analyze complex systems, closest to the industrial ones, and validate the model.

REFERENCES

[1.1] Union Française des Industries Petrolières, www.ufip.fr, seen in July 2014

[1.2] Totaln, www.total.com, seen in July 2014

[1.3] US Energy Information Administration, www.eia.gov, seen in July 2014

[1.4] BP, www.bp.com/statisticalreview, seen in July 2014

[1.5] www.connaissancedesenergies.org, seen in July 2014

[1.6] Gaz acides - Une expertise historique. Collection SAVOIR-FAIRE, Exploration & Production, Total, 2007

[1.7] Foster Wheeler Corporation, www.fwc.com, seen in July 2014

[1.8] Rojey, A., et al., Le Gaz Naturel - Production, Traitement, Transport, ed. Technip. 1994.

[1.9] Wilcox, J., Carbon Capture, ed. Springer. 2012.

[1.10] Carbon Dioxide Information Analysis Center

http://cdiac.esd.ornl.gov/GCP/carbonbudget/2013/,seen in July 2014

[1.11] Matthews, H.D., et al., *The Proportionality of Global Warming to Cumulative Carbon Emissions*. Nature, 2009. **459**(7248): p. 829-U3.

[1.12] Solomon, S., et al., *Irreversible Climate Change due to Carbon Dioxide Emissions*. Proceedings of the National Academy of Sciences of the United States of America, 2009. **106**(6): p. 1704-1709.

[1.13] Guo, B. and A. Ghalambor, *Natural Gas Engineering Handbook - 2nd Edition*. Gulf Publishing Company ed. 2012.

[1.14] Southeastern Automation Inc.,

http://www.southeastern-automation.com/PDF/Spectra/App%20Notes/Tech%20Note%20-%20Gas%20Phase.pdf, seen in July 2014

[1.15] Pipeline and Hazardous Materials Safety Administration, *http://www.phmsa.dot.gov/*, seen in July 2014

[1.16] US Environmental Protection Agency, http://www.epa.gov/gasstar/documents/inspectflowlines.pdf, seen in July 2014

[1.17] http://energy.about.com/od/drilling/a/5-Types-Of-Natural-Gas-Pipelines.htm, seen in July 2014

[1.18] Campbell, J.M., PetroSkills®, http://www.jmcampbell.com/tip-of-the-month/2012/09/low-pressure-versus-high-pressure-dense-phase-natural-gas-pipeline-transportation/, seen in July 2014

[1.19] US Energy Information Administration,

http://www.eia.gov/pub/oil_gas/natural_gas/analysis_publications/ngcompressor/ngcompressor.pdf, seen in July 2014

[1.20] Hailong, L., Thermodynamic Properties of CO_2 Mixtures and their Applications in Advanced Power Cycles with CO_2 Capture Processes, in Department of Chemical Engineering and technology. 2008, KTH, Royal Institute of Technology. p. 79.

[1.21] US Environmental Protection Agency

http://www.epa.gov/climatechange/science/indicators/ghg/global-ghg-emissions.html, seen in July 2014

[1.22] Lecomte, F., P. Broutin, and E. Lebas, Le captage du CO_2 - Des technologies pour réduire les émissions de gaz à effet de serre, ed. Technip. 2010: IFP Publications.

[1.23] Chapoy, A., et al., *Effect of Impurities on Thermophysical Properties and Phase Behaviour of a* CO_2 -Rich System in CCS. International Journal of Greenhouse Gas Control, 2013. **19**: p. 92-100.

[1.24] Reynolds, R.R. and R.D. Kiker. A Manual for the Independent Operator, http://www.ogs.ou.edu/PTTC/pwm/produced_water.pdf. 2003, seen in July 2014

[1.25] Ahmadun, F.I.-R., et al., *Review of technologies for oil and gas produced water treatment*. Journal of Hazardous Materials, 2009. **170**(2-3): p. 530-551.

[1.26] Grini, P.G., M. Hjelsvold, and S. Johnsen, *Choosing Produced Water Treatment Technologies Based on Environmental Impact reduction*. 20025, Society of Petroleum Engineers.

[1.27] Cole, I.S., et al., *Corrosion of Pipelines used for CO*₂ *Transport in CCS: Is it a Real Problem?* International Journal of Greenhouse Gas Control, 2011. 5(4): p. 749-756.

[1.28] Fosboel, P.L., *Carbon Dioxide Corrosion - Modelling and Experimental Work Applied to Natural Gas Pipelines*, in *Department of Chemical and Biochemical Engineering*. 2008, Technical University of Denmark. p. 250.

[1.29] Kermani, M.B. and D. Harrop, *The Impact of Corrosion on the Oil and Gas Industry*. SPE Production & Facilities, 1996. **11**(3): p. 186-190.

[1.30] Hammerschmidt, E.G., *Formation of Gas Hydrates in Natural Gas Transmission Lines*. Industrial and Engineering Chemistry, 1934. **26**: p. 851-855.

[1.31] Koh, C.A. and E.D. Sloan, *Natural gas hydrates: Recent Advances and Challenges in Energy and Environmental Applications*. AIChE Journal, 2007. **53**(7): p. 1636-1643.

[1.32] Atkins, P.W. and J. De Paula, Chimie Physique. 2ème édition, ed. D. Boeck. 2004.

[1.33] Latimer, W.M. and W.H. Rodebush, *Polarity and Ionization from the Standpoint of the Lewis Theory of Valence*. Journal of the American Chemical Society, 1920. **42**: p. 1419-1433.

[1.34] Sloan, E.D. and C.A. Koh, eds. *Clathrate Hydrates of Natural Gases, Third Edition*. Chemical Industries. 2007, CRC Press-Taylor & Francis GROUP.

[1.35] Ripmeester, J.A., et al., A New Clathrate Hydrate Structure. Nature, 1987. 325(6100): p. 135-136.

[1.36] Diyadin, Y.A., et al., *Clathrate Hydrates of Hydrogen and Neon*. Mendel. Commun., 1999. **9**(5): p. 209-210.

[1.37] Mao, W.L., et al., *Hydrogen Clusters in Clathrate Hydrate*. Science, 2002. **297**(5590): p. 2247-2249.

[1.38] Udachin, K.A., et al., *Structure, Stoichiometry, and Morphology of Bromine Hydrate*. Journal of the American Chemical Society, 1997. **119**(47): p. 11481-11486.

[1.39] Udachin, K.A., C.I. Ratcliffe, and J.A. Ripmeester, *A Dense and Efficient Clathrate Hydrate Structure with Unusual Cages.* Angewandte Chemie-International Edition, 2001. **40**(7): p. 1303-+.

[1.40] Sloan, E.D., Gas hydrates: Review of Physical/Chemical Properties. Energy & Fuels, 1998. 12(2): p. 191-196.

[1.41] Baker Hughes, http://www.bakerhughes.com/products-and-services/production/upstream-chemicals/flow-assurance-services/hi-m-pact-hydrate-control, seen in July 2014

[1.42] Demirbas, A., *Methane Hydrates as Potential Energy Resource: Part 1-Importance, Resource and Recovery Facilities.* Energy Conversion and Management, 2010. **51**(7): p. 1547-1561.

[1.43] Kvenvolden, K.A., Methane Hydrate - A Major Reservoir of Carbon in the Shallow Geosphere. Chemical Geology, 1988. **71**(1-3): p. 41-51.

[1.44] Khabibullin, T., G. Falcone, and C. Teodoriu, *Drilling Through Gas-Hydrate Sediments: Managing Wellbore-Stability Risks*. SPE Drilling & Completion, 2011. **26**(2): p. 287-294.

[1.45] Carroll, J., Natural Gas Hydrates - A Guide for Engineers. Second Edition. 2009: Elsevier.

[1.46] Gate Inc., *http://www.gateinc.com/wp-content/uploads/2012/03/GAT2004-GKP-2012.03-Methanol-in-Produced-Water-Discharge.pdf*, seen in July 2014

[1.48] ASTM International, *Significance of Tests for Petroleum Products, Seventh Edition*. ed. S.J. Rand. 2003.

[1.49] ChemKB, http://www.chemkb.com/process/gas-dehydration/hydrates/comparison-of-advantagesand-disadvantages-of-using-methanol-and-monoethylene-glycol-for-hydrate-inhibition/, seen in July 2014

CHAPTER 2 – EXPERIMENTAL STUDY

Les diagrammes de phase sont utiles pour la conception et/ou l'optimisation de procédés. Ces diagrammes sont prédits à l'aide de modèles thermodynamiques. Pour être le plus précis possible, les paramètres de ces modèles sont ajustés sur des données expérimentales. Au cours de ce travail, des données d'équilibres liquide-vapeur et liquide-liquide ont été répertoriées et utilisées pour ajuster les paramètres de groupes de l'équation d'état GC-PR-CPA pour des systèmes binaires comportant de l'eau et/ou des alcools. D'autre part, des mesures expérimentales ont été effectuées dans le cadre de projets industriels. Il s'agit de compléter les bases de données sur des fluides réels, de mieux comprendre leur comportement ainsi que l'influence des impuretés et de valider les modèles. Ainsi, des mesures de points de bulle, d'équilibres liquide-liquide et principalement de points de dissociation d'hydrates ont été réalisées.

2.1. INTRODUCTION

Thermodynamic models are used to determine phase diagrams useful for process design and/or optimization. To develop these models and to adjust their parameters, it is necessary to have reliable experimental data. In the first part of this chapter, a literature review has been conducted. Vapour-Liquid Equilibrium (VLE) data have been gathered from the literature for binary systems with water and alcohols up to *n*-decane. These data have been screened and used to adjust the GC-PR-CPA EoS parameters C_{kl} , D_{kl} and E_{kl} (see *Chapter 4*). Then, experimental works have been performed to determine principally hydrate dissociation points but also VLE data and bubble points of multicomponents systems. These measurements were carried out within the framework of several industrial projects. All of them consider the impact of acid gases on flow assurance but in different contexts: natural gas transport, carbon dioxide (from CCS) transport and acid gas injection.

Producing deepwater reservoirs, which involve low temperatures combined with high pressures and longer transfer times, means that the oil and gas industries has to deal with gas hydrate problems in subsea pipelines. With about 40% of untapped fields with high concentrations of CO_2 or H_2S [2.1], it is important to have reliable data for such systems. But the existing data are limited especially for the real systems containing acid gases. These data are necessary to improve or validate the models, to improve predictions essential for strong design of production facilities. Therefore hydrate dissociation points have been measured for three multi-components systems in the presence of thermodynamic inhibitors (methanol, ethanol and ethylene glycol). Binary systems of methane with hydrogen sulphide without inhibitors have also been studied.

Furthermore, the presence of acid gases in natural gas is undesirable and they are stripped from the hydrocarbon stream. Nowadays, the principal technique to remove acid gases from natural gas processing plants is chemical absorption with amines. It has been shown [2.2] that these amines absorb also aromatic compounds. These aromatic compounds become therefore impurities in the acid gases stream and could have an impact on the acid gas compression process. They can potentially condense at high pressures in a sour liquid phase and can also impact hydrate formation conditions in the presence of water. VLE and hydrate dissociation points have been measured for different concentrations of acid gases in presence of aromatic compounds.

Carbon dioxide captured from power plants contains impurities (water, nitrogen, oxygen, hydrogen, methane, nitrous oxide...), which may lead to flow assurance issues

and increasing processing cost. The presence of water may cause pipeline blockage with hydrate formation or pipeline rupture due to corrosion. Moreover, since carbon dioxide is compressed, the presence of impurities may change the physical properties of the stream (e.g. bubble point and viscosity) and therefore the conditions of compression and transport. The aim of the project is to investigate the phase behaviour of carbon dioxide in the presence of impurities. The effect of impurities has rarely been investigated and limited data are available for CO_2 -rich mixtures. Status of VLE data available for binary systems of interest is presented in Table 2.1).

Table 2.1: VLE status of the bibliographic study. CD: Confidential Data. CR: Chemical Reaction. CRYO: Cryogenic measurements. DWA: Data Widely Available. \checkmark : one to ten references available in the literature. ND: No Data.

	CO ₂	CO	N_2	O ₂	Ar	\mathbf{H}_2	NO	CH ₄	C ₂ H ₆	C ₃ H ₈	NO ₂	SO_2	H ₂ S	N ₂ O
CO ₂		✓	~	~	~	~	~	1	√	1	CD	√	~	~
СО			√ + CD	CR	~	✓	ND	~	√	1	ND	ND	~	ND
N ₂				✓	~	✓	✓	1	DWA	ND	✓	√	, ,	
02					~	ND	ND	CRYO	CD	√	ND	√	ND	✓
Ar						CRYO	ND	CRYO	~	ND	ND	To be published	ND	ND
\mathbf{H}_2					l		ND	1	√	✓	ND	ND	ND	ND
NO								1	ND	ND	~	ND	ND	ND
CH ₄									DWA	ND	✓	√		~
C ₂ H ₆										DWA	ND	ND	~	~
C ₃ H ₈											ND	√	~	ND
NO ₂												CR	ND	ND
SO ₂													ND	ND
H ₂ S														ND
N ₂ O														

Among all systems investigated in this project, two have been studied by myself: a binary system carbon dioxide with argon and a CO_2 -rich system. Bubble points and hydrate dissociation points have been measured.

2.2. REVIEW OF AVAILABLE EXPERIMENTAL DATA

Vapour-Liquid Equilibrium (VLE) and Liquid-Liquid Equilibrium (LLE) data are used to adjust the group parameters of the GC-PR-CPA EoS. An extensive literature review has been conducted to collect experimental data for binary systems with water and alcohols.

2.2.1. Binary Systems Containing Water

The solubilities of hydrocarbons, acid gases and inert gases (e.g. nitrogen and hydrogen) in pure water have been measured by many researchers. Some data are also available for water content. Several data have been found for light hydrocarbons. Data are more limited for heavier normal alkanes and branched alkanes as well as for naphthenic compounds except cyclohexane.

For a chosen system, all available data have been compared. Data which did not follow the major trend have been rejected (e.g. Figure 2.1).

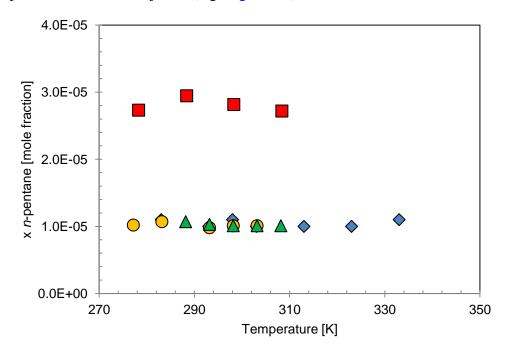


Figure 2.1: n-Pentane solubility in water at atmospheric pressure. Comparison of data from the literature (\diamond) [2.3], (\blacktriangle) [2.4], (\circ) [2.5] *and* (\blacksquare) [2.6].

Sources of experimental data for binary systems with water are listed in Appendix A.1.

2.2.2. Binary Systems Containing Methanol

Methanol is one of the most commonly used hydrate inhibitor, especially during shut in and start-up. It is therefore important to have accurate knowledge of phase behaviour of systems containing methanol. VLE and LLE data of hydrocarbons, acid gases, inert gases and water with methanol are reported in Appendix A.2. Most of the data have been taken from the NIST (National Institute of Standards and Technology) database. The software ThermoData Engine from the NIST evaluates the accuracy of experimental data listed [2.7-2.15]. Some data have been therefore rejected after this evaluation.

2.2.3. Binary Systems Containing Ethanol

Ethanol is also used as a hydrate inhibitor in a lesser extent. It is commonly used in South America (e.g. Brazil). Compared to methanol, fewer data are available. The temperature and pressure ranges of studies are also more limited. Data collected are presented in Appendix A.3.

2.2.4. Binary Systems Containing Alcohols

Alcohols are used as solvents in extractive distillation for example. Since they form hydrogen bonds, it is also interesting to test the model for these compounds. Data gathered for *n*-propanol to *n*-decanol, 2-propanol to 2-octanol and 3-pentanol are presented in Appendices A.4 to A.18.

2.3. EXPERIMENTAL EQUIPMENTS

2.3.1. Bubble Point

To validate the setup the binary mixture CO_2 +Ar has been first studied. Then bubble points have been measured for a CO_2 -rich mixture (MIX 1). The technique is based on a **synthetic method**

2.3.1.1. Apparatus

The apparatus used is a rocking cell, i.e. a piston-type variable volume (maximum volume of 300 cm³), shown on Figure 2.2. The apparatus consists of an equilibrium cell, a cooling jacket, a rocking mechanism and pressure/temperature recording equipment controlled by a computer. The equilibrium cell is made of titanium and there is also a mixing ball inside. The cell volume (hence pressure) can be adjusted injected or removing liquid behind the moving piston. The rocking mechanism is a horizontal pivot associated to pneumatic controlled rocking through 180 degrees, at a rate of 8 times per minute.

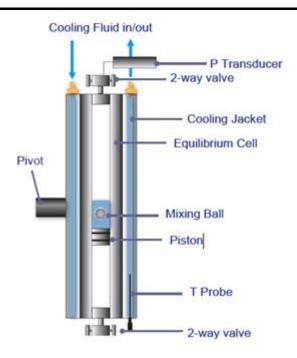


Figure 2.2: Schematic of apparatus used for bubble point measurements.

The working temperature range is from -80 to 80 °C, with a maximum operating pressure of 70 MPa. To ensure good temperature stability, the jacket is insulated with polystyrene and the connecting pipe covered with plastic foam. The temperature is measured with a Platinium Resistance Thermometer, located in the cooling jacket. The accuracy of temperature measurements is estimated to be \pm 0.1 °C. The pressure is measured with a Quartzdyne pressure transducer, directly in the cell. The accuracy is estimated to be \pm 8 kPa.

The mixture is prepared or directly loaded from a gas bottle in a piston vessel.

2.3.1.2. Materials

Since some measurements have been done for temperatures under the freezing point of water, a mixture of de-ionized water and ethylene glycol has been injected behind the moving piston of the equilibrium cell. De-ionized water has also been used to pressurize and maintain the pressure constant in the external piston vessel.

Carbon dioxide and argon used for the first experiment were 99.99 % pure and supplied by BOC (UK).

The composition of the CO_2 -rich synthetic mixture (MIX 1) is given in Table 2.2.

Components	MIX 1
CO ₂	94.92
СО	0.21
O_2	0.80
Ar	1.21
CH ₄	0.63
\mathbf{H}_2	0.82
N ₂	1.41

Table 2.2: Composition of each component (mole %) of mixture MIX 1

2.3.2. Vapour-Liquid Equilibrium Data

Complete PTxy data have been measured for acid gases mixtures.

2.3.2.1. Apparatus

Figure 2.3 shows the apparatus used for VLE measurements. The equilibrium cell (EC) is totally immersed in a liquid bath regulated by a temperature controller. Techniques are based on a **static-analytic method**, thus both liquid and vapour phase are sampled with two capillary samplers. The composition of the samples is determined with a gas chromatograph (Perichrom model PR-2100) equipped with two thermal conductivity detectors (TCD and FID). Two platinium resistance probes are used to measure the temperature: one is located at the upper of the cell and the other one at the bottom. The accuracy of temperature measurements is estimated to be ± 0.1 °C. A pressure transducer (range: 0-160 bar) measures the pressure in the cell. It is maintained at a constant temperature of 110 °C by a in-house air-thermostat, controlled by a PID regulator. The accuracy of pressure measurements is estimated to be ± 8 kPa. Temperature and pressure probes are connected to a HP data acquisition unit.

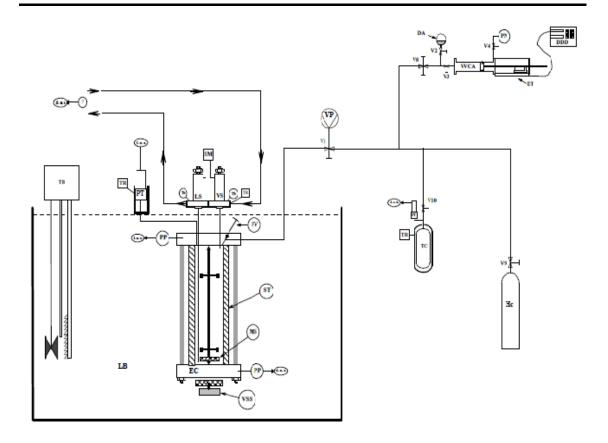


Figure 2.3: Flow diagram of the equipment used for VLE measurements. EC: equilibrium cell; PT: pressure transducer; LB: liquid bath; PP: platinum probe; SD: stirring device; TR: temperature regulator; VP: vacuum pump.

2.3.2.2. Materials

The project includes measurements with several compositions of acid gases (CO₂+H₂S).

Table 2.3: Materials used for VLE measurements

Purity [%]	Suppliers
99.995	Air Liquide
99.5	Air Liquide
Ethane: 99.80	
Propane: 99.90	Air Liquide
Methane: balance	
99.9	VWR
	99.995 99.5 Ethane: 99.80 Propane: 99.90 Methane: balance

Components	Purity [%]	Suppliers
Toluene	99.9	Sigma-Aldrich
<i>m</i> -Xylene	99.0	Sigma-Aldrich
Cyclopentane	99	Sigma-Aldrich

Table 2.3 (to be continued): Materials used for VLE measurements

In this work, VLE measurements have been done for one mixture (MIX 2). Its composition is given in Table 2.4.

 Table 2.4: Composition of each component (mole %) of mixture MIX 2

MIX 2	
51.20	
22.19	
2.62	
0.31	
0.15	
0.71	
13.64	
7.53	
1.65	
	51.20 22.19 2.62 0.31 0.15 0.71 13.64 7.53

2.3.3. Hydrate Dissociation Point

Hydrate dissociation point measurements have been the bulk of the experimental work carried out during this thesis. The measurements have been conducted in the presence of thermodynamic inhibitors (methanol, ethanol and ethylene glycol). Measurements have also been done for CO_2 -rich systems and acid gases. The technique is based on static synthetic method.

2.3.3.1. Apparatus

Two types of equilibrium cells have been used for hydrate dissociation point measurements: one in Heriot Watt University and the other one in Mines ParisTech.

The first one is a mixed autoclave rig, made of Hastelloy (Figure 2.4). The cell volume is about 125 mL. The cell is held in a cooling jacket or immersed directly in a temperature-controlled liquid bath. To achieve thermodynamic equilibrium and to mix well the fluids, a stirrer with a magnetic motor is used. A platinium resistance probe measures the temperature. The accuracy of temperature measurements is ± 0.1 °C. A Quartzdyne pressure transducer is mounted directly on the cell. The accuracy of pressure measurements is about ± 5 kPa. Both pressure and temperature monitors are connected to a computer for a direct acquisition.

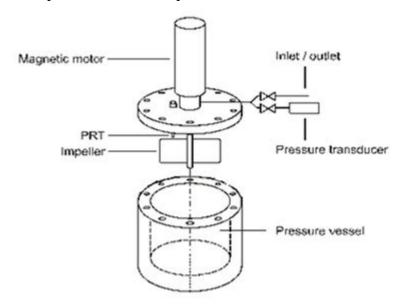


Figure 2.4: Schematic of apparatus used for hydrate dissociation point measurements.

The working temperature range is from -70 to 50 °C and up to 70 MPa.

Figure 2.5 shows the other equilibrium cell (EC). It is a cylindrical vessel with two sapphire windows. The cell is immersed in a temperature controlled bath (LB and TR). A stirring device (SD) is also used. The pressure is measured with one of the two pressure transducers (PT), for a pressure range up to 16 MPa (LPT) and 70 MPa (HPT), depending on the experimental pressure range. The pressure accuracy is less than 5 kPa. The temperature is measured with two platinium resistance thermometers (PP). The temperature accuracy is estimated to be less than $0.1 \,^{\circ}$ C.

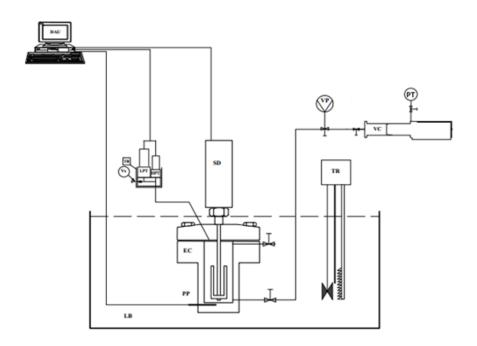


Figure 2.5: Schematic flow diagram of the apparatus. EC: equilibrium cell; PT: pressure transducer; LB: liquid bath; PP: platinum probe; SD: stirring device; TR: temperature regulator; VP: vacuum pump.

2.3.3.2. Materials

• CO₂-rich mixtures

For this project, the systems studied are the same ones as for bubble point measurements. The material used has been thus already presented in 2.2.1.2.

• Acid gases mixtures

The material used is the same as the one presented in 2.3.2.2. Two mixtures, MIX 3 (Table 2.5) and MIX 4 (Table 2.6) have been studied.

Components	MIX 3
Hydrogen sulphide	22.03
Carbon dioxide	50.61
Methane	1.66
Ethane	0.19

Table 2.5: Composition of each component (mole %) of mixture MIX 3

Components	MIX 3
Dronono	0.10
Propane	0.10
Cyclopentane	0.76
Benzene	14.73
Denzene	14.75
Toluene	8.13
X	1.70
m-Xylene	1.79

Table 2.5 (to be continued): Composition of each component (mole %) of mixture MIX 3

Table 2.6: Composition of each component (mole %) of mixture MIX 4

MIX 4
40.29
41.70
1.18
0.14
0.07
0.52
9.62
5.32
1.16

• Natural gas with acid gases mixtures

De-ionized water has been used in all tests. Thermodynamic inhibitors have also been used: methanol, ethanol and ethylene glycol (MEG) were all 99+% pure.

Four mixtures have been studied. The two first one are based on a natural gas supplied by BOC. CO_2 (99.995% pure) has been added by weight ($10\%_{wt}$ and $25\%_{wt}$). The compositions of these two gas mixtures (MIX 5 and MIX 6) are given in Tables 2.7 and

2.8. For a same mixture, several samples have been prepared to measure enough points for all systems of interest.

MIX 5-1	MIX 5-2	MIX 5-3	MIX 5-4
6.33	6.36	6.36	6.36
76.11	76.48	76.49	76.48
4.22	4.25	4.25	4.25
2.12	2.12	2.12	2.12
0.84	0.85	0.85	0.85
0.84	0.85	0.85	0.85
9.54	9.09	9.08	9.09
	6.33 76.11 4.22 2.12 0.84 0.84	6.33 6.36 76.11 76.48 4.22 4.25 2.12 2.12 0.84 0.85 0.84 0.85	6.33 6.36 6.36 76.11 76.48 76.49 4.22 4.25 4.25 2.12 2.12 2.12 0.84 0.85 0.85 0.84 0.85 0.85

Table 2.7: Composition of each component (mole %) of mixture MIX 5

Table 2.8: Composition of each component (mole %) of mixture MIX 6

Components	MIX 6	
Nitrogen	5.60	
Methane	67.31	
Ethane	3.74	
Propane	1.87	
<i>n</i> -Butane	0.74	
<i>n</i> -Pentane	0.74	
Carbon dioxide	20.00	

The third mixture (MIX 7) contains $70\%_{mol}$ of CO₂. It has been supplied by BOC and the composition is given in Table 2.9.

Components	MIX 7
Methane	20.00
Ethane	6.60
Propane	2.60
<i>i</i> -Butane	0.40
<i>n</i> -Butane	0.40
Carbon dioxide	70.00

 Table 2.9: Composition of each component (mole %) of mixture MIX 7
 Image: Composition of each component (mole %) of mixture MIX 7
 Image: Composition of each component (mole %) of mixture MIX 7
 Image: Composition of each component (mole %) of mixture MIX 7
 Image: Composition of each component (mole %) of mixture MIX 7
 Image: Composition of each component (mole %) of mixture MIX 7
 Image: Composition of each component (mole %) of mixture MIX 7
 Image: Composition of each component (mole %) of mixture MIX 7
 Image: Composition of each component (mole %) of mixture MIX 7
 Image: Composition of each component (mole %) of mixture MIX 7
 Image: Composition of each component (mole %) of mixture MIX 7
 Image: Composition of each component (mole %) of mixture MIX 7
 Image: Composition of each component (mole %) of mixture MIX 7
 Image: Composition of each component (mole %) of mixture MIX 7
 Image: Composition of each component (mole %) of mixture MIX 7
 Image: Composition of each component (mole %) of mixture MIX 7
 Image: Composition of each component (mole %) of mixture MIX 7
 Image: Composition of each component (mole %) of mixture MIX 7
 Image: Composition of each component (mole %) of mixture MIX 7
 Image: Composition of each component (mole %) of mixture MIX 7
 Image: Composition of each component (mole %) of mixture MIX 7
 Image: Composition of each component (mole %) of mixture MIX 7
 Image: Composition of each component (mole %) of mixture MIX 7
 Image: Composition of each component (mole %) of mixture MIX 7
 Image: Composition of each component (mole %) of mixture MIX 7
 Image: Composition (mole %) of mixture MIX 7
 I

Finally, since limited data are available for systems with hydrogen sulphide, hydrate dissociation points have been measured for the binary system $80\%_{mol}$ methane (99.995% purity) with $20\%_{mol}$ hydrogen sulphide (99.5% purity). Both gases were supplied by Air Liquide.

2.4. EXPERIMENTAL PROCEDURES

2.4.1. Calibration

During this thesis, the probes on apparatus used for hydrate dissociation point measurements have been calibrated again. Results are presented below.

2.4.1.1. Pressure Transducer Calibration

The pressure transducer used is calibrated using a dead weight balance: Desgranges and Huot, France, 5202 model. The uncertainty given by the manufacturer is 200 mbar. Experimental field is between 30 and 75 bars, so calibration has been done between 1 and 82 bar (Table 2.10).

Drossure transducer	Field	Calibration Field	Accuracy
Pressure transducer	[bar]	[bar]	[bar]
PT 200	0-200	1-82	±0.01

Table 2.10: Pressure transducers calibration

Calculation of uncertainties of pressure measurements is given in Appendix B (Table B.2).

2.4.1.2. Platinium Probe Temperature Calibration

Both temperature probes used are calibrated on a very high precision standard platinium probe 25 Ω (Fluke Hart Scientific Model 5628). This standard probe is connected to an Ohmmeter Agilent 344420A and has been previously calibrated by the "Laboratoire National d'Essai" (LNE, Paris). The uncertainty given by the manufacturer is 0.013 °C. Calibration field corresponds to the temperature range of hydrate measurements (from - 20 to 25 °C). Calibration results are presented in Table 2.11.

Table 2.11: Temperature probes calibration

	Calibration Field	Accuracy
Temperature probe	[° C]	[°C]
Bottom	-20 - 40	±0.03
Upper	-20 - 40	±0.04

Calculation of the uncertainties of temperature measurements is given in Appendix B (Table B.1).

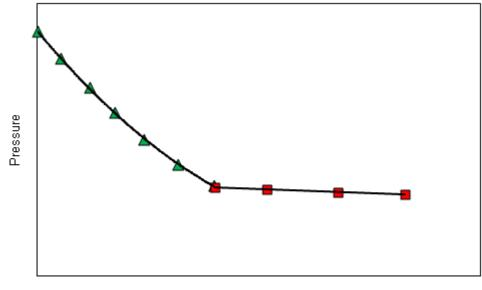
2.4.2. Constant Mass Expansion

Bubble points are measured through a **constant mass expansion study**. First the cell is cleaned and vacuumed. Then the mixture is loaded from an external piston vessel. The vessel is pressurized and kept above the bubble pressure. During the loading, distilled water is injected behind the moving piston to ensure that the mixture is loaded as a single liquid phase.

After the loading of the cell, water is injected behind its moving piston to reduce the sample volume and to increase the pressure significantly to be higher than the expected bubble point. For measurements at temperatures below the freezing point of water, a mixture water + alcohol or water + glycol is injected instead of distilled water. The temperature is set to and the cell is rocked to mix all components and to ensure equilibrium.

Then the sample volume is increased step by step by removing measured quantities of the pumped liquid behind the piston. At each step, the mixing is kept until reaching equilibrium, indicated by a constant pressure.

For each temperature, the stabilized equilibrium pressure is plotted as a function of the mass or volume of the different samples removed: the bubble point is indicated by slope change in the plot. It is the intersection between the two curves (see Figure 2.24).



Removed water [mass]

Figure 2.6: Pressure – mass diagram to determine the bubble point at constant temperature. \blacktriangle above the bubble point. \blacksquare bubble line.

2.4.3. Static-Analytic Method

First the equilibrium cell is cleaned and vacuumed while the mixture is prepared in an external piston vessel. The hydraulic side of the piston is pressurized with nitrogen up to 10 MPa. Then the mixture is loaded into the equilibrium cell in a single liquid phase, until the required pressure and temperature are reached. When a constant pressure and temperature are observed, the sampling and its analysis are conducted and repeated for both liquid and vapour phases. A gas chromatograph (GC) is used for the samples analysis. A RT-Qplot column is used to separate all compounds. Detectors have been previously calibrated for each compound. With this calibration, a relation between the surface given by the GC and the number of moles is established, allowing the determination of the mixture composition in both phases.

2.4.4. Isochoric Pressure Search Method

Hydrate dissociation points are measured using the **isochoric pressure search method**. The equilibrium cell is cleaned, vacuumed and charged with deionised water. It is then immersed into the bath. The binary mixture is prepared in a high-pressure cylinder and it is injected into the vessel (as a single supercritical phase), until the desired pressure, well above the hydrate stability zone. After achieving a thermodynamic equilibrium, the temperature is continuously decreased to form hydrates. Hydrate formation is detected with a pressure drop. Then the temperature is increased step by step and kept constant at each step to reach the temperature and pressure equilibrium. If the temperature is increased in the hydrate zone, the pressure increases significantly, but if the temperature is increased outside the hydrate zone, there is a small increase of pressure due to the thermal expansion. Consequently, the dissociation point is the intersection between the two slopes (Figure 2.7).

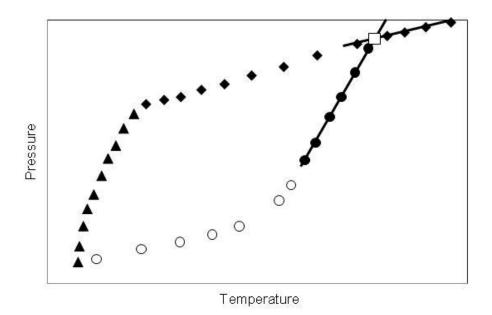


Figure 2.7: Pressure – temperature diagram for estimating hydrate dissociation point. \blacklozenge thermal expansion, \blacktriangle pressure drop (hydrate formation), \circ heating, \bullet step by step heating, \Box hydrate dissociation point

2.5. EXPERIMENTAL RESULTS

2.5.1. Bubble Point Measurements

Bubble point measurements were carried out for the carbon dioxide – argon binary system and for the multicomponent mixture MIX 1 from -30 to 20 °C. The results are listed in Tables 2.12 and 2.13.

 Table 2.12: Experimental bubble points of the 95% CO2 + 5% Ar binary system

Temperatures [K]	Pressures [MPa]
(± 0.1)	(± 0.005)
243.25	3.902
253.15	4.316
263.15	4.888
273.15	5.550
278.15	6.109
283.05	6.412
283.15	6.591
288.15	7.005
293.15	7.481

Temperatures [K]	Pressures [MPa]
(± 0.1)	(± 0.005)
248.25	5.172
253.15	5.340
263.25	5.755
273.15	6.340
273.15	6.251
278.15	6.507
283.15	6.836
288.25	7.160
293.25	7.710
293.25	7.678

 Table 2.13: Experimental bubble points of MIX 1 (Table 2.2)

2.5.2. Vapour-Liquid Equilibrium Measurements

The experimental results of MIX 2 (Table 2.4) are given in Tables C.1 and C.2 in Appendix C.

2.5.3. Hydrate Dissociation Point Measurements

2.5.3.1. CO₂-Rich Mixtures

Experimental hydrate dissociation conditions of 95% $CO_2 + 5\%$ Ar are presented in Tables 2.14 and in 2.15 for MIX 1.

Temperatures [K]	Pressures [MPa]
(± 0.1)	(± 0.005)
277.2	2.089
280.1	2.976
281.0	3.578
282.0	4.093
283.1	4.785
284.3	7.864

Table 2.14: Experimental hydrate dissociation conditions in the presence of distilled water of the system 95% CO_2 + 5% Ar (aqueous fraction between 0.92 and 0.85)

Table 2.15: Experimental hydrate dissociation conditions in the presence of distilled water of MIX 1 (aqueous fraction between 0.92 and 0.85)

Temperatures [K]	Pressures [MPa]	
(± 0.1)	(± 0.005)	
274.3	1.522	
276.7	1.987	
278.4	2.421	
279.5	2.840	
280.5	3.200	
281.5	3.682	

2.5.3.2. Acid Gases mixture

Hydrate dissociation points for acid gases mixtures MIX 3 and MIX 4 are given in Appendix D (Tables D.1 and D.2). Uncertainties of measurements have been determined. Calculation procedures and results for hydrate dissociation conditions of MIX 3 are presented in Appendices E and F.

2.5.3.3. Natural Gas with Acid Gases Mixtures

Experimental hydrate dissociation conditions of MIX 5, MIX 6 and MIX 7 are presented in Tables 2.16, 2.17 and 2.18 in the presence of different aqueous solutions.

Table 2.16: Experimental hydrate dissociation conditions with gas mixtures MIX 5(Table 2.7) in the presence of distilled water and different aqueous solutions

Aqueous phase		Aqueous	Temperatures	Pressures
compositions	Gas mixtures	Fractions	[K]	[MPa]
(± 0.1)		(± 0.001)	(± 0.1)	(± 0.03)
		0.973	278.6	1.76
	- MIX 5-1	0.949	284.4	3.47
Deionised water		0.895	289.2	6.90
Defomsed water	_	0.771	292.9	13.90
	MIX 5-2	0.737	294.5	19.94
	-	0.699	296.0	26.59
25% _{wt} ethanol		0.972	270.3	1.74
	- MIX 5-2	0.941	276.2	3.52
		0.890	281.3	6.71
	-	0.770	284.7	13.37
	MIX 5-3	0.738	286.4	18.67
	-	0.671	288.5	28.13
		0.977	267.7	1.84
	_	0.958	272.8	3.45
$25\%_{wt}$ methanol	- MIX 5-4	0.917	277.2	6.6
	-	0.873	279.4	10.12
	-	0.828	280.5	13.83
	-	0.732	282.2	21.09

Chapter 2 – Experimental Study

Table 2.16 (to be continued): Experimental hydrate dissociation conditions with gas mixtures MIX 5 (Table 2.7) in the presence of distilled water and different aqueous solutions

Aqueous phase		Aqueous	Temperatures	Pressures
compositions	Gas mixtures	Fractions	[K]	[MPa]
(± 0.1)		(± 0.001)	(± 0.1)	(± 0.03)
	MIX 5-3	0.907	277.2	3.33
	_	0.828	281.5	6.49
		0.711	284.6	10.50
$25\%_{wt}$ MEG	_	0.681	285.5	13.22
	MIX 5-4	0.604	286.8	18.74
	-	0.541	287.6	20.18
	-	0.475	288.2	23.68
		0.950	268.6	4.14
	-	0.917	271.4	6.88
$50\%_{wt}$ ethanol	MIX 5-4 -	0.881	273.4	9.91
	-	0.802	278.0	16.24
	_	0.780	278.2	18.79
		0.922	259.4	4.92
	-	0.881	261.6	7.15
$50\%_{wt}$ methanol	MIX 5-4	0.823	262.8	11.14
	-	0.790	263.6	14.59
	-	0.753	264.3	18.48
		0.874	267.9	6.98
	-	0.837	270.7	12.74
$50\%_{wt}$ MEG	MIX 5-4	0.780	271.3	16.71
	-	0.775	272.2	20.79
	-	0.750	273.6	23.89

Chapter 2 – Experimental Study

Table 2.17: Experimental hydrate dissociation conditions with gas mixtures MIX 6(Table 2.8) in the presence of different aqueous solutions

Aqueous phase	Aqueous Fractions	Temperatures [K]	Pressures [MPa]
compositions (±0.1)	(± 0.001)	(± 0.1)	(± 0.03)
	0.966	267.0	1.64
	0.916	273.8	3.60
	0.863	278.6	6.73
25% _{wt} ethanol	0.792	281.8	10.32
wt	0.729	283.0	13.92
	0.701	283.7	15.98
	0.683	284.2	17.83
	0.666	284.8	20.16
	0.963	269.5	2.54
	0.918	276.0	6.25
	0.882	277.8	9.16
$25\%_{wt}$ methanol	0.818	278.8	13.58
	0.777	279.5	15.63
	0.738	280.0	18.21
	0.725	280.1	19.40
	0.946	273.3	2.30
	0.859	281.2	7.25
25% wt MEG	0.798	282.3	10.19
	0.763	283.5	12.29
	0.724	284.8	14.95
	0.618	285.7	20.27

Chapter 2 – Experimental Study

Table 2.17(to be continued): Experimental hydrate dissociation conditions with gasmixtures MIX 6 (Table 2.8) in the presence of different aqueous solutions

Aqueous phase	Aqueous Fractions	Temperatures [K]	Pressures [MPa]
compositions (±0.1)	(± 0.001)	(± 0.1)	(±0.03)
	0.945	258.9	2.87
50% _{wt} ethanol	0.905	260.3	3.90
5070 _{wt} ethanor	0.786	267.0	9.23
	0.712	268.4	13.30
	0.742	269.4	17.33
	0.915	256.7	3.99
$50\%_{wt}$ methanol	0.874	261.4	8.43
	0.832	262.4	12.72
	0.973	264.3	3.76
50% _{wt} MEG	0.945	268.4	7.70
	0.923	269.2	10.00
	0.896	269.8	13.48
	0.874	270.6	17.08

Chapter 2 – Experimental Study

Table 2.18: Experimental hydrate dissociation conditions with gas mixtures MIX 7(Table 2.9) in the presence of different aqueous solutions

Aqueous phase	A guoong Exactions	Temperatures [K]	Pressures [MPa]
compositions (±0.1)	Aqueous Fractions	(± 0.1)	(± 0.03)
	0.973	263.1	0.93
	0.941	275.0	3.19
	0.852	277.5	6.64
$25\%_{wt}$ ethanol	0.784	278.1	7.93
	0.736	279.0	10.62
	0.713	280.1	15.23
	0.702	280.8	17.57
	0.948	269.5	1.76
	0.886	275.2	4.48
$25\%_{wt}$ methanol	0.846	276.3	7.42
	0.741	275.9	11.42
	0.707	276.9	16.26
	0.722	278.4	19.70
	0.963	265.6	0.98
	0.892	278.2	4.21
	0.877	278.5	7.24
25% _{wt} MEG	0.775	279.3	8.80
	0.684	280.3	12.30
	0.637	280.7	14.73
	0.621	281.41	18.03

Chapter 2 – Experimental Study

Table 2.18 (to be continued): Experimental hydrate dissociation conditions with gas
mixtures MIX 7 (Table 2.9) in the presence of different aqueous solutions

Aqueous phase	Aqueous Fractions	Temperatures [K]	Pressures [MPa]
compositions (±0.1)	Aqueous Fractions	(± 0.1)	(± 0.03)
	0.938	262.6	1.93
	0.905	268.5	3.20
	0.810	269.4	3.85
$50\%_{wt}$ ethanol	0.668	269.9	4.70
	0.526	271.5	7.72
	0.517	274.5	17.86
	0.537	278.9	39.73
	0.959	253.0	1.72
	0.906	258.3	3.39
50% _{wt} methanol	0.750	257.0	5.64
	0.728	257.5	7.31
	0.713	258.6	11.46
	0.690	261.4	24.38
	0.742	267.7	62.40
	0.940	259.5	2.12
	0.908	263.5	3.63
	0.760	263.7	5.79
$50\%_{wt}$ MEG	0.728	265.0	8.07
	0.709	266.3	13.27
	0.722	268.1	21.34
	0.711	269.3	29.51

Table 2.19 presents hydrate dissociation conditions for the system $80\%_{mol}$ CH_4 + $20\%_{mol}$ H_2S.

Table 2.19: Experimental hydrate dissociation conditions in the presence of distilledwater of $80\%_{mol} CH_4 + 20\%_{mol} H_2S$ system

Aqueous Fractions	Temperature [K]	Pressure [MPa]
(± 0.001)	(± 0.1)	(± 0.03)
0.977	275.0	1.02
0.964	282.3	1.89
0.937	289.0	3.56
0.906	293.4	5.52
0.877	296.1	7.37
0.818	297.7	9.43

2.6. CONCLUSION

PTx and PTxy data for binary systems have been taken from the literature and will be used in Chapter 4 to adjust the GC-PR-CPA EoS group parameters C_{kl} , D_{kl} and E_{kl} and validate the model for binary mixtures. Phase equilibria and hydrate dissociation point measurements have been conducted for three industrial projects to better understand the behaviour of real systems encountered. Some of these data will be used in Chapter 5 to evaluate the accuracy of the model for multi-component systems.

REFERENCES

[2.1] Gaz acides - Une expertise historique. Collection SAVOIR-FAIRE, Exploration & Production, Total 2007.

[2.2] Coquelet, C. and D. Richon, Solubility of BTEX and Acid Gases in Alkanolamine Solutions in Relation to the Environment, in Developments and Applications of Solubility, C. RSC, UK, Editor. 2007.

[2.3] Maczynski, A., et al., *IUPAC-NIST Solubility Data Series.* 81. Hydrocarbons with Water and Seawater - Revised and Updated part 1. C-5 Hydrocarbons with Water. Journal of Physical and Chemical Reference Data, 2005. **34**(2): p. 441-476.

[2.4] Jonsson, J.A., J. Vejrosta, and J. Novak, Air Water Partition-Coefficients for Normal Alkanes (n-Pentane to n-Nonane). Fluid Phase Equilibria, 1982. **9**(3): p. 279-286.

[2.5] Nelson, H.D. and C.L. Deligny, *Determination of Solubilities of Some n-Alkanes in Water at Different Temperatures by Means of Gas Chromatography*. Recueil Des Travaux Chimiques Des Pays-Bas, 1968. **87**(6): p. 528-&.

[2.6] Pierotti, R.A. and A.A. Liabastre, *Structure and Properties of Water Solutions*, in *PB Rep.* 1972, U.S. National Technical Information Service. p. 113.

[2.7] Diky, V., et al., *ThermoData Engine (TDE): Software Implementation of the Dynamic Data Evaluation Concept. 9. Extensible Thermodynamic Constraints for Pure Compounds and New Model Developments.* Journal of Chemical Information and Modeling, 2013. **53**(12): p. 3418-3430.

[2.8] Diky, V., et al., *ThermoData Engine (TDE): Software Implementation of the Dynamic Data Evaluation Concept.* 8. *Properties of Material Streams and Solvent Design.* Journal of Chemical Information and Modeling, 2013. **53**(1): p. 249-266.

[2.9] Diky, V., et al., *ThermoData Engine (TDE) Software Implementation of the Dynamic Data Evaluation Concept. 7. Ternary Mixtures.* Journal of Chemical Information and Modeling, 2012. **52**(1): p. 260-276.

[2.10] Diky, V., et al., *Thermo Data Engine (TDE): Software Implementation of the Dynamic Data Evaluation Concept. 5. Experiment Planning and Product Design.* Journal of Chemical Information and Modeling, 2011. **51**(1): p. 181-194.

[2.11] Kroenlein, K., et al., *ThermoData Engine (TDE): Software Implementation of the Dynamic Data Evaluation Concept. 6. Dynamic Web-Based Data Dissemination through the NIST Web Thermo Tables.* Journal of Chemical Information and Modeling, 2011. **51**(6): p. 1506-1512.

[2.12] Diky, V., et al., *ThermoData Engine (TDE): Software Implementation of the Dynamic Data Evaluation Concept. 3. Binary Mixtures.* Journal of Chemical Information and Modeling, 2009. **49**(2): p. 503-517.

[2.13] Diky, V., et al., *ThermoData Engine (TDE): Software Implementation of the Dynamic Data Evaluation Concept. 4. Chemical Reactions.* Journal of Chemical Information and Modeling, 2009. **49**(12): p. 2883-2896.

[2.14] Diky, V., et al., *ThermoData Engine (TDE): Software Implementation of the Dynamic Data Evaluation Concept. 2. Equations of State on Demand and Dynamic Updates over the Web.* Journal of Chemical Information and Modeling, 2007. **47**(4): p. 1713-1725.

[2.15] Frenkel, M., et al., *ThermoData engine (TDE): Software Implementation of the Dynamic Data Evaluation Concept.* Journal of Chemical Information and Modeling, 2005. **45**(4): p. 816-838.

CHAPTER 3 - THERMODYNAMIC MODELLING: FROM PHASE EQUILIBRIA TO EQUATIONS OF STATE

Le pétrole et le gaz naturel sont des systèmes complexes dans lesquels les hydrocarbures sont produits avec de l'eau et différentes impuretés, telles que le dioxyde de carbone ou le sulfure d'hydrogène. Il est donc nécessaire de connaitre le comportement de ces fluides pour concevoir et optimiser les procédés de production et de traitement. Les diagrammes de phases permettent d'établir une « cartographie » du système en déterminant, par exemple, les compositions pour une température et une pression données. Ce chapitre présente dans un premier temps les équilibres entre phases. L'équilibre thermodynamique est défini par une enthalpie libre (ou énergie de Gibbs) minimum à une certaine température et pression. C'est dans ce cas qu'interviennent les modèles thermodynamiques, dont les équations d'état. Des équations d'états sont présentées dans une deuxième partie : les équations cubiques sont les plus utilisées dans l'industrie. Ces équations nécessitent de nombreux ajustements de paramètres pour représenter précisément les fluides pétroliers, dont les Les modèles ont évolué vers de meilleures représentations des *mélanges aqueux.* composés associatifs (eau, alcools, glycols) en tenant compte des différentes interactions entre les molécules, comme les liaisons hydrogène. L'équation d'état Cubic-Plus-Association (CPA), qui réunit une équation d'état cubique au terme associatif de Wertheim, est adaptée aux systèmes contenant des composés associatifs. Un autre modèle d'intérêt est un modèle de contribution de groupe Predictive Peng-Robinson (PPR78), qui évalue de façon prédictive les coefficients d'interaction binaire et permet donc de prédire les diagrammes de phase pour des systèmes d'intérêt sans réajustement des paramètres sur des données expérimentales.

3.1. INTRODUCTION

As seen in Chapter 1, multiphase flows are challenging for the oil and gas engineering, having a serious impact on production and transport. Water and impurities (carbon dioxide, hydrogen sulphide, nitrogen, helium...) are usually co-produced with oil and gas. It is also the case in CCS, even if the concentration and the type of impurities are different. Multiphase flows during transport influence the design of pipelines. It complicates the systems and affects their reliability by altering the performance characteristics (e.g. the pressure drop that determines the system's power requirements). Presence of water and acid gases during the transport increases the probability of pipeline corrosion and hydrates formation. To secure the transport, inhibitors (methanol, ethanol, ethylene glycol) are injected, and recovered at the end of the process. This supplementary aspect has also to be taken into account. Therefore, accurate phase diagrams, by showing the equilibrium conditions of different phases, have a great importance in the industry, being useful for the design of pipelines and for separation facilities (e.g. distillation). These diagrams can be predicted using thermodynamic modelling.

Models developed are based on Equations of State (EoS). Cubic equations of state, such as the Soave-Redlich-Kwong (SRK) Equation of State [3.1] and the Peng-Robinson (PR) EoS [3.2], are widely used in the industry for several years. Their drawback rests on an incorrect prediction of species forming hydrogen bonds, e.g. water and alcohols. Therefore, equations of state have been developed to describe more accurately their behaviour, taking into account hydrogen bonding. The Cubic-Plus-Association (CPA) EoS [3.3] is suitable for these systems. Another interesting model is the Predictive Peng-Robinson (PPR78) EoS [3.4]. It allows good predictions for natural gas systems (without water) by calculating a predictive temperature dependent binary interaction parameter. Both models are described in this chapter after a description of phase equilibria calculations.

3.2. PHASE EQUILIBRIA CALCULATIONS

3.2.1. Definition of Thermodynamic Equilibrium

For an isothermal and isobaric process, phase equilibrium is represented by Equation (3.1):

$$d_{T,P}G = 0 \tag{3.1}$$

Equation (3.1) is stable in the case of a single phase system and unstable in the case of a multiphase system.

The chemical potential μ is the macroscopic representation of the repulsive interactions of a molecule in a system and is related to the Gibbs free energy by:

$$\mu_{i} = \left(\frac{\partial G}{\partial N_{i}}\right)_{T,P,N_{j,j\neq i}}$$
(3.2)

For an isothermal and isobaric process, one obtains Equation (3.3):

$$\sum_{i=1}^{c} \mu_i dN_i = 0 \tag{3.3}$$

To recap, phase equilibrium is characterized by:

• Uniformity of the temperature in the system (isothermal process):

$$T_i^{phase \ 1} = T_i^{phase \ 2}$$

• Uniformity of the pressure (isobaric process):

$$P_i^{phase \ 1} = P_i^{phase \ 2}$$

• Uniformity of chemical potentials:

$$\mu_i^{phase \ 1} = \ \mu_i^{phase \ 2}$$

For a component i considered as an ideal gas at a temperature T, the chemical potential is defined by:

$$\left(\frac{\partial \mu_i^{id}}{\partial P}\right)_T = v_i^{id} = \frac{RT}{P}$$
(3.4)

By integrating Equation (3.4) between two pressures, one obtains:

$$\mu_i^{id}(T, P) = \mu_i^{id}(T, P_0) + RT ln \frac{P}{P_0}$$
(3.5)

For the same component i in any phase, the chemical potential is defined as:

$$\mu_i^{phase \,1}(T, P, x^{phase \,1}) = \mu_i^{id}(T, P_0) + RT ln \frac{f_i^{phase \,1}(T, P, x^{phase \,1})}{P_0}$$
(3.6)

where x is the composition of the component i in one phase and f is the fugacity. The fugacity depends on temperature, pressure and composition of the mixture. The fugacity is equivalent to a pressure and it represents the deviation to ideality. Equation (3.7) is a generalised version of Equation (3.6):

$$\mu_i^{phase \ 1}(T, P, x^{phase \ 1}) = \mu_i^{standard} + RTln \frac{f_i^{phase \ 1}(T, P, x^{phase \ 1})}{f_i^{standard}}$$
(3.7)

The equilibrium defined by Equation (3.3) can also be applied to fugacities:

$$f_i^{phase \ 1}(T, P, x^{phase \ 1}) = f_i^{phase \ 2}(T, P, x^{phase \ 2})$$
(3.8)

3.2.2. Vapour – Liquid Equilibrium

The vapour – liquid equilibrium is defined by the equality of fugacities at given temperature and pressure.

The equality of fugacities is expressed as follows:

$$f_i^{Liq}(T, P, x_i) = f_i^{Vap}(T, P, y_i)$$
(3.9)

Where

- *Liq*: liquid phase
- *Vap*: vapour phase
- *x*: composition of the component i in the liquid phase
- *y*: composition of the component i the vapour phase

Fugacities can be calculated through two methods: the gamma – phi and the phi – phi method [3.5].

3.2.2.1. The Gamma – Phi Approach

The gamma – phi approach uses a cubic equation of state for the vapour phase and activity coefficient model for the liquid fugacity.

• Calculation of the fugacity in the vapour phase

In the vapour phase, the fugacity is defined as follows:

$$f_i^{vap}(T, P, y_i) = \phi_i^{vap}(T, P, y_i). y_i. P$$
(3.10)

Where

• $\phi_i^{vap}(T, P, y_i)$ is the fugacity coefficient

 \circ y_i is the composition of the component i in the vapour phase.

The fugacity coefficient is defined in the same way as for the phi – phi method (*see* 3.2.2.2).

• Calculation of the fugacity in the liquid phase

The fugacity in the liquid phase for the component i is defined by Equation (3.11).

$$f_i^{Liq}(T, P, x_i) = \gamma_i^{Liq}(T, P, x_i) \cdot x_i \cdot f_i^{Liq, id}(T, P)$$
(3.11)

Where

- $\gamma_i^{Liq}(T, P, x_i)$ is the activity coefficient of the component i in the liquid phase
- $f_i^{Liq,id}(T, P)$ is the fugacity of the ideal liquid

The activity coefficient γ_i is related to the excess Gibbs energy.

$$ln(\gamma_i) = \frac{g_i^E(T, P, x_i)}{RT}$$
(3.12)

By defining the excess Gibbs energy, it is possible to define the activity coefficient. Several models exist to define the excess Gibbs energy. For example, Renon and Prausnitz [3.6] defined the NRTL (Non-Random Two-Liquid) model. It is based on the hypothesis of Wilson: the local concentration around a molecule i is different from the bulk concentration. This difference is due to the difference between the interaction energy of the central molecule i with the other molecules (same kind i and different kind j).

3.2.2.2. The Phi – Phi Approach

The phi – phi approach uses a cubic equation of state for both vapour and liquid phases. Then the equilibrium is given under the following form:

$$x_i \phi_i^{Liq}(T, P, x_i) = y_i \phi_i^{Vap}(T, P, y_i)$$
(3.13)

where φ_i is the fugacity coefficient. It is defined by Equation (3.14).

$$\phi_i(T, P) = \frac{f_i(T, P)}{P_i}$$
(3.14)

The fugacity coefficient can also be defined as a function of the residual Gibbs energy:

$$ln(\phi_i) = \left(\frac{\partial G_i^R}{\partial n_i}\right)_{T,P,n_{j\neq i}}$$
(3.15)

The residual Gibbs energy can be determined with an equation of state. The general expression for the residual Gibbs energy is given by Equation (3.16):

Ζ

$$\frac{G^R}{RT} = Z - 1 - \ln Z + \frac{1}{RT} \int_{\infty}^{V} \left(\frac{RT}{V} - P\right) dV$$
(3.16)

The compressibility factor Z is defined as follows:

$$=\frac{PV}{RT}$$

(3.17)

And *P* is defined by equation of states.

3.2.3. Cubic Equations of State

Besides the well known Van der Waals equation of state, its modified versions, the Soave – Redlich – Kwong (SRK) [3.1] and the Peng-Robinson (PR) [3.2] are the most commonly used in the industry (see Table 3.1).

Table 3.1: Classical cubic equations of state

Equations of state	Abbreviations	Expressions
Van der Waals	VdW	$P = \frac{RT}{v - b_i^{VdW}} - \frac{a_i^{VdW}(T)}{v}$
Soave-Redlich-Kwong	SRK	$P = \frac{RT}{v - b_i^{SRK}} - \frac{a_i^{SRK}(T)}{v(v + b_i^{SRK})}$
Peng-Robinson	PR	$P = \frac{RT}{v - b_i^{PR}} - \frac{a_i^{PR}(T)}{v(v + b_i^{PR}) + b_i^{PR}(v - b_i^{PR})}$

Parameters used in cubic equations of state are presented in Table 3.2.

Parameters	Names	Values	Units			
Р	Pressure	System parameter	Ра			
Т	Temperature	System parameter	K			
R	Ideal gas constant	8.314472	J.mol ⁻¹ .K ⁻¹			
v	Molar volume	System parameter	m ³ .mol ⁻¹			
b _i	Co-volume of the component i	See (3.20)	m ³ .mol ⁻¹			
a _i	Attractive parameter of the component i	See (3.18)	J.m ³ .mol ⁻²			

Table 3.2: Parameters used in the cubic equations of state.

Calculations of the energy parameter and the co-volume are developed below.

• Pure compounds

• Calculation of the attractive parameter

The attractive parameter for inert compounds is an adjustable constant for the VdW EoS, but it is temperature dependent in the SRK and PR EoS.

$$a_{i}(T) = a_{c,i} \left[1 + \kappa_{i} \left(1 - \sqrt{\frac{T}{T_{c,i}}} \right) \right]^{2}$$

$$(3.18)$$

With

$$a_{c,i} = \Omega_a \frac{R^2 T_{C,i}^2}{P_{C,i}}$$
(3.19)

Parameters of Equations (3.18) and (3.19) are given in Table 3.3.

Chapter 3 – Thermodynamic Modelling: from Phase Equilibria to Equations of State

Equations of state	Ω _a [3.7]	ĸ
SRK	$\frac{1}{9(2^{1/3} - 1)} \approx 0.42748$	$\kappa_i = 0.48508 + 1.551716\omega_i - 0.15613\omega_i^2$
		$if \ \omega_i \le 0.491$
DD	$\frac{40\eta_c + 8}{49 - 37\eta_c}$	$\kappa_i = 0.37464 + 1.54226\omega_i - 0.26992\omega_i^2$
PR	≈ 0.47236	$if \omega_i > 0.49$
	0.17200	$\kappa_i = 0.379642 + 1.48503\omega_i - 0.164423\omega_i^2$
		$+ 0.016666 \omega_i^3$

With $\eta_c = \left[1 + \sqrt[3]{4 - 2\sqrt{2}} + \sqrt[3]{4 + 2\sqrt{2}}\right]^{-1} \approx 0.253076587$ and ω the acentric factor

of the component *i*.

The alpha function $\alpha(T)$ has a consistent monotonous decrease with increasing temperatures. Some examples are given on Figure 3.1.

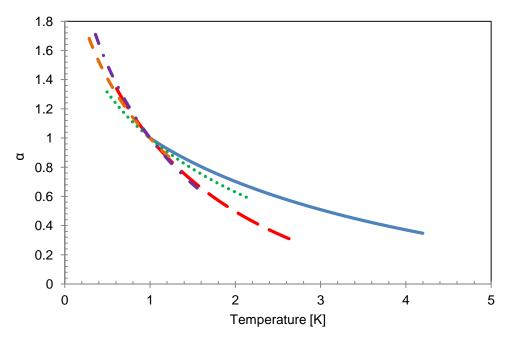


Figure 3.1: Variation of the alpha function for methane, _____ carbon dioxide, _____ methanol.

Since the alpha function is a quadratic function, there is a minimum before an increase with increasing temperatures. For all compounds considered, the minimum is located above 1 500 K, so far beyond the domain of current industrial applications.

• Calculation of the co-volume

The co-volume for inert compounds is also an adjustable constant for the VdW EoS. The expression for the SRK and PR EoS is given below:

$$b_i^{PR} = \Omega_b \frac{RT_{C,i}}{P_{C,i}}$$

(3.20)

(3.23)

Table 3.4: Parameters of the co-volume

Equations of state	$\Omega_{ m b}$ [3.7]
SRK	$\frac{2^{1/3} - 1}{3} \approx 0.08664$
PR	$\frac{\eta_c}{\eta_c + 3} \approx 0.077796$

• Classical mixing rules

The equations of state presented above can be used for mixture, but it is necessary to introduce mixing rules. The classical mixing rule (or Van der Waals mixing rule) is used in this work (Equations (3.21) and (3.23)).

$$a = \sum_{i} \sum_{j} x_{i} x_{j} a_{ij}$$
(3.21)

where

$$a_{ij} = \sqrt{a_i a_j} (1 - k_{ij})$$
(3.22)

and

$$b = \sum_{i} x_i b_i$$

where k_{ij} is the binary interaction parameter. It is usually or set to zero or equal to a constant, but can also be temperature dependent. Some correlations have already been adjusted for some binary systems (e.g. hydrocarbon mixtures [3.8]).

3.2.4. Vapour – Liquid – Liquid Equilibrium

The liquid-liquid equilibrium can be expressed in the same way as for the vapour-liquid equilibrium. For a vapour-liquid-liquid equilibrium (VLLE) there is an equilibrium between between two liquid phases *L* and *L'* and a vapour phase *V*. The mixture is characterized by its composition z_i , the liquid phases by the liquid composition x_i and x_i' and the vapour phase by the vapour composition y_i , where *i* is the considered compound. The material balance equations are given by Equations (3.24) and (3.25):

$$z_{i} = x_{i}L + x_{i}'L' + y_{i}V$$
(3.24)
$$1 = L + L' + V$$

The equilibrium relations between the compositions are:

$$\frac{y_i}{x_i} = \frac{\phi_i^L}{\phi_i^V}$$
(3.26)

$$\frac{y_i}{x_i'} = \frac{\phi_i^v}{\phi_i^V}$$
(3.27)

where ϕ is the fugacity coefficient of the component *i* in the phase *j*.

Furthermore, the phase compositions have to satisfy the normalization constraints:

$$\sum_{i} x_{i} = 1$$
(3.28)
$$\sum_{i} x_{i}' = 1$$
(3.29)
$$\sum_{i} y_{i} = 1$$

(3.30)

(3.25)

There are 3n+1 equations and 3n+5 variables (with n the total number of components in the mixture). So if the temperature and the pressure are fixed, the equilibrium composition can be found by an iterative procedure, using the three-phase flash algorithm.

3.2.5. Hydrate Phase

The hydrate phase is modelled using the solid solution of van der Waals and Platteeuw [3.9], as implemented by Parrish and Prausnitz [3.10]. The hydrate phase model is based on the thermodynamic equilibrium, which means equality of temperatures, pressures and fugacities. In the case of liquid water – vapour – hydrates three phases equilibrium, fugacities of each phase are then equal. The fugacity of water in the hydrate phase is expressed by Equation (3.31) [3.11]:

$$f_{w}^{H} = f_{w}^{\beta} exp\left(-\frac{\Delta \mu_{w}^{\beta-H}}{RT}\right)$$
(3.31)

where f^{H} refers to the fugacity of the hydrate lattice and f^{β} to the fugacity of the empty one. $\Delta \mu$ is the chemical potential difference of water between the empty lattice and the hydrate phase. It is given by the van der Waals and Platteuw model [3.9].

$$\Delta \mu_{w}^{\beta-H} = RT \sum_{m} \overline{\nu_{m}} ln \left(1 + \sum_{j} C_{mj} f_{j} \right)$$
(3.32)

where $\overline{v_m}$ is the number of cavities of type *m* per water molecule in the unit cell, f_j is the fugacity of the gas component *j* and C_{mj} the Langmuir constant. The Langmuir constants are temperature dependent and describe the potential of interaction between the encaged guest molecule and the water molecules around it. They can be defined with the following expression:

$$C_{mj}(T) = \frac{4\pi}{kT} \int_0^\infty exp\left(-\frac{w(r)}{kT}\right) r^2 dr$$

Boltzmann probability factor (3.33)

where k is the Boltzmann's constant and w(r) is the spherically symmetric cell potential in the cavity (with r the radial distance from the cavity centre). Figure 3.2 shows the shape of Boltzmann probability factor in function of r. The Boltzmann factor gives the probability to find a molecule somewhere between r_1 and r_2 . Most of the time, the gas molecule is located near the centre of the cavity, about 0.5 to 1 Å from the centre. Molecules presented on Figure 3.2 have bond length between 1 and 1.5 Å. The molecule is mainly rotating around the centre of the cavity [3.12].

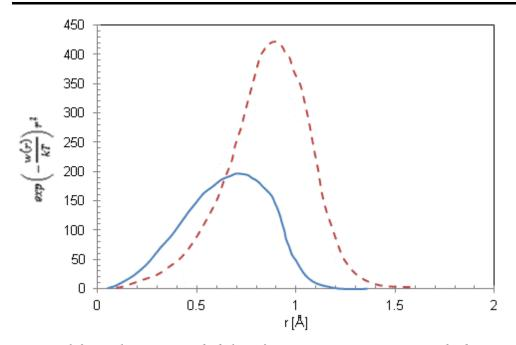


Figure 3.2: Boltzmann probability factor versus r. N_2 hydrate. $--C_2H_6$ hydrate. [3.12]

w(r) depends on the intermolecular potential function. First, the potential of interaction is based on Lennard-Jones model [3.13]: $\Gamma(r)$ is defined between a host molecule and a guest molecule. Figure 3.3 shows the shape of Lennard-Jones potential, the Kihara potential is deduced by translation.

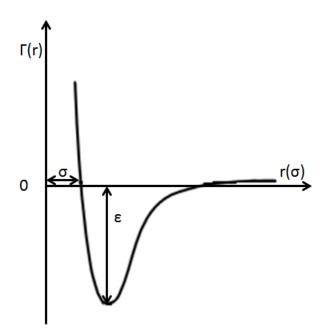


Figure 3.3: Shape of Lennard-Jones potential

Interactions between two particles are stronger when ε is deeper.

Here, the Kihara model [3.14] for spherical molecules has been used to calculate the potential functions, as described by McKoy and Sinanoglu [3.12]:

$$\Gamma(r) = \infty \qquad r \le 2a = a_G + a_H$$

$$\Gamma(r) = 4\varepsilon \left[\left(\frac{\sigma - 2a}{r - 2a} \right)^{12} - \left(\frac{\sigma - 2a}{r - 2a} \right)^6 \right] \quad r > 2a \qquad (3.34)$$

 ε is the Kihara energy, a_G the radius of the guest molecule, a_H the radius of the host molecule and σ the collision diameter (the distance where $\Gamma=0$).

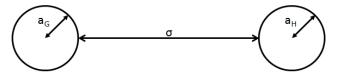


Figure 3.4: Schematic of the notation used in Kihara potential.

Kihara hard-core parameters *a* are given in the literature [3.10] and ε and σ are fitted to available experimental data of hydrate phase behaviour. These two parameters are defined in the thesis of Haghighi [3.15].

Then w(r) is calculated as the sum of the Kihara potential on all guest-water interactions in the cavity:

$$w(r) = 2z\varepsilon \left[\frac{\sigma^{12}}{R^{11}r} \left(\delta^{10} + \frac{a}{R} \delta^{11} \right) - \frac{\sigma^6}{R^5 r} \left(\delta^4 + \frac{a}{R} \delta^5 \right) \right]$$
(3.35)

with

$$\delta^{N} = \frac{1}{N} \left[\left(1 - \frac{r}{R} - \frac{a}{R} \right)^{-N} - \left(1 + \frac{r}{R} - \frac{a}{R} \right)^{-N} \right]$$
(3.36)

where Z is the number of water molecules in a cavity and R is the cavity radius. The fugacity of water in the empty hydrate lattice is expressed by Equation (3.37).

$$f_{w}^{\beta} = f_{w}^{I/L} exp\left(-\frac{\Delta \mu_{w}^{\beta-I/L}}{RT}\right)$$
(3.37)

Where f^{UL} refers to the fugacity of pure ice or liquid water and $\Delta \mu_w^{\beta - I/L}$ is the difference between the chemical potential of the empty hydrate lattice and the one of pure liquid water (or ice). It is given by Equation (3.38).

$$\frac{\Delta\mu_{w}^{\beta-I/L}}{RT} = \frac{\Delta\mu_{w}^{0}}{RT_{0}} - \int_{T_{0}}^{T} \frac{\Delta h_{w}^{\beta-I/L}}{RT^{2}} dT + \int_{P_{0}}^{P} \frac{\Delta\nu_{w}^{\beta-I/L}}{RT} dP$$
(3.38)

Where *h* is the molar enthalpy, *v* the molar volume, μ^{β} and μ^{UL} are respectively the chemical potential of the empty hydrate lattice and of pure liquid water (or ice). The subscript *0* refers to the triple point of water.

The difference in the enthalpy between the empty hydrate lattice and pure liquid water (or ice) is expressed as follows:

$$\Delta h_{w}^{\beta - I/L} = \Delta h_{w}^{0} + \int_{T_{0}}^{T} \Delta C_{pw}^{'} dT$$
(3.39)

Where C'_{pw} refers to the molar heat capacity (J.mol⁻¹.K⁻¹) and Δh^0 is the difference in the enthalpy between the empty hydrate lattice and pure liquid water (or ice) at the triple point.

Holder et al. [3.16] proposed the following expression for the heat capacity difference:

$$\Delta C'_{pw} = -37.32 + 0.179(T - T_0)$$
(3.40)

The reference properties for Equations (3.38) and (3.39) are given in Table 3.5.

Properties	Units	Structure I	Structure II	References
${\bigtriangleup \mu_w^0}$	J.mol ⁻¹	1297	937	[3.17]
Δh_w^0	J.mol ⁻¹	1389	1025	[3.17]
Δv_w	cm ³ .mol ⁻¹	3.0	3.4	[3.10]

Table 3.5: Reference properties for structures I and II hydrates

3.3. INTRODUCTION TO THE CPA EQUATION OF STATE

As explained in 3.2.3, classical equations of state are widely used in the industry. But these EoS do not take into account especially associative molecules (water, alcohols and glycols), and predictions for mixtures containing hydrogen bonding compounds can be inaccurate without readjustment of equations parameters (attractive parameter, covolume, parameter κ_i and binary interaction parameter). Therefore, new kind of equations of state has been developed, trying to better represent associative compounds. In 1995, Kontogeorgis et al. [3.3] combined a cubic equation of state (SRK EoS) with the attractive term of the Wertheim's theory [3.18-3.21]. The cubic equation of state takes into account the physical interactions (attractive or repulsive forces) and the siteto-site attraction for associating fluids. In this work, the SRK equation of state is replaced by the Peng-Robinson (PR) EoS [3.2], justified by its better predictions for liquid density and in the critical region [3.22]. The PR – CPA EoS is expressed here, in term of pressure (Equation (3.41)).

$$P = \frac{RT}{v - b_i^{PR}} - \frac{a_i(T)}{v(v + b_i^{PR}) + b_i^{PR}(v - b_i^{PR})} - \frac{1}{2} \frac{RT}{v} \left(1 + \rho \frac{\partial ln(g)}{\partial \rho}\right) \sum_{i=1}^N x_i \sum_{A_i} (1 - X^{A_i})$$
(3.41)

PR EoS parameters have already been defined in *3.2.3* for non associating compounds and the ones of the Wertheim's term are given in Table 3.6 and developed later.

Parameters	Names	Values	Units
Р	Pressure	System parameter	Pa
Т	Temperature	System parameter	K
R	Ideal gas constant	8.314472	J.mol ⁻¹ .K ⁻¹
V	Molar volume	System parameter	m ³ .mol ⁻¹
b _i	Co-volume of the component i	See (3.20)	m ³ .mol ⁻¹
a _i	Attractive parameter of the component i	See (3.18)	J.m ³ .mol ⁻²
ρ	Density	System parameter	-
Xi	Mole fraction of the component i	System parameter	-
X ^{Ai}	Mole fraction of the component i not	See (3.42)	-
	bonded to the site A		

Table 3.6: Parameters used in the PR-CPA EoS.

3.3.1. Hydrogen bonds

The association term in the CPA EoS represents hydrogen bonding by taking into account a specific site-site interaction. Molecules are represented as spheres. An example of spherical segments with one associating site A is shown on Figure 3.5.

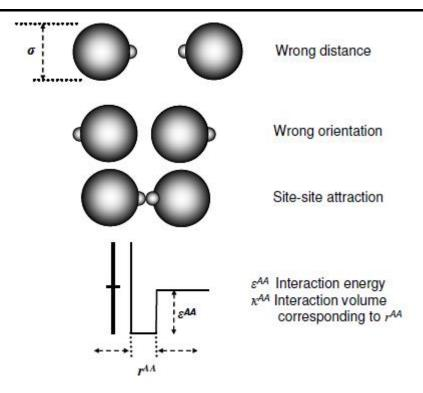


Figure 3.5: Illustration of site-to-site distance and orientation and square-well potential **[3.15]**.

The associating sites are modeled as square-well sites [3.3] and AA-bonded dimer is formed only when both distance and orientation are favourable. ε^{AA} is the association energy and corresponds the well depth, while κ^{AA} is the association volume and corresponds to the well width.

3.3.2. Fraction of Non-bonded Associating Molecules X^A

The association term from Wertheim's theory is the one also used in SAFT EoS. It takes into account the hydrogen bonding between associating and cross-associating compounds. It is assumed that the activity of each bonding site is independent of other bonding sites of the same molecule. Moreover, one site on a molecule cannot bond simultaneously to two sites on a different molecule and there is no double bonding between two molecules. The form of the association term is derived by Michelsen and Hendriks [3.23].

In the association term, X^{A_i} is the mole fraction of sites *A* on molecule *i* that do not form bonds with other active sites *B* on molecules *j*. It is related to the association strength $\Delta^{A_iB_j}$ and the fractions X^B of all other kind of association sites *B* by Equation (3.42): Chapter 3 – Thermodynamic Modelling: from Phase Equilibria to Equations of State

$$X^{A_i} = \frac{1}{1 + \rho \sum_j n_j \sum_{B_i} X^{B_i} \Delta^{A_i B_i}}$$
(3.42)

where ρ is the molar density of the fluid and x_j is the mole fraction of substance *j*. Both X^{A_i} and $\Delta^{A_iB_j}$ depend on the structure of the molecule and the number and type of sites. The association strength between site *A* on molecule *i* and site *B* on molecule *j* is given by Equation (3.43).

$$\Delta^{A_i B_i} = g(d) \left[exp\left(\frac{\varepsilon^{AB}}{RT}\right) - 1 \right] \beta^{A_i B_i} b$$
(3.43)

where g(d) is the radial distribution function, *b* is the co-volume parameter from the cubic part of the model, β and ε are respectively the association energy and volume parameters of CPA. These two last parameters are adjustable.

The radial distribution is defined as:

$$g(d) = \frac{2 - \eta}{2(1 - \eta)^3}$$
(3.44)

Equation (3.44) is a derived function of Carnahan-Starling EoS [3.24].

Kontogeorgis et al. (1999) [3.3] proposed a simplified expression of the radial distribution function $g(d)^{simpl}$ that is used in the PR-CPA EoS:

$$g(d)^{simp} = \frac{1}{1 - 1.9\eta}$$
(3.45)

where η is the reduced fluid density given as:

$$\eta = \frac{1}{4}b\rho = \frac{b}{4\nu}$$
(3.46)

where ρ is the fluid density and the co-volume parameter, *b*, is assumed to be temperature independent, in agreement with most published equations of state.

As seen in Equation (3.42), the association term depends on the choice of association schemes (number and type of association sites). Huang and Radosz [3.25] have classified eight different association schemes, presented in Table 3.7.

Species		Rigorous type	Assigned type			
Acid	- с он о	1	1			
Alkanol	— о. сн	3B	2B			
Water	^в :Ö:Нс Нр	4C	3B			
Tertiary	— Ñ	1	Non self-associating			
Amines Secondary	<u>n</u> H B	2B	2B			
Primary	— й:не Н.	3B	3B			
Ammonia	_⊐ ∧ Н∙№ Нв Йс	4B	3B			

Chapter 3 – Thermodynamic Modelling: from Phase Equilibria to Equations of State

Table 3.7: Association schemes for associating components [3.25]

In the three-site (3B) association scheme, sites A and B correspond to oxygen pairs and the site C to a hydrogen atom. The four-site (4C) association scheme has two proton donors and two proton acceptors per molecule.

The 4C and the 3B association schemes have been respectively applied for water and alcohols. Solvation is accounted for carbon dioxide. It is modelled as a non-associating compound, but it can cross-associate with water and alcohols (Figure 3.6).

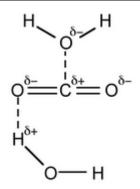


Figure 3.6: Water solvation of carbon dioxide [3.26].

3.3.3. The CPA – PR Model Applied for Mixtures

The classical mixing rules as explained in 3.2.3 have been used in this work. To calculate the association strength $\Delta^{A_iB_j}$, it is necessary to calculate the association energy and volume parameters. There are calculated using combining rules. Various combining rules have been investigated [3.27]. Derawi et al. [3.28] showed that between all these rules, the CR-1 and the ECR (Elliott rule) combining rules had physical explanations: the arithmetic mean of the cross-association energy $\varepsilon^{A_iB_j}$ is proportional to the enthalpy of hydrogen bonding while the geometric mean of the cross-association volume $\beta^{A_iB_j}$ is related to the cross-entropy of the hydrogen bonding. Both combining rules give similar results, but CR-1 is the only choice for heavy alcohol-water systems [3.29]. Since these systems are considered in this work, the CR-1 combining rule has been employed (Equations (3.47) and (3.48)).

$$\varepsilon^{A_i B_j} = \frac{\varepsilon^{A_i B_i} + \varepsilon^{A_j B_j}}{2}$$

$$\beta^{A_i B_j} = \sqrt{\beta^{A_i B_i} \beta^{A_j B_j}}$$
(3.47)
(3.48)

The modified combining rule mCR-1 is applied for carbon dioxide with water and alcohols. The association energy has been taken from the literature [3.30]. The values for CO_2 -H₂O and CO_2 -alcohol mixtures are respectively -14 200 J/mol and -12 380 J/mol. The volume parameter has been fitted to experimental data.

3.4. INTRODUCTION TO THE PPR78 MODEL

From 2004, Jaubert et al. [3.4] develop a predictive method to estimate the temperature dependent binary interaction parameters $k_{ij}(T)$, through a group contribution method, based on Abdoul et al. work [3.31]. This new model was called PPR78 EoS, for predictive Peng-Robinson EoS.

In their work, the binary interaction parameter k_{ij} is temperature dependent. It is commonly assumed that temperature has an effect on k_{ij} . For light alkanes and CO₂alkanes systems, the temperature dependence is quadratic with respect to 1/T [3.32]. The example of the methane-propane system is given on Figure 3.7. Two other systems are also presented: the pentane-toluene system, which has a similar volatility at low pressures, and an asymmetric system toluene-*n*-dodecane (very different volatility). For these two systems, the trend is not quadratic anymore, but the temperature dependence of the k_{ij} parameter is confirmed.

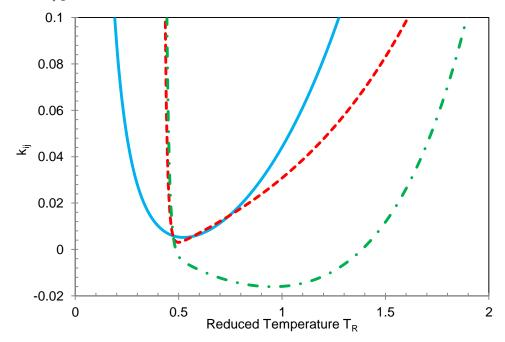


Figure 3.7: Temperature dependence of the kij parameter. — Methane-propane system. — Toluene-dodecane system. T_R is the reduced temperature of propane and toluene. k_{ij} calculated with Equation (3.49)

The binary interaction parameter defined by Qian et al. [3.33] can be calculated for any systems containing the groups presented in Table 3.8.

Families	Groups	References	
	CH ₃		
	CH_2		
Alkanes	СН	[3.4]	
	CH_4		
	C_2H_6		
	CH _{aro}		
Aromatics	C_{aro}	[3.34]	
	C_{fused} aromatic rings		
Napthenics	CH _{2,cyclic}	[3.35]	
-	CH_{cyclic} or C_{cyclic}		
	C_2H_4		
Alkenes	CH _{2,alk} or CH _{alk}	[3.36]	
	C_{alk}		
	$CH_{cyclic,alk}$ or $C_{cyclic,alk}$		
	CO_2	[3.37]	
	N_2	[3.38]	
Inert gases	H_2S	[3.39]	
	SH	[3.40, 3.41]	
	H_2	[3.42]	
Water	H ₂ O	[3.33]	

Chapter 3 – Thermodynamic Modelling: from Phase Equilibria to Equations of State

The binary interaction parameter is given by Equation (3.49).

$$k_{ij}(T) = \frac{-\frac{1}{2} \times Sum_{PPR78} - \left(\frac{\sqrt{\alpha_i(T)}}{b_i} - \frac{\sqrt{\alpha_j(T)}}{b_j}\right)^2}{2\frac{\sqrt{\alpha_i(T)\alpha_j(T)}}{b_i b_j}}$$

With

$$Sum_{PPR78} = \sum_{k=1}^{Ng} \sum_{l=1}^{Ng} (\alpha_{ik} - \alpha_{jk}) (\alpha_{il} - \alpha_{jl}) A_{kl} \left(\frac{298.15}{T}\right)^{\left(\frac{B_{kl}}{A_{kl}} - 1\right)}$$
(3.50)

(3.49)

Where

$$\alpha_{ik} = \frac{number of group k in molecule i}{total number of groups in molecule i}$$

and A_{kl} and B_{kl} are group interaction parameters reported in the last manuscript of Qian et al. (2013) [3.33].

To adjust their parameters, Jaubert et al. defined the objective function by the following equation:

$$F_{obj} = \frac{F_{obj,bubble} + F_{obj,dew} + F_{obj,crit.comp} + F_{obj,crit.pressure}}{n_{bubble} + n_{dew} + n_{crit} + n_{crit}}$$

(3.51)

with

$$F_{obj,bubble} = 100 \sum_{i=1}^{n_{bubble}} 0.5 \left(\frac{|x_{1,exp} - x_{1,calc}|}{x_{1,exp}} + \frac{|x_{2,exp} - x_{2,calc}|}{x_{2,exp}} \right)_{i}$$

$$F_{obj,dew} = 100 \sum_{i=1}^{n_{dew}} 0.5 \left(\frac{|y_{1,exp} - y_{1,calc}|}{y_{1,exp}} + \frac{|y_{2,exp} - y_{2,calc}|}{y_{2,exp}} \right)_{i}$$

$$F_{obj,crit.comp} = 100 \sum_{i=1}^{n_{crit}} 0.5 \left(\frac{|x_{c1,exp} - x_{c1,calc}|}{x_{c1,exp}} + \frac{|x_{c2,exp} - x_{c2,calc}|}{x_{c2,exp}} \right)_{i}$$

$$F_{obj,crit.pressure} = 100 \sum_{i=1}^{n_{crit}} 0.5 \left(\frac{|P_{cm,exp} - P_{cm,calc}|}{P_{cm,exp}} \right)_{i}$$

where n_{bubble} , n_{dew} and n_{crit} are the number of bubble points, dew points and mixture critical points. P_{Cm} is the binary critical pressure. Later on, they also took into account mixing enthalpies and heats of mixing in terms of temperature effect [3.43]:

$$\overline{\Delta T_h} = \frac{1}{n_h} \sum_{i=1}^{n_h} (\Delta T_h)_i$$
(3.52)

Where

$$\Delta T_h = \frac{\Delta h^M}{z_1 c_{p,pure\ 1} + z_2 c_{p,pure\ 2} + c_p^M}$$
(3.53)

Parameters A_{kl} and B_{kl} are presented in Table 3.9.

Table 3.9: Group parameters in the PPR78 EoS. Green: parameters available. Red: no parameters

H ₂		'	'	,			`						'				'	'			0
CH _{cycloskenic} /C _{cycloskenic}			,	,								,	,			,		,		0	$\begin{array}{ll} A_{19,21}=621.4 & A_{20,21}=460.8 \\ B_{19,21}=873.6 & B_{20,21}=2167 \end{array}$
Cakenic																	-		0	A ₁₅₋₂₀ = 23.68 B ₁₅₋₂₀ = 87.50	
CH _{2, altenio} /CH _{altenic}																	-	0		$A_{18,20} = 14.07 \\ B_{18,20} = -12.35$	$\begin{array}{l} A_{18,21}=175.7\\ B_{18,21}=373.0 \end{array}$
C ₂ H₄																	0	$A_{17,18} = 14.76$ $B_{17,18} = 11.32$	A ₁₇₋₁₉ = -518.2 B ₁₇₋₁₉ = 6815	A ₁₇₋₂₀ = -98.83 B ₁₇₋₂₀ = 1809	$\begin{array}{l} A_{17,21}=151.3 \\ B_{17,21}=165.1 \\ B_{16,21}=165.1 \\ \end{array} \begin{array}{l} A_{16,21}=175.7 \\ B_{16,21}=373.0 \end{array}$
H ₂ O																0	$A_{16-17} = 1650$ $B_{16-17} = 1661$	A ₁₆₋₁₈ = 2243 B ₁₆₋₁₈ = 5199	NA	NA	$A_{16,21} = 830.8$ $B_{16,21} = -137.9$
HS															0	$A_{15,16} = 30.88 \\ B_{15,16} = -113.6$	NA	NA	NA	NA	NA
H ₂ S														0	$A_{14,15} = -157.8$ $B_{14,15} = 153.7$	$A_{14-16} = 603.9$ $B_{14-16} = 599.1$	VN	VN	NA	NA	$\begin{array}{l} A_{14,21}=145.8\\ B_{14,21}=823.5 \end{array}$
N ₂				-									0	$A_{13,14} = 319.5$ $B_{13,14} = 550.1$	MA	$A_{13,16} = 2574$ $B_{13,16} = 5490$	$A_{13,17} = 45.30$ $B_{13,17} = 92.65$	A _{13.18} = 59.71 B _{13.18} = 227.2	A ₁₃₋₁₉ = 541.5 B ₁₃₋₁₉ = 94.71	NA	$\begin{array}{l} A_{13,21}=65,20 \\ B_{13,21}=70,10 \\ B_{14,21}=70,10 \\ \end{array} \begin{array}{l} A_{14,21}=145,8 \\ B_{14,21}=823,5 \end{array}$
CO ₂			,									0	$A_{12,13} = 95.05$ $B_{12,13} = 255.6$	$A_{12,14} = 134.9$ $B_{12,14} = 201.4$	MA	$A_{12,16} = 559.3 \\ B_{12,16} = 277.9$	$A_{12,17} = 73.09$ $B_{12,17} = 106.7$	$A_{12,18} = 60.74$ $B_{12,18} = 183.9$	A _{12,19} = 74.81 B _{12,19} = 266.6	A _{12.20} = 87.85 B _{12.20} = 66.91	$\begin{array}{l} A_{12,21}=265.9\\ B_{12,21}=268.3 \end{array}$
Chcyclic /C _{cycle}			,	,							0	$A_{11-12} = 216.2 \\ B_{11-12} = -132.8$	A ₁₁₋₁₃ = 331.5 B ₁₁₋₁₃ = 389.8	$A_{11,14} = 71.37$ $B_{11-14} = -127.7$	$A_{11,15} = 463.2$ $B_{11,15} = -337.7$	$A_{11,16} = 244.0 \\ B_{11,16} = -60.39$	$A_{11,17} = 297.2$ $B_{11,17} = -647.2$	A _{11.18} = 260.1 B _{11.18} = 134.9	NA	A ₁₁₋₂₀ = 151.3 B ₁₁₋₂₀ = 2.745	$\begin{array}{c} A_{11,21}=.51.82\\ B_{11,21}=34.31 \end{array}$
CH _{2,eyclic}										0	$A_{10-11} = 139.0$ $B_{10-11} = 35.69$	$A_{10-12} = 144.1$ $B_{10-12} = 354.1$	A ₁₀₋₁₃ = 179.5 B ₁₀₋₁₃ = 546.6	$A_{10-14} = 117.4$ $B_{10-14} = 166.4$	$A_{10-15} = 493.1$ $B_{10-15} = 832.1$	$A_{10-16} = 4211 B_{10-16} = 13031 B_{10-16} =$	A ₁₀₋₁₇ = 35.34 B ₁₀₋₁₇ = 52.50 E	A ₁₀₋₁₈ = -15.44 B ₁₀₋₁₈ = 24.36	A ₁₀₋₁₉ = 159.6 B ₁₀₋₁₉ = 140.7	A ₁₀₋₂₀ = 31.91 B ₁₀₋₂₀ = 69.32	$\begin{array}{l} A_{10,21}=236.1 \\ B_{10,21}=192.5 \\ B_{11,21}=34.31 \end{array}$
Cfused aromatic rings			,						0	$A_{9-10} = 140.7$ $B_{9-10} = 277.6$	A ₉₋₁₁ = -99.17 B ₉₋₁₁ = -193.5	A ₉₋₁₂ = 331.1 B ₉₋₁₂ = 276.6	$A_{9-13} = 702.4$ $B_{9-13} = 1889$	$A_{9,14} = 9.608$ $B_{9,14} = -36.72$	A ₉₋₁₅ = 1002 B ₉₋₁₅ = -736.4	A ₉₋₁₆ = 1340 B ₉₋₁₆ = -65.88 E	A ₉₋₁₇ = 209.7 B ₉₋₁₇ = 3819	A ₉₋₁₈ = 669.8 / B ₉₋₁₈ = 589.5	NA	NA	$A_{9,21} = 602.9$ $B_{9,21} = 1463$
Caro								0	A ₆₉ = -328.0 B ₈₉ = -569.3	$A_{B-10} = 37.40$ $B_{B-10} = 53.53$	$A_{B-11} = -99.17$ $B_{B-11} = -193.5$	$A_{B-12} = 154.4$ $B_{B-12} = 374.4$	$A_{B-13} = 343.8$ $B_{B-13} = 1712$	$A_{B-14} = 9.608$ $B_{B-14} = -36.72$	$A_{0-15} = 1002$ $B_{0-15} = -736.4$	A ₈₋₁₆ = 543.5 B ₈₋₁₆ = 411.8	$A_{B,17} = 97.80$ $B_{B,17} = 67.94$	$A_{B,18} = -48.38$ $B_{B,18} = 27.97$	A ₈₋₁₉ = 343.1 B ₈₋₁₉ = 880.2	A ₆₋₂₀ = 242.9 B ₆₋₂₀ = -7.206	$A_{6:21} = 400.1$ $B_{6:21} = 1201$
CH _{are}			,				0	A ₇₈ = -16.47 B ₇₈ = 16.47	A ₇₉ = 52.50 B ₇₉ = 251.2	$A_{7-10} = 28.82$ $B_{7-10} = 65.54$	$A_{7-11} = 129.0$ $B_{7-11} = 36.72$	$A_{7-12} = 98.48$ $B_{7-12} = 253.6$	$A_{7-13} = 185.3$ $B_{7-13} = 490.7$	$A_{7.14} = 21.28$ $B_{7.14} = 6.177$	A ₇₋₁₅ = 277.6 B ₇₋₁₅ = 449.5	$A_{7-16} = 2268$ $B_{7-16} = 6218$	$A_{7,17} = 25.74$ $B_{7,17} = 78.92$	A _{7.18} = 9.951 B _{7.18} = 19.90	$A_{7,19} = -16.47$ $B_{7,19} = 61.42$	A _{7.20} = 3.775 B _{7.20} = 1.716	$A_{7,21} = 288.9$ $B_{7,21} = 189.1$
C ₂ H ₆						0	$A_{67} = 41.18$ $B_{67} = 50.79$	A ₆₈ = 67.94 B ₆₈ = 210.7	NA	$A_{6-10} = 12.70$ $B_{6-10} = 73.43$	$A_{6-11} = 118.0$ $B_{6-11} = -212.8$	$A_{6-12} = 136.2$ $B_{6-12} = 235.7$	$A_{6-13} = 61.59$ $B_{6-13} = 84.92$	$A_{6:14} = 157.2$ $B_{6:14} = 217.1$	NA	$A_{6-16} = 2333$ $B_{6-16} = 5147$	$A_{6,17} = 7.549$ $B_{6,17} = 20.93$	$A_{6,18} = 26.77$ $B_{6,18} = -5.147$	NA	NA	$A_{6,21} = 137.6$ $B_{6,21} = 150.0$
CH4					0	A ₅₆ = 9.951 B ₅₆ = 13.73	$A_{57} = 67.26$ $B_{57} = 167.5$	A ₅₈ = 106.7 B ₅₈ = 190.8	A ₅₉ = 249.1 B ₅₉ = 408.3	A _{S-10} = 33.97 B _{S-10} = 5.490	A ₅₋₁₁ = 188.0 B ₅₋₁₁ = 473.9	$A_{5-12} = 134.9$ $B_{5-12} = 219.3$	A ₅₋₁₃ = 30.88 B ₅₋₁₃ = 37.06	$A_{S-14} = 181.9$ $B_{S-14} = 304.0$	$A_{S-1S} = 701.7$ $B_{S-1S} = 1318$	$A_{5-16} = 2265$ $B_{5-16} = 4722$	$A_{5,17} = 19.22$ $B_{5,17} = 33.29$	A ₅₋₁₈ = 48.73 B ₅₋₁₈ = 68.29	NA	NA	A _{5.21} = 156.1 B _{5.21} = 92.99
o				0	A ₄₅ = 309.5 B ₄₅ = 35.69	A ₄₆ = 388.1 B ₄₆ = -224.8	$A_{47} = 170.5$ $B_{47} = 284.1$	A ₄₈ = 128.3 B ₄₈ = 189.1	NA	$A_{4-10} = 208.6$ $B_{4-10} = 294.4$	$A_{4-11} = 25.05$ $B_{4-11} = 81.33$	$A_{4-12} = 377.5$ $B_{4-12} = 162.7$	$A_{4-13} = 341.8$ $B_{4-13} = 635.2$	$A_{4-14} = 330.8$ $B_{4-14} = -297.2$	$A_{4-15} = 685.9$ $B_{4-15} = 1547$	NA	$A_{4-17} = 366.8$ $B_{4-17} = -219.3$	$A_{4-18} = 181.2$ $B_{4-18} = 419.0$	NA	NA	$A_{4,21} = 548.3$ $B_{4,21} = 2343$
ы			0	$A_{34} = -86.13$ $B_{34} = 85.10$	A ₃₅ = 131.4 B ₃₅ = 157.5	A ₃₆ = 156.1 B ₃₆ = 96.77	$A_{37} = 56.62$ $B_{37} = 129.7$	A ₃₈ = 48.73 B ₃₈ = -89.22	NA	A ₃₋₁₀ = 73.09 B ₃₋₁₀ = 71.37	$A_{3-11} = -120.8$ $B_{3-11} = 18.53$	A ₃₋₁₂ = 191.8 A ₃₋₁₂ = 380.9	A ₃₋₁₃ = 383.6 A ₃₋₁₃ = 375.4 I	A ₃₋₁₄ = 192.5 B ₃₋₁₄ = 562.8 E	$A_{3-15} = 374.0$ $B_{3-15} = 520.9$	A ₃₋₁₆ = 971.4 B ₃₋₁₆ = 567.6	A ₃₋₁₇ = 147.9 B ₃₋₁₇ = -55.59 E	A ₃₋₁₈ = 84.76 B ₃₋₁₈ = 193.2	A ₃₋₁₉ = 91.62 B ₃₋₁₉ = 54.90	NA	$A_{3,21} = 326.0 B_{3,21} = 287.9$
CH ₂		0	$A_{23} = 39.05$ $B_{23} = 41.59$	$A_{24} = 134.5$ $B_{24} = 183.9$	A ₂₅ = 37.75 B ₂₅ = 74.81	A ₂₆ = 29.85 B ₂₆ = 65.88	$A_{27} = 25.05$ $B_{27} = 64.51$	$A_{28} = 5.147$ $B_{28} = -7.549$	A ₂₉ = -17.84 B ₂₉ = -4.118	$A_{2-10} = 8.579$ $B_{2-10} = 27.79$	$A_{2-11} = 63.48$ $B_{2-11} = -74.46$	$A_{2:12} = 141.4$ $B_{2:12} = 237.1$	$A_{2,13} = 83.73$ $B_{2,13} = 188.7$	$A_{2.14} = 136.6$ $B_{2.14} = 124.6$	$A_{2.15} = 439.9$ $B_{2.15} = 504.8$	$A_{2.16} = 4324$ $B_{2.16} = 12126$	$A_{2.17} = 59.71$ $B_{2.17} = 82.35$	A _{2.18} = 9.608 B _{2.18} = 50.79	$A_{2,19} = 64.85$ $B_{2,19} = 51.82$	A _{2.20} = 34.31 B _{2.20} = 51.13	$\begin{array}{c} A_{2,21}=155.4\\ B_{2,21}=240.9 \end{array}$
CH ₃	0	$A_{12} = 65.54$ $B_{12} = 105.7$	$A_{13} = 214.9$ $B_{13} = 294.9$	A ₁₄ = 431.6 B ₁₄ = 575.0	A ₁₅ = 28.48 B ₁₅ = 20.25	A ₁₆ = 3.775 B ₁₆ = 8.922	$A_{17} = 98.83$ $B_{17} = 136.2$	$A_{18} = 103.60$ $B_{18} = 103.60$	$A_{19} = 624.9$ $B_{19} = 774.10$	$A_{1-10} = 43.58$ $B_{1-10} = 60.05$	$A_{1-11} = 293.4$ $B_{1-11} = 170.9$	$A_{1-12} = 144.8$ $B_{1-12} = 401.5$	A ₁₋₁₃ = 38.09 B ₁₋₁₃ = 88.19	$A_{1.14} = 159.6$ $B_{1.14} = 227.8$	A ₁₋₁₅ = 789.6 B ₁₋₁₅ = 1829	$A_{1-16} = 3557$ $B_{1-16} = 11195$	A ₁₋₁₇ = 7.892 B ₁₋₁₇ = 35.00	A _{1.18} = 48.73 B _{1.18} = 44.27	$A_{1.19} = 102.6$ $B_{1.19} = 260.1$	A _{1.20} = 47.01 B _{1.20} = 169.5	$A_{1,21} = 174.0$ $B_{1,21} = 239.5$
	CH ₃	CH ₂	Ю	U	CH4	C ₂ H ₆	CH _{aro}	Caro	Crused aromatic rings	CH _{2,eycle}	CH _{cycle} /C _{cycle}	CO ₂	N_2	H2S	ΗS	H ₂ O	C ₂ H4	CH _{2,akenic} /CH _{akenic}	Calkenic	CH _{cycloakenic} /C _{cycloakenic}	H2

CONCLUSION

Two thermodynamic approaches enable to describe phase equilibrium: the symmetric and dissymmetric approaches. In both cases, it is necessary to select an equation of state. Among all equations already defined, two of them have been taken on: the CPA and the PPR78 EoS. The first one is suitable for associating compounds and the second one has a predictive feature. Considering the advantages of a predictive model and the good results obtained by Jaubert and co-workers, it has been decided to include their group contribution approach to the CPA EoS.

REFERENCES

[3.1] Soave, G., *Equilibrium Constants from a Modified Redlich-Kwong Equation of State*. Chemical Engineering Science, 1972. **27**(6): p. 1197-&.

[3.2] Peng, D. and D.B. Robinson, *New 2-Constant Equation of State*. Industrial & Engineering Chemistry Fundamentals, 1976. **15**(1): p. 59-64.

[3.3] Kontogeorgis, G.M., et al., *An Equation of State for Associating Fluids*. Industrial & Engineering Chemistry Research, 1996. **35**(11): p. 4310-4318.

[3.4] Jaubert, J.N. and F. Mutelet, *VLE Predictions with the Peng-Robinson Equation of State and Temperature Dependent k(ij) Calculated through a Group Contribution Method.* Fluid Phase Equilibria, 2004. **224**(2): p. 285-304.

[3.5] Michelsen, M.L. and J.M. Mollerup, eds. *Thermodynamic Models: Fundamentals & Computational Aspects*. second ed. 2007, Tie-Line Publications.

[3.6] Renon, H. and Prausnit.Jm, *Local Compositions in Thermodynamic Excess Functions for Liquid Mixtures*. AIChE Journal, 1968. **14**(1): p. 135-&.

[3.7] Ji, W.R. and D.A. Lempe, A Systematic Study of Cubic Three-Parameter Equations of State for Deriving a Structurally Optimized PVT Relation. Fluid Phase Equilibria, 1998. **147**(1-2): p. 85-103.

[3.8] Gao, G.H., et al., A Simple Correlation to Evaluate Binary Interaction Parameters of the Peng-Robinson Equation of State - Binary Light-Hydrocarbon Systems. Fluid Phase Equilibria, 1992. **74**: p. 85-93.

[3.9] Van der Waals, J.H. and J.C. Platteeuw, Clathrate Solutions, ed. A.C. Phys. Vol. 2. 1959.

[3.10] Parrish, W.R. and Prausnit.Jm, *Dissociation Pressures of Gas Hydrates Formed by Gas-Mixtures*. Industrial & Engineering Chemistry Process Design and Development, 1972. **11**(1): p. 26-&.

[3.11] Anderson, F.E. and J.M. Prausnitz, *Inhibition of Gas Hydrates by Methanol*. AIChE Journal, 1986. **32**(8): p. 1321-1333.

[3.12] McKoy, V. and O. Sinanoglu, *Theory of Dissociation Pressures of Some Gas Hydrates*. Journal of Chemical Physics, 1963. **38**(12): p. 2946-&.

[3.13] Lennard-Jones, J.E. and A.F. Devonshire, *Critical Phenomena in Gases - I.* Proceedings of the Royal Society of London Series a-Mathematical and Physical Sciences, 1937. **163**(A912): p. 0053-0070.

[3.14] Kihara, T., Virial Coefficients and Models of Molecules in Gases. Reviews of Modern Physics, 1953. 25(4): p. 831-843.

[3.15] Haghighi, H., Phase Equilibria Modelling of Petroleum Reservoir Fluids Containing Water, Hydrate Inhibitors and Electrolyte Solutions, in Institute of Petroleum Engineering. October 2009, Heriot-Watt University: Edinburgh.

[3.16] Holder, G.D., G. Corbin, and K.D. Papadopoulos, *Thermodynamic and Molecular-Properties of Gas Hydrates from Mixtures Containing Methane, Argon, and Krypton.* Industrial & Engineering Chemistry Fundamentals, 1980. **19**(3): p. 282-286.

[3.17] Dharmawardhana, P.B., W.R. Parrish, and E.D. Sloan, *Experimental Thermodynamic Parameters for the Prediction of Natural-Gas Hydrate Dissociation Conditions*. Industrial & Engineering Chemistry Fundamentals, 1980. **19**(4): p. 410-414.

[3.18] Wertheim, M.S., *Fluids with Highly Directional Attractive Forces .1. Statistical Thermodynamics.* Journal of Statistical Physics, 1984. **35**(1-2): p. 19-34.

[3.19] Wertheim, M.S., *Fluids with Highly Directional Attractive Forces .2. Thermodynamic Perturbation-Theory and Integral-Equations.* Journal of Statistical Physics, 1984. **35**(1-2): p. 35-47.

[3.20] Wertheim, M.S., *Fluids with Highly Directional Attractive Forces .3. Multiple Attraction Sites.* Journal of Statistical Physics, 1986. **42**(3-4): p. 459-476.

[3.21] Wertheim, M.S., *Fluids with Highly Directional Attractive Forces .4. Equilibrium Polymerization.* Journal of Statistical Physics, 1986. **42**(3-4): p. 477-492.

[3.22] Atilhan, M., S. Aparicio, and K.R. Hall, *Optimized Binary Interaction Parameters for VLE Calculations of Natural Gas Mixtures via Cubic and Molecular-Based Equations of State*. Industrial & Engineering Chemistry Research, 2012. **51**(28): p. 9687-9699.

[3.23] Michelsen, M.L. and E.M. Hendriks, *Physical Properties from Association Models*. Fluid Phase Equilibria, 2001. **180**(1-2): p. 165-174.

[3.24] Carnahan, N.F. and K.E. Starling, *Equation of State for Nonattracting Rigid Spheres*. Journal of Chemical Physics, 1969. **51**(2): p. 635-&.

[3.25] Huang, S.H. and M. Radosz, *Equation of State for Small, Large, Polydisperse, and Associating Molecules - Extension to Fluid Mixtures.* Industrial & Engineering Chemistry Research, 1993. **32**(4): p. 762-762.

[3.26] http://cnx.org/content/m32935/latest/.

[3.27] Folas, G.K., *Modeling of Complex Mixtures Containing Hydrogen Bonding Molecules*, in *Department of Chemical Engineering*. 2006, Technical University of Denmark (DTU).

[3.28] Derawi, S.O., et al., *Extension of the Cubic-Plus-Association Equation of State to Glycol-Water Cross-Associating Systems*. Industrial & Engineering Chemistry Research, 2003. **42**(7): p. 1470-1477.

[3.29] Kontogeorgis, G.M., et al., *Ten Years with the CPA (Cubic-Plus-Association) Equation of State. Part 2. Cross-Associating and Multicomponent Systems.* Industrial & Engineering Chemistry Research, 2006. **45**(14): p. 4869-4878.

[3.30] Tsivintzelis, I., et al., *Modeling Phase Equilibria for Acid Gas Mixtures using the CPA Equation of State. Part II: Binary Mixtures with CO*₂. Fluid Phase Equilibria, 2011. **306**(1): p. 38-56.

[3.31] Abdoul, W., E. Rauzy, and A. Peneloux, *Group-Contribution Equation of State for Correlating and Predicting Thermodynamic Properties of Weakly Polar and Nonassociating Mixtures - Binary and Multicomponent Systems*. Fluid Phase Equilibria, 1991. **68**: p. 47-102.

[3.32] Coutinho, J.A.P., G.M. Kontogeorgis, and E.H. Stenby, *Binary Interaction Parameters for* Nonpolar Systems with Cubic Equations of State - A Theoretical Approach .1. CO₂ Hydrocarbons using SRK Equation of State. Fluid Phase Equilibria, 1994. **102**(1): p. 31-60.

[3.33] Qian, J.-W., R. Privat, and J.-N. Jaubert, *Predicting the Phase Equilibria, Critical Phenomena, and Mixing Enthalpies of Binary Aqueous Systems Containing Alkanes, Cycloalkanes, Aromatics, Alkenes, and Gases* (N_2 , CO_2 , H_2S , H_2) with the PPR78 Equation of State. Industrial & Engineering Chemistry Research, 2013. **52**(46): p. 16457-16490.

[3.34] Jaubert, J.N., et al., *Extension of the PPR78 Model (Predictive 1978, Peng-Robinson EoS with Temperature Dependent k(ij) Calculated through a Group Contribution Method) to Systems Containing Aromatic Compounds.* Fluid Phase Equilibria, 2005. **237**(1-2): p. 193-211.

[3.35] Vitu, S., J.N. Jaubert, and F. Mutelet, *Extension of the PPR78 Model (Predictive 1978, Peng-Robinson EoS with Temperature Dependent kij Calculated through a Group Contribution Method) to Systems Containing Naphtenic Compounds.* Fluid Phase Equilibria, 2006. **243**(1-2): p. 9-28.

[3.36] Qian, J.-W., J.-N. Jaubert, and R. Privat, *Prediction of the Phase Behavior of Alkene-Containing Binary Systems with the PPR78 Model.* Fluid Phase Equilibria, 2013. **354**: p. 212-235.

[3.37] Vitu, S., et al., Predicting the Phase Equilibria of CO_2 + Hydrocarbon Systems with the PPR78 model (PR EoS and k(ij) Calculated through a group contribution Method). Journal of Supercritical Fluids, 2008. **45**(1): p. 1-26.

[3.38] Privat, R., J.N. Jaubert, and F. Mutelet, *Addition of the nitrogen group to the PPR78 model* (*Predictive 1978, Peng Robinson EoS with temperature-dependent k(ij) calculated through a group contribution method*). Industrial & Engineering Chemistry Research, 2008. **47**(6): p. 2033-2048.

[3.39] Privat, R., F. Mutelet, and J.N. Jaubert, Addition of the Hydrogen Sulfide Group to the PPR78 Model (Predictive 1978, Peng-Robinson Equation of State with Temperature Dependent k(ij) Calculated through a Group Contribution Method). Industrial & Engineering Chemistry Research, 2008. **47**(24): p. 10041-10052.

[3.40] Privat, R., J.N. Jaubert, and F. Mutelet, *Addition of the Sulfhydryl Group (-SH) to the PPR78 Model (Predictive 1978, Peng-Robinson EoS with Temperature Dependent k(ij) Calculated through a Group Contribution Method).* Journal of Chemical Thermodynamics, 2008. **40**(9): p. 1331-1341.

[3.41] Privat, R. and J.-N. Jaubert, Addition of the Sulfhydryl Group (-SH) to the PPR78 Model: Estimation of Missing Group-Interaction Parameters for Systems Containing Mercaptans and Carbon Dioxide or Nitrogen or Methane, from Newly Published Data. Fluid Phase Equilibria, 2012. **334**: p. 197-203.

[3.42] Qian, J.-W., J.-N. Jaubert, and R. Privat, *Phase Equilibria in Hydrogen-Containing Binary Systems* Modeled with the Peng-Robinson Equation of State and Temperature-Dependent Binary Interaction Parameters Calculated through a Group-Contribution Method. Journal of Supercritical Fluids, 2013. **75**: p. 58-71. [3.43] Qian, J.-W., et al., *Enthalpy and Heat Capacity Changes on Mixing: Fundamental Aspects and Prediction by Means of the PPR78 Cubic Equation of State.* Energy & Fuels, 2013. **27**(11): p. 7150-7178.

CHAPTER 4 - THE GC-PR-CPA MODEL

Dans le cadre de cette thèse, un nouveau modèle, appelé GC-PR-CPA, a été établi. L'équation d'état Cubic-Plus-Association (CPA), qui réunit une équation d'état cubique au terme associatif de Wertheim, est combinée au modèle de contribution de groupe Predictive Peng-Robinson (PPR78), qui évalue de façon prédictive les coefficients d'interaction binaire. Dans un premier temps, les paramètres des corps purs eau et alcools (methanol à n-decanol) de l'équation d'état PR-CPA ont été réjustés sur des données de pression de vapeur staturante et de densité liquide (extraites du NIST). Ensuite la formulation du paramètre d'interaction binaire a été modifiée. Enfin, les paramètres d'interaction entre groupes ont été ajustés sur des données d'équilibre présentées dans les annexes A1 à A18.

4.1. INTRODUCTION

In this work, the Group Contribution – Peng-Robinson – Cubic-Plus-Association (GC-PR-CPA) model has been developed, by combining the PR-Cubic-Plus-Association (CPA) EoS [4.1] and the Predictive Peng-Robinson (PPR78) EoS [4.2].

Group parameters defined in the PPR78 EoS, except the ones for water, have been implemented and used in the new model. Hydrocarbons and inert gases are considered as non-associative compounds and in these cases the PR-CPA EoS is reduced to the PR EoS. Moreover, even if the group H_2O has been recently added to the PPR78 model [4.3], quantitative predictions are considered not accurate enough. With an adjusted binary interaction parameter, the CPA EoS gives already good predictions for systems with water. The idea in this work is to have a predictive approach while maintaining accurate predictions of the CPA EoS for associating compounds.

4.2. Pure Compounds

Unlike for inert compounds, the expressions given by Equations (3.18) and (3.20) are not appropriate for associating compounds. Therefore the attractive parameter, the covolume and the association parameters (energy and volume) are fitted to vapour pressure and saturated liquid density data. Adjustments have been made for water and normal alcohols up to n-decanol (Table 4.1) using TPure, software developed in the Centre Thermodynamic of Processes (CTP).

~	\mathbf{a}_0	b	~	3	β	Temperature	ΔΡ	Δρ
Components	[bar.L ² .mol ⁻²]	[L.mol ⁻¹]	C ₁	[bar.L.mol ⁻¹]	[10 ³]	range [K]	[%]	[%]
Water	2.174	0.015	0.639	146.39	68.31	273 - 643	1.1	2.7
Methanol	4.929	0.032	0.770	201.75	40.20	176 - 506	0.9	1.1
Ethanol	8.387	0.048	0.654	237.98	8.47	260 - 510	0.3	0.8
Propanol	14.72	0.065	0.849	207.66	5.58	202 - 527	0.8	1.1
Butanol	19.77	0.081	0.769	236.11	2.74	205 - 555	1.7	2.0
Pentanol	26.20	0.098	1.183	155.25	5.58	250 - 500	1.9	0.9
Hexanol	31.70	0.114	1.292	138.57	5.74	250 - 500	1.2	0.8
Heptanol	39.85	0.132	1.077	244.72	0.417	250 - 500	0.9	1.3
Octanol	44.32	0.148	1.349	201.39	0.644	250 - 500	1.5	1.4
Nonanol	51.29	0.164	1.361	262.46	0.074	250 - 500	1.4	1.0
Decanol	57.68	0.183	1.450	246.39	0.091	260 - 500	1.3	1.5

4.3. Group Interaction Parameters

Binary interaction parameters are calculated using a predictive approach, based on the PPR78 model. The binary interaction parameter defined in the PPR78 model has been modified for binary systems with associating compounds. Then group interaction parameters have been adjusted for these systems using equilibrium data, listed in Appendices A1 to A18.

4.3.1. Addition of the Group H₂O

First, the group H_2O has been added to the GC-PR-CPA model. Group parameters have been adjusted on literature data and using the flash calculation of the HydraflashTM software. The objective function defined by Equation (4.1) has been minimized using the simplex algorithm.

$$F = \frac{1}{NEXP} \sum_{i=1}^{NEXP} \left(\frac{x_{i,exp} - x_{i,calc}}{0.01 \times (1 + x_{i,exp})} \right)^2$$
(4.1)

where N_{EXP} is the number of experimental data, $x_{i,exp}$ the experimental liquid mole fraction of the component *i* and $x_{i,calc}$ the calculated one.

The objective function was limited to solubility data, because they are more widely available in the literature. Indeed, in the case of VLE, measuring gas solubility is easier than measuring the water content. Furthermore, the binary interaction parameter for systems with water does not impact on water content in gas phase (Figure 4.2). However, as shown on Figure 4.1, for the system methane – water, the SRK-CPA EoS with a k_{ij} set to zero over predicts methane solubility, while the SRK-CPA EoS with polynomial binary interaction parameters is in good agreement with experimental data. Therefore, adjusting the binary interaction parameter improves solubility predictions.

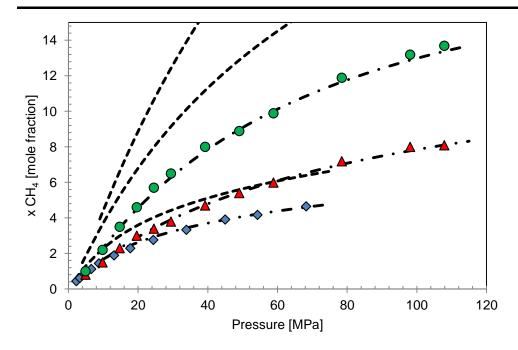


Figure 4.1: CH_4 solubility in water at 310.93 K (\diamond) [4.4], 423.15 K (\blacktriangle) and 473.15 K (\bullet) [4.5]. - SRK–CPA EoS with $k_{ij}=0$. - SRK–CPA EoS with adjusted k_{ij} .

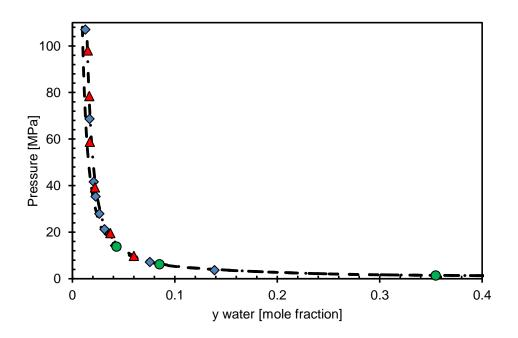


Figure 4.2: Water content in the vapour phase of the methane and water binary system at 423.15K (\diamond) [4.6], (\blacktriangle) [4.5] and (\bullet) [4.7]. — SRK–CPA EoS with $k_{ij}=0$. — • SRK–CPA EoS with adjusted k_{ij} .

Binary interaction parameters have been also adjusted on literature data temperature by temperature for the methane – water, ethane – water, carbon dioxide – water, nitrogen – water and benzene-water systems. They present a polynomial tendency (Figure 4.3 and Figure 4.4) similar to a Henry's law constant [4.8]. Initially, the binary interaction

parameter as defined in the PPR78 EoS (Equation (3.50)) has been used, but results were not satisfactory and the polynomial trend could not be reproduced.

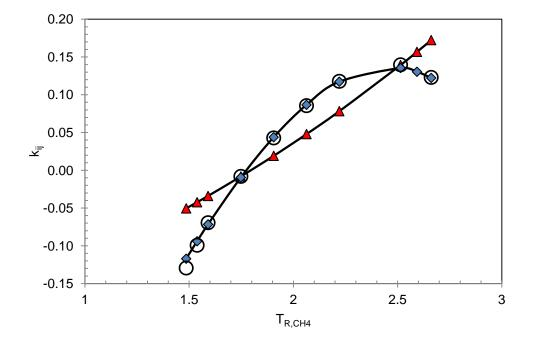


Figure 4.3: Shape of the methane – water k_{ij} versus methane reduced temperature T_R . - \circ - Adjusted k_{ij} . - \diamond - GC–PR–CPA k_{ij} (4.2). - \blacktriangle - PR–CPA with PPR78 k_{ij} (3.50).

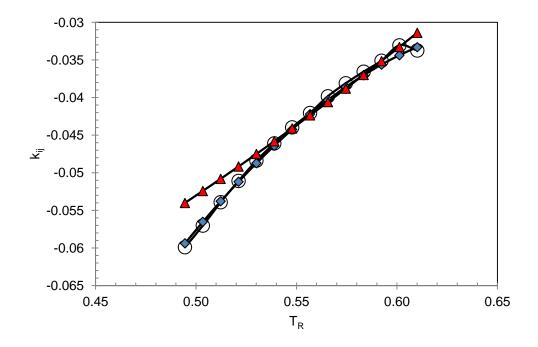


Figure 4.4: Shape of the benzene – water k_{ij} versus benzene reduced temperature T_R . - \circ -Adjusted k_{ij} . - \diamond - GC–PR–CPA k_{ij} (4.2). - \blacktriangle - PR–CPA with PPR78 k_{ij} (3.50).

Therefore the term Sum_{PPR78} has been modified for the group H₂O under a second order polynomial expression: three new interaction parameters C_{kH2O}, D_{kH2O} and E_{kH2O} have been introduced (Equation (4.2)).

$$Sum_{asso} = \sum_{k=1}^{H_2O} (\alpha_{ik} - \alpha_{jk}) (\alpha_{iH_2O} - \alpha_{jH_2O}) (C_{kH_2O}T^2 + D_{kH_2O}T + E_{kH_2O}) + \sum_{l=1}^{H_2O} (\alpha_{iH_2O} - \alpha_{jH_2O}) (\alpha_{il} - \alpha_{jl}) (C_{H_2Ol}T^2 + D_{H_2Ol}T + E_{H_2Ol})$$

$$(4.2)$$

With $C_{k,H2O}=C_{H2O,I}$, $D_{k,H2O}=D_{H2O,I}$, $E_{k,H2O}=E_{H2O,I}$.

The two predictive binary interaction parameters have been compared to the adjusted one for the methane – water system (Table 4.2) and the benzene-water system (Table 4.3).

Table 4.2: Comparison between adjusted k_{ij} temperature by temperature, calculated k_{ij} with PPR78 and calculated k_{ij} with the GC-PR-CPA EoS for the binary system methanewater.

Temperatures [K]	Adjusted k _{ij}	Calculated k _{ij} with (4.2)	AAD [%]	Calculated k _{ij} with (3.50)	AAD [%]
283	-0.129	-0.117	9	-0.050	67
293	-0.099	-0.094	5	-0.042	61
303	-0.069	-0.072	3	-0.034	49
333	-0.008	-0.0095	18	-0.008	1
363	0.043	0.044	2	0.019	54
393	0.086	0.087	1	0.048	43
423	0.118	0.117	0	0.078	34
479	0.140	0.136	3	0.139	0
507	0.123	0.122	1	0.172	40

Table 4.3: Comparison between adjusted k_{ij} temperature by temperature, calculated k_{ij} with PPR78 and calculated k_{ij} with the GC-PR-CPA EoS for the binary system benzene-water.

Temperatures [K]	Adjusted k _{ij}	Calculated k _{ij} with (4.2)	AAD [%]	Calculated k _{ij} with (3.50)	AAD [%]
278	-0.060	-0.059	1	-0.054	10
283	-0.057	-0.056	1	-0.052	8
288	-0.054	-0.054	1	-0.051	6
293	-0.051	-0.051	0	-0.049	4
298	-0.048	-0.048	0	-0.048	2
303	-0.046	-0.046	0	-0.046	1
308	-0.044	-0.044	0	-0.044	0
313	-0.042	-0.042	1	-0.042	1
318	-0.040	-0.040	0	-0.041	2
323	-0.038	-0.038	0	-0.039	2
328	-0.037	-0.037	1	-0.037	1
333	-0.035	-0.035	1	-0.035	0
338	-0.033	-0.034	4	-0.033	1
343	-0.034	-0.033	1	-0.031	7

The GC-PR-CPA model is able to reproduce with more accuracy the trend of the k_{ij} parameter.

The model proposed has therefore five parameters: two parameters (A_{kl} and B_{kl}) for non-associating groups and three parameters (C_{kl} , D_{kl} and E_{kl}) for associating groups such as water. Therefore, if a binary system without associating compounds is studied, the model is reduced to the PPR78 EoS: the associating part of the PR-CPA EoS is not useful and the binary interaction parameter is the one defined by Equation (3.49) with the term *Sum_{PPR78}*. However, for a system with water, the PR-CPA EoS is applied and the binary interaction parameter is calculated with Equation (3.49) together with the new term Sum_{asso} (Equation (4.2)). Table 4.4 presents the group interaction parameters with water obtained with Equation (4.2).

Groups (k)	C _{k,H2O}	$\mathbf{D}_{\mathbf{k},\mathbf{H2O}}$	$\mathbf{E}_{k,H2O}$
	[10 ³ Pa.K ⁻²]	[10 ⁶ Pa.K ⁻¹]	[10 ⁸ Pa]
CO ₂	-7.7	6.5	-11.7
(no solvation)			
CO ₂	-7.8	6.5	-11.8
(solvation)			
H_2S	-2.5	1.4	-0.99
(no solvation)			
H_2S	0.55	-0.19	2.8
(solvation)			
\mathbf{N}_2	-11.4	10.3	-17.2
H_2	-8.1	7.8	-11.7
CH ₃	-0.04	1.5	-0.83
CH ₂	-8.7	6.8	-11.1
СН	-28.0	19.7	-33
С	-41.5	27.5	-46
CH ₄	-8.9	8.0	-12.8
C ₂ H ₆	-8.5	7.3	-11.5
CH _{aro}	-6.3	4.6	-7.1
Caro	10.7	-7.2	10.4
CH _{2,cyclic}	-8.8	6.9	-10.6
CH _{cyclic} / C _{cyclic}	-4.9	1.9	-0.05
C ₂ H ₄	-5.2	4.9	-8.1
H _{2,alkene} / CH _{alkene}	-8.9	6.8	-11.1

Table 4.4: Group interaction parameters with water

4.3.3. Addition of Alcohols

Alcohols are present in different industrial processes. Methanol and, to a lesser extent, ethanol are used as hydrate inhibitors during transport. They are often used as solvents in distillation and liquid-liquid extraction. Equilibrium data and predictions are thus necessary for the design and optimisation of processes. In petrochemical industry, they are used as solvents in extractive distillation to separate closely boiling hydrocarbons [4.9]. They are also used in the reprocessing of nuclear fuel [4.10]. Alcohol-water systems are present in separation of fusel⁴ oil from fermentation [4.11]. Short chain alcohols are also used as co-emulsifiers in the polymerization of acrylic resins [4.12]. They present interesting properties, such as liquidlike density, low viscosity and high diffusivity. For example, the butanol-water system is used in sol-gel processes and after drying in supercritical carbon dioxide, one synthesizes particles with high porosity and large surface area [4.13]. In this case, information about carbon-dioxide – water – n-butanol system is required. These few examples give an idea of the multitude of applications of alcohols in the industry and the requirement of accurate phase equilibria predictions, experimental work being too considerable and costly.

Alcohols from methanol to n-decanol have been added to the GC-PR-CPA model. Methanol and ethanol are groups in their own and the others are divided in three groups: $CH_{3,OH}$, $CH_{2,OH}$ and OH.

Initially, adjustments have been made for methanol and ethanol. Then the new groups have been added. First, VLE data of alcohol-alcohol systems have been used to adjust these three new groups between them. Then, it has been extended to the other groups. Bubble pressure calculations (temperatures and liquid compositions are fixed) minimizing the objective function defined by Equation (4.3) have been used to define group parameters for systems with alcohols.

$$\Im = \frac{1}{NEXP} \sum_{i=1}^{NEXP} \left[\frac{P_{i,exp} - P_{i,calc}}{0.01 \times P_{i,exp}} \right]^2$$
(4.3)

Group interaction parameters for methanol are given in Table 4.5, for ethanol in Table 4.6 and for other alcohols in Table 4.7.

⁴ Fusel oil: mixture of several alcohols produced as a by-product of alcoholic fermentation.

Chapter 4 – The GC-PR-CPA Model

Table 4 5.	Groun	interaction	narameters	for methanol
1 ubie 4.5.	Urbup	interaction	purumeters	

Groups (k)	Скснзон	D _{kCH3OH}	E _{kCH3OH}
	[10 ³ Pa.K ⁻²]	[10 ⁶ Pa.K]	[10 ⁸ Pa]
CO ₂	4.2	-2.6	4.3
N_2	-1.6	1.1	0.039
H_2S	-0.55	0.006	0.18
H_2	2.46	-1.4	4.6
CH ₄	1.0	-0.51	1.5
C_2H_6	0.1	5.4	-7.6
CH ₃	0.40	0.22	0.0019
CH ₂	-0.005	0.044	0.43
СН	-15.5	9.9	-14.4
CH _{2,cyclic}	-19.3	12.2	-18.8
CH _{cyclic} / C _{cyclic}	-780	512	-840
CHaro	-50.6	32.05	-51
Caro	25.0	-9.0	3.0
C ₂ H ₄	1.89	-0.77	0.76
CH _{2alk} / CH _{alk}	0.27	0.035	0.20
H ₂ O	-21.6	15.2	-27

Chapter 4 – The GC-PR-CPA Model

	Table 4.6: Grou	p interaction parame	eters for ethano	l
--	-----------------	----------------------	------------------	---

Groups (k)	Скснзсн2он	D _{kCH3CH2OH}	E _{kCH3CH2OH}
• • •	[10 ³ Pa.K ⁻²]	[10 ⁶ Pa.K]	[10 ⁸ Pa]
CO ₂	-8.9	5.4	-7.4
N ₂	-75	48	-77
H_2	-1.1	0.9	1.1
CH ₄	-1.4	0.72	-0.035
C ₂ H ₆	0.1	-0.087	0.59
CH ₃	-1.4	0.23	1.0
CH ₂	-0.9	0.51	-0.061
СН	94	-61	100
CH _{2,cyclic}	1.0	-0.23	0.041
CH _{cyclic} / C _{cyclic}	45.3	-35	67
CH _{aro}	0.92	-0.44	0.52
Caro	-118	83	-147
H ₂ O	-3.6	3.3	-6.5
CH ₃ OH	-0.04	-0.011	0.068

Chapter 4 – The GC-PR-CPA Model

Table 4.7: Group interaction parameters for alcohols

Groups	С	D	Ε
-	[10 ³ Pa.K ⁻²]	[10 ⁶ Pa.K]	[10 ⁸ Pa]
$CH_4 + OH$	-24.2	-7.6	-2.8
$CH_4 + CH_{3,OH}$	24.0	-6.1	-3.8
$CH_4 + CH_{2,OH}$	1.63	0.29	-2.1
$C_2H_4 + OH$	5.7	-1.4	-2.3
$C_2H_4 + CH_{3,OH}$	6.4	-5.3	-8.3
$C_2H_4 + CH_{2,OH}$	0.94	-0.48	-3.9
$H_2O + OH$	-37	-1.8	-19.3
$H_2O + CH_{3,OH}$	47	-13.4	8.5
$H_2O + CH_{2,OH}$	13	-8.8	16.1
CH ₃ OH + OH	16.3	-8.0	-4.2
CH ₃ OH + CH _{3,OH}	-16.0	-4.7	-8.2
CH ₃ OH + CH _{2,OH}	-0.37	-1.3	4.9
C ₂ H ₅ OH + OH	10725	-7794	7196
C ₂ H ₅ OH + CH _{3,OH}	-190	-10.8	7195
$C_2H_5OH + CH_{2,OH}$	-2621	1939	-3583
OH+CH _{3,OH}	-11.6	-15.4	-43
OH+CH _{2,OH}	-9.1	-7.1	-7.1
CH _{3,OH} +CH _{2,OH}	-7.9	1.3	-8.6

4.4. CONCLUSION

The GC-PR-CPA EoS is a predictive model for systems present in natural gas. The binary interaction parameter defined in the PPR78 model has been modified for binary systems with associating compounds. Group interaction parameters have been adjusted on equilibrium data. Remaning VLE and LLE data are used to validate the model for binary systems (Chapter 5). In the following chapter, the model is also validated for multicomponent systems.

REFERENCES

[4.1] Kontogeorgis, G.M., et al., *An Equation of State for Associating Fluids*. Industrial & Engineering Chemistry Research, 1996. **35**(11): p. 4310-4318.

[4.2] Jaubert, J.N. and F. Mutelet, *VLE Predictions with the Peng-Robinson Equation of State and Temperature Dependent k(ij) Calculated through a Group Contribution Method.* Fluid Phase Equilibria, 2004. **224**(2): p. 285-304.

[4.3] Qian, J.-W., R. Privat, and J.-N. Jaubert, *Predicting the Phase Equilibria, Critical Phenomena, and Mixing Enthalpies of Binary Aqueous Systems Containing Alkanes, Cycloalkanes, Aromatics, Alkenes, and Gases (N-2, CO2, H2S, H-2) with the PPR78 Equation of State.* Industrial & Engineering Chemistry Research, 2013. **52**(46): p. 16457-16490.

[4.4] Culberson, O.L., A.B. Horn, and J.J.J. McKetta, *Phase Equilibria in Hydrocarbon-Water Systems*. Petrol. Trans. AIME, 1950: p. 1-6.

[4.5] Sultanov, R.G., V.G. Skripka, and A.Y. Namiot, *Phase Equilibrium and Critical Effect of Water-Methane System under Increased Temperature and Pressure.* Zhurnal Fizicheskoi Khimii, 1972. **46**(8): p. 2160-&.

[4.6] Tabasinejad, F., et al., *Water Solubility in Supercritical Methane, Nitrogen, and Carbon Dioxide: Measurement and Modeling from 422 to 483 K and Pressures from 3.6 to 134 MPa.* Industrial & Engineering Chemistry Research, 2011. **50**(7): p. 4029-4041.

[4.7] Gillespie, P.C. and G.M. Wilson, *Vapor Liquid and Liquid Liquid Equilibria: Methane-Water; Water – Carbon - Dioxide; Water – Hydrogen Sulphide;Water – nPentane; Water – Methane - nPentane.* 1982, GPA RR48.

[4.8] Harvey, A.H., Semiempirical Correlation for Henry's Constants over Large Temperature Ranges. AIChE Journal, 1996. **42**(5): p. 1491-1494.

[4.9] Prabhu, P.S. and M. Van Winkle, *Effect of Polar Components on Relative Volatility of the Binary System n-Hexane-Benzene*. J. Chem. Eng. Data, 1963. **8**(2): p. 210-214.

[4.10] Hiaki, T., et al., *Isothermal Vapor-Liquid Equilibria of Octane with 1-Butanol, 2-Butanol, or 2-Methyl-2-Propanol.* Fluid Phase Equilibria, 1998. **144**(1-2): p. 145-155.

[4.11] Nakayama, T., et al., *High-Pressure Ternary Liquid Liquid Equilibria for the Systems of Water, Alcohol (1-Propanol, 1-Butanol and 1-Pentanol) and 1,1-Difluoroethane at 323.2-K.* Journal of Chemical Engineering of Japan, 1988. **21**(2): p. 129-134.

[4.12] Chen, J.-T. and Y.-M. Lin, *Liquid-Liquid Equilibria of Water+1-Butanol+Methyl Methacrylate or Butyl Methacrylate or Isobutyl Methacrylate at 288.15 K and 318.15 K.* Fluid Phase Equilibria, 2007. **259**(2): p. 189-194.

[4.13] Chen, H.I., H.Y. Chang, and P.H. Chen, *High-Pressure Phase Equilibria of Carbon Dioxide plus 1-Butanol, and Carbon Dioxide plus Water plus 1-Butanol Systems*. Journal of Chemical and Engineering Data, 2002. **47**(4): p. 776-780.

CHAPTER 5 – VALIDATION OF THE GC-PR-CPA MODEL

L'objectif de ce travail a été de développer un modèle prédictif robuste pour des systèmes comprenant des molécules associative. Le modèle GC-PR-CPA, présenté dans le Chapitre 2, est donc évalué ici pour des systèmes binaires comprenant de l'eau ou des alcools sur des données d'équilibre de la littérature. Pour les systèmes avec l'eau, les solubilités des hydrocarbures, des gaz acides (dioxyde de carbone et sulfure d'hydrogène) et des gaz inertes (azote et hydrogène) ont été considérées. La teneur en eau dans la phase vapeur a été étudiée pour certains systèmes. Quant aux systèmes avec des alcools, les données permettaient de définir des enveloppes de phase complètes. Les résultats sont satisfaisants dans l'ensemble : le modèle reproduit les équilibres de phase ainsi que les comportements spécifiques de certains systèmes, comme les azéotropes. Les déviations sont plus importantes pour les hydrocarbures lourds, étant donné leur faible solubilité et pour la teneur en alcools dans la phase vapeur pour des systèmes avec des gaz légers (méthane, éthane ou dioxyde de carbone).

Les capacités prédictives du modèle GC-PR-CPA sont évaluées sur des données d'équilibres liquide-vapeur de la littérature pour des systèmes multi-constituants comprenant de l'eau et/ou des alcools. Les résultats sont satisfaisants en général. Le modèle est aussi utilisé pour prédire les courbes de dissociation d'hydrates de certains systèmes présentés dans le chapitre 3. Il est montré que le modèle est en accord avec les données expérimentales pour des systèmes sans inhibiteurs et avec du méthanol mais présente des écarts pour les mélanges de l'éthanol. Ceci est principalement du aux déviations observées dans la prédiction des diagrammes de phases. Enfin, outre les équilibres entre phases, les grandeurs de mélange, nécessaires dans le cadre de la conception de procédés sont prédits avec plus ou moins de précision. Le modèle a été développé à partir de données d'équilibres uniquement.

5.1 INTRODUCTION

The objective of this work is to develop a reliable predictive model for systems containing associative compounds. Group parameters have been defined for water and alcohols with hydrocarbons, acid and inert gases in Chapter 4. Results for binary systems with water, methanol and ethanol, and to a lesser extent, other alcohols are presented in this chapter, using the data listed in Appendices A1 to 18. For binary systems with water, the model has been evaluated on its ability to predict solubility either for VLE or LLE. Water content has also been considered for some systems. Tsonoupoulos published a correlation for hydrocarbons – water mutual solubilities [5.1, 5.2]. This correlation is in good agreement with experimental data and therefore has been compared to the GC-PR-CPA model. For binary systems with alcohols, entire phase diagrams were available, so predictions were made for both phases.

The model is considered accurate if it is close to experimental data within the experimental error, which represents a kind of confidence interval. If the experimental error is given by the authors in their publications, it is reported in tables (EE for Experimental Error). In the case of several values, the maximum error is reported. If it is not specified, it is set arbitrarily to 5%.

Systems of interest contain more than two compounds. The model is then evaluated for multicomponent systems. Its ability to predict hydrate stability zone is also considered in the second part, for some mixtures presented in Chapter 2. Finally, since mixing enthalpies are involved in the energy balances, the accuracy of the model to predict such derivate property is checked. In these three parts, systems have been chosen to show the model accuracy and its limits.

As for binary systems, if the experimental error (EE) is given by the authors, it is reported here; otherwise it is set to 5%. For hydrate stability zone, an error bar of 0.5 K is preferred to the uncertainties calculated in Appendix E, to have a constant value for a better visibility. In process design, the maximum deviation usually accepted between predicted and experimental mixing enthalpies is 10%.

5.2. BINARY SYSTEMS WITH WATER

5.2.1. Correlation for Hydrocarbons – Water Systems

The correlations defined by Tsonopoulos [5.1, 5.2] for hydrocarbons solubilities in water and vice-versa are valid for isobaric systems. Since water content data have been

evaluated for isothermal systems, only the correlation for hydrocarbons solubilities in water is presented.

The development of the correlation is based on the relation between the heat of solution and the solubility of hydrocarbons in water (Equation (5.1)) [5.1]:

$$\left(\frac{\partial ln(x_i)}{\partial T}\right)_P \cong \frac{\Delta \overline{h_i}}{RT^2}$$
(5.1)

where x_i is the solubility of the component *i* and h_i is the heat of solution.

Gill et al. [5.3, 5.4] established that the heat of solution is a linear function of temperature. Thus, by integrating Equation (5.1), one obtains an expression relating hydrocarbons solubility in water and the temperature (Equation (5.2)).

$$ln(x_i) = \mathcal{A}_i + \frac{\mathcal{B}_i}{T} + \mathcal{C}_i ln(T)$$
(5.2)

Alkanes, naphthenic and aromatic hydrocarbons show an isobaric minimum of solubility. From Equation (5.2), the temperature of the minimum of solubility is defined by:

$$T_{min,i} = \frac{\mathcal{B}_i}{\mathcal{C}_i}$$
(5.3)

Equation (5.2) has been compared to the GC-PR-CPA model for normal alkanes (from C_5), naphthenic and aromatic hydrocarbons.

5.2.2. Normal Alkanes

Natural gases are mostly composed of light hydrocarbons with traces of heavier hydrocarbons. Normal alkanes – water binary systems from methane to *n*-eicosane have been considered. Absolute errors and Average Absolute Deviations (AAD) between experimental data and the GC-PR-CPA model are presented in Table 5.1.

Table 5.1: Deviations between the GC-PR-CPA model and experimental data for normal alkanes – water binary systems

Groups	Compounds	Absolute Ei fracti	_	AAD	EE	Temperature	Pressure range
		Min	Max	[%]	[%]	range [K]	[MPa]
CH ₄	Methane	7.2.10-8	1.7.10 ⁻²	6	5	274 - 623	0.1 – 108
C ₂ H ₆	Ethane	9.9.10 ⁻⁹	3.6.10-3	7	7	259 - 444	0.05 - 685
	Propane	3.0.10-8	1.4.10-4	17		247 – 422	0.01 – 19
	<i>n</i> -Butane	4.7.10 ⁻⁸	3.1.10-4	12	-	273 – 511	0.1 - 69
	<i>n</i> -Pentane	6.9.10 ⁻⁸	1.8.10 ⁻²	17	-	273 - 603	0.02 - 71
	<i>n</i> -Hexane	4.4.10-8	2.3.10-6	12		273 - 425	0.01 - 0.8
	<i>n</i> -Heptane	5.5.10-9	6.7.10 ⁻⁷	17	-	273 - 444	0.1
	<i>n</i> -Octane	9.9.10 ⁻⁹	3.6.10-3	35		273 - 456	0.1
	<i>n</i> -Nonane	6.3.10 ⁻¹⁰	3.9.10-7	38		288-410	0.1
СН ₃ , СН ₂	<i>n</i> -Decane	1.8.10 ⁻¹⁰	4.9.10-9	36		293 - 298	0.1
	<i>n</i> -Undecane	1.0.10 ⁻¹⁰	2.0.10-10	32		298	0.1
	n-Dodecane	3.4.10 ⁻¹⁰	7.5.10-8	91	16	298-423	0.1 – 5
	n- Tetradecane	2.0.10 ⁻¹⁰	1.3.10-7	93		298 - 473	0.1 - 5
	n- Hexadecane	7.0.10 ⁻¹¹	4.4.10-8	99		298 - 526	0.1 – 5
	n- Octadecane	5.0.10 ⁻¹¹	5.0.10 ⁻¹¹	34		298	0.1
	<i>n</i> -Eicosane	1.0.10 ⁻¹¹	4.0.10 ⁻⁹	64		298 - 473	0.1 - 5

The GC-PR-CPA model is in good agreement with experimental data for light alkanes within experimental error (see Figure 5.1). However, alkanes from *n*-octane have low solubility in water (lower than 10^{-8} mole fraction) and the model is not able to represent accurately the behaviour of these alkanes from *n*-octane. Furthermore, limited data are

available for these compounds and it is difficult to evaluate the quality of experimental data. Finally, it is stated that Peng-Robinson EoS, as all cubic equations of state with two parameters (attractive parameter a and co-volume b), is poorly accurate for high boiling hydrocarbons and would also explain the larger deviations. Indeed, in liquid state, molecules are closer to each other than in gas state. Parameter b represents the volume of molecules and is more effective in liquid densities calculations. Therefore, it is more important than the parameter a in liquid state calculations. But this parameter is kept constant [5.5].

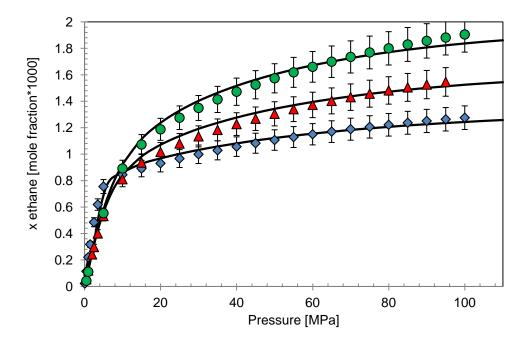


Figure 5.1: Ethane solubility in water at 313.15 K (\blacklozenge), *373.15 K* (\blacklozenge) *and 393.15 K* (\bullet) **[5.6]**. (-) *GC-PR-CPA model. Error bar:* $\pm 7\%$

It has also to be mentioned, that the GC-PR-CPA model has been adjusted on solubility data of selected alkanes and its parameters have been validated for the remaining ones. Therefore the model cannot be completely accurate. However for alkanes from n-propane to n-hexane, the accuracy is globally acceptable with better representation for alkanes with an even number of carbon. There could be an "odd-even" effect.

Since Tsonopoulos correlation is able to well represent alkanes solubility in water, it is compared to the GC-PR-CPA model for two systems: *n*-pentane – water and *n*-hexane – water (see Figure 5.2).

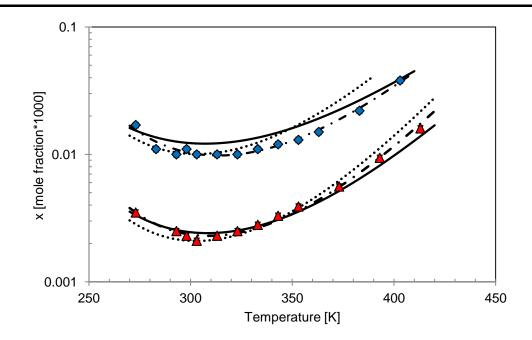


Figure 5.2: *n*-pentane (\blacklozenge) [5.7] and *n*-hexane (\blacktriangle) [5.8] solubilities in water at atmospheric pressure. (-) GC-PR-CPA model. (.....) Tsonopoulos correlation. (- .) Readjusted Tsonopoulos correlation. Error bar: $\pm 5\%$

Parameters of Equation (5.2) have also been readjusted on literature data presented on Figure 5.2 (Table 5.2).

Compounds	Correlation	А [-]	B [K]	C [-]	T _{min} [K]
<i>n</i> -Pentane	Tsonopoulos [5.2]	-333.60	14537.47	47.97	303.03
	Readjusted	-320.37	14351.21	45.77	313.57
<i>n</i> -Hexane	Tsonopoulos [5.2]	-374.91	16327.13	53.90	302.94
	Readjusted	-368.81	16327.25	52.85	308.96

Table 5.2: n-Pentane and n-hexane solubility in water with Equation (5.2)

As seen on Figure 5.2, the GC-PR-CPA model presents some deviation with experimental data selected for the *n*-pentane – water system with 21% of deviation, but is in good agreement for the *n*-hexane – water system (7%). For both systems, it is able to represent the minimum of solubility. The temperature of minimum of solubility for the *n*-pentane – water system is 315.40 K, which is close to the one obtained with readjusted parameters. It is 305.39 K for the *n*-hexane – water system.

Correlation with readjusted parameters is clearly the better representation of alkanes solubility with only 5% and 4% of deviation. For the *n*-pentane – water system, the original version of Equation (5.2) presents 18% of deviation, which is better than the GC-PR-CPA model, but 11% for the *n*-hexane – water system. It can be explained by the difference of data used for the parameters fitting.

The ability of the model to predict water content is also evaluated here. Water content in light hydrocarbons is in good agreement with experimental data, considering the experimental error (e.g. methane – water [5.9] and ethane – water on Figure 5.3).

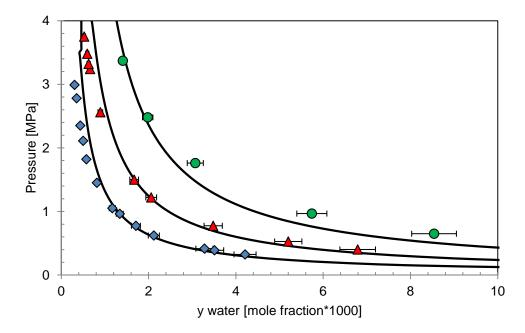


Figure 5.3: Water content in ethane at 283.11 K (\blacklozenge), 293.11 K (\blacktriangle) and 303.15 K (\bullet) [5.10]. (-) GC-PR-CPA model. Error bar: $\pm 6\%$

However, as seen in Figure 5.4, the model fails to predict water solubility in heavier alkanes. Lower deviations are about 38%. And highest deviations are at lower temperatures. But the model is, at least, able to reproduce the right shape of water solubility in alkanes.

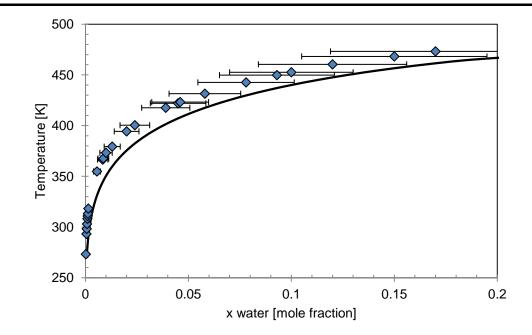


Figure 5.4: Water solubility in n-hexane at atmospheric pressure (**•**) **[5.8]**. (**-**) *GC-PR-CPA model. Error bar from* **[5.8]***:* ± 30%

As explained before, LLE for heavier hydrocarbons are poorly predicted and it has been shown that water solubility predictions present even more deviations. A solution would be to change the expression of the co-volume b, by introducing a mixing rule as for the attractive parameter a, with a binary interaction parameter l_{ij} .

5.2.3. Branched Alkanes

Branched alkanes have also been included in the GC-PR-CPA model. Limited data are available for these compounds and for limited range of pressure. As seen in Table 5.3, the model is better in VLE predictions (*i*-butane – water system) than for LLE.

Table 5.3: Deviations between the GC-PR-CPA model and experimental data for branched alkanes – water binary systems

Groups	Compounds		te Error Traction]	AAD[%]	Temperature range [K]	Pressure range	
		Min	Max	-		[MPa]	
СН ₃ , СН ₂ , СН –	<i>i</i> -Butane	5.5.10-8	1.7.10 ⁻⁶	5	278 - 318	0.1	
	<i>i</i> -Pentane	3.6.10-7	4.4.10-6	23	273 - 333	0.1	

		Absolut	te Error				
Groups	Compounds	[mole f	raction]	AAD[%]	Temperature range [K]	Pressure range	
		Min	Max	-		[MPa]	
СН ₃ , СН ₂ , СН	2,3- Dimethylbutane	4.3.10 ⁻⁸	5.0.10-6	20	273 - 423	0.1 – 0.7	
CH ₃ , CH ₂ , C	2,2- Dimethylpropane	1.8.10 ⁻⁶	1.8.10-6	22	298	0.1	
	2,2- Dimethylbutane	2.5.10 ⁻⁷	1.4.10-6	17	273 – 298	0.1	
	2,2- Dimethylpentane	2.5.10-7	2.5.10-7	32	298	0.1	
	3,3- Dimethylpentane	1.8.10 ⁻⁸	9.6.10 ⁻⁷	16	298 - 423	0.1	

Table 5.3 (to be continued): Deviations between the GC-PR-CPA model andexperimental data for branched alkanes – water binary systems

5.2.4. Alkenes

Two alkenes have been added to the GC-PR-CPA model: ethylene and propylene.

Table 5.4: Deviations between the GC-PR-CPA model and experimental data for alkenes – water binary systems

Groups	Compounds	Absolute Error [mole fraction]		AAD [%]	EE [%]	Tempera ture range[K]	Pressure range [MPa]
		Min	Max	_ [,]	[,.]		
C ₂ H ₄	Ethylene	2.2.10 ⁻¹⁹	4.6.10-4	7	-	298 - 394	0.1 – 53
CH _{2,alk} / CH _{alk}	Propylene	3.2.10 ⁻⁷	3.7.10-4	8.5	4	311 – 411	0.15 – 32

As seen in Table 5.4, the model is in good agreement with experimental data, except deviations up to 25% at higher pressures and temperatures (see Figure 5.5).

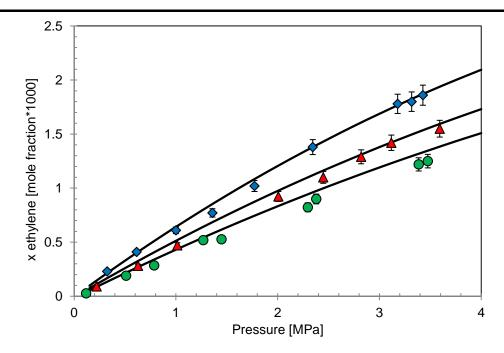


Figure 5.5: Ethylene solubility in water at 310.93 K (\blacklozenge), 327.59 K (\blacktriangle) and 344.26 K (\bullet) [5.11]. (-) *GC-PR-CPA model. Error bar:* ± 5%

5.2.5. Naphthenic Hydrocarbons

The GC-PR-CPA model has been extended to naphthenic (or cyclic) hydrocarbons. Comparison between the model and experimental data is limited to five compounds due to availability of data in the literature.

Table 5.5 gives the deviations from experimental data. Considering that the model is less accurate for LLE and the low solubility in water, the model is in good agreement with experimental data for cyclohexane, methylcyclopentane and methylcyclohexane.

As shown on Figure 5.6, the model describes well the cyclohexane behaviour. However, it fails to describe minimum of solubility of methylcyclohexane in water with temperature. It shows also higher discrepancies for cyclopentane and cycloheptane. There is only one data set point for cycloheptane, therefore the results have to been taken carefully. For cyclopentane, the model reproduces the behaviour but over predicts the solubility.

Table 5	5.5: Dev	iations	between	the	GC-PR-CPA	model	and	experimental	data	for
naphthe	nic hydro	ocarboi	ns – water	r bin	ary systems					

Groups	Compounds		Crror [mole tion]	AAD [%]	Temperature range [K]	Pressure range
		Min	Max	[/ 0]	Tange [13]	[MPa]
CH _{2,cyclic}	Cyclopentane	1.9.10 ⁻⁵	5.0.10-5	52	278 - 373	0.1
	Cyclohexane	1.9.10 ⁻⁷	7.6.10-6	13	274 - 425	0.1
	Cycloheptane	2.3.10-6	2.3.10-6	41	298	0.1
CH _{2,cyclic} , CH _{cyclic} / C _{cyclic}	Methyl- cyclopentane	1.5.10 ⁻⁸	5.2.10-4	24	298 - 487	0.1
	Methyl- cyclohexane	3.3.10-7	1.8.10 ⁻⁶	22	298 - 423	0.1

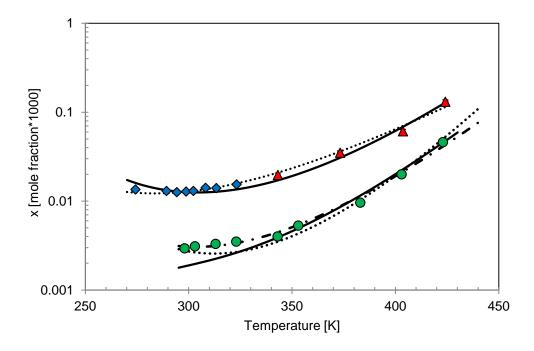


Figure 5.6: Cyclohexane (\diamond) [5.12] and (\blacktriangle) [5.13], and Methylcyclohexane (\diamond) [5.14] solubilities in water at atmospheric pressure. (-) GC-PR-CPA model. (....) Tsonopoulos correlation. ($- \bullet$) Readjusted Tsonopoulos correlation. Error bar: \pm 5%

Parameters for cyclohexane and methylcyclohexane determined by Tsonopoulos are given in Table 5.6. These parameters have also been fitted to the experimental data presented in Figure 5.6. The same parameters have been obtained for cyclohexane. But

the fitting of parameters for the system methylcyclohexane – water improved the correlation.

Compounds	Correlation	Я [-]	Ø [K]	C [-]	T _{min} [K]
Cyclohexane	Tsonopoulos [5.2]	-219.86	8893.78	31.37	283.47
Methylcyclohexane	Tsonopoulos [5.2]	-491.07	22132.10	70.92	312.09
-	Readjustment	-366.03	15971.10	52.61	303.55

Table 5.6: Cyclohexane and methylcyclohexane solubility in water with Equation (5.2)

The correlation presents a deviation of 5% for the systems cyclohexane – water, while the model deviates from 8%. There GC-PR-CPA model predicts a minimum of solubility at 297.78 K, which is higher than the one given by Equation (5.3). Deviations for the methylcyclohexane – water system are 20% for the GC-PR-CPA model, 14% for the original version of Equation (5.2) and 7% for the readjusted one.

5.2.6. Aromatic Hydrocarbons

The GC-PR-CPA model is able to predict benzene, toluene, ethylbenzene and xylenes solubility in water. Deviations from experimental data are presented in Table 5.7.

Table 5.7: Deviations between the GC-PR-CPA model and experimental data for aromatic hydrocarbons – water binary systems

Groups	Compounds	Absolute Error [mole fraction]		AAD [%]	EE [%]	Temperature range [K]	Pressure range
		Min	Max	[,0]	[,.]	8. []	[MPa]
CH _{aro}	Benzene	4.0.10 ⁻⁸	8.5.10 ⁻⁴	5	7	260 - 572	0.1 – 81
	Toluene	2.3.10-7	4.1.10 ⁻⁵	7		273 - 583	0.1 – 61
- CIII	Ethylbenzene	2.1.10-7	1.8.10-5	13		273 - 393	0.1 – 7
CH _{aro} , - C _{aro}	<i>m</i> -Xylene	5.5.10-7	1.7.10 ⁻⁵	17	10	273 - 318	0.1
-	o-Xylene	1.6.10-7	7.3.10 ⁻⁶	15		273 - 343	0.1
	<i>p</i> -Xylene	1.1.10 ⁻⁶	2.1.10 ⁻⁵	21		273 - 363	0.1

The model is in good agreement with experimental data, especially for benzene and toluene. It under predicts ethylbenzene solubility in water, but is still in the confidence interval of the experimental error. Data for xylenes are scattered. But in general, the model seems to under predict *p*-xylene solubility and over predict for the two others. Equation (5.2) is also valid for aromatic hydrocarbons. Preliminary results have been published [5.9]. However, to improve the model, parameters of the GC-PR-CPA EoS have been readjusted as well as the parameters of Equation (5.2) to the data presented on Figure 5.7 and Figure 5.8. Parameters given by Tsonopoulos [5.2] and the ones readjusted are presented in Table 5.8.

Compounds	Correlation	Я [-]	Ø [K]	C [-]	T _{min} [K]
Benzene	Tsonopoulos [5.2]	-192.48	8053.11	27.67	290.99
	Readjustment	-171.09	6999.75	24.54	285.27
Toluene	Tsonopoulos [5.2]	-221.74	9274.79	31.87	291.00
	Readjustment	-221.74	9274.79	31.86	291.08
Ethylbenzene	Tsonopoulos [5.2]	-263.22	11024.75	37.89	291.00
	Readjustment	-261.26	11021.60	37.54	293.56

Table 5.8: Benzene, toluene and ethylbenzene solubility in water with Equation (5.2)

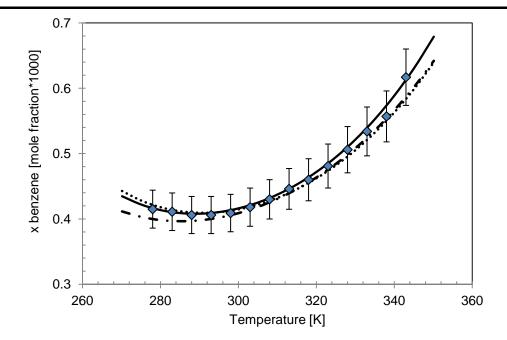


Figure 5.7: Benzene solubility in water at atmospheric pressure (**•**) **[5.15]**. (-) *GC-PR-CPA model.* (....) *Tsonopoulos correlation.* (--) *Readjusted Tsonopoulos correlation. Error bar:* ± 7%

Deviations from these experimental data are 3% for the GC-PR-CPA model and 2% for the correlation with both sets of parameters.

The temperature of the minimum of solubility predicted by the GC-PR-CPA model is 290.12 K, close to the one given by Tsonopoulos (see Table 5.8) and Bohon and Claussen (291.15 K) [5.16]. A seen on Figure 5.7, the readjusted correlation represents well the solubility at higher temperatures, but does not reproduce accurately the minimum of solubility, explaining the lower predicted temperature.

Figure 5.8 compares experimental solubility of toluene and ethylbenzene in water with the GC-PR-CPA model and correlations.

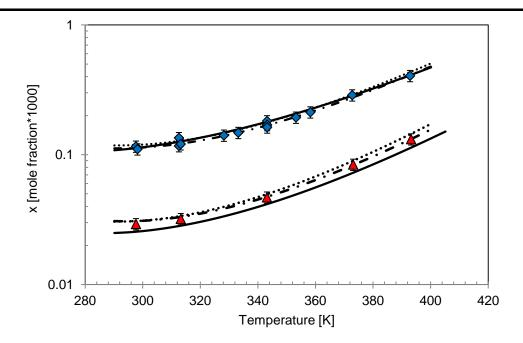


Figure 5.8: Toluene (♦) and Ethylbenzene (▲) solubilities in water at 0.5 MPa [5.17].
(-) GC-PR-CPA model. (·····) Tsonopoulos correlation. (– •) Readjusted Tsonopoulos correlation. Error bar: ± 10%

The GC-PR-CPA model deviates from 5% and 12% for the toluene – water system and the toluene –water system, repectively. The original equation (5.2) deviates respectively from 5 % and 7%, while the readjusted one presents deviations of 3% and 2%.

Bohon and Claussen [5.16] measured a temperature of the minimum of solubility of 291.15 K for aromatic hydrocarbons. The temperature predicted by the GC-PR-CPA model is 292.08 K for the toluene – water system and 291.32 K for the ethylbenzene – water system, which is close to the experimental measurements. Even if the model under predicts the solubility for the ethylbenzene – water system, the temperature of the minimum of solubility is well determined.

5.2.7. Gases

In this part, predictions for acid (CO₂ and H_2S) and inert (N₂ and H_2) gases are presented. Deviations from experimental data are given in Table 5.9.

Table 5.9: Deviations between the GC-PR-CPA model and experimental data for acid gases – water and inert gases – water binary systems

Groups	Compounds	Absolute Error [mole fraction]		AAD	EE	Temperatu re range	Pressure range
		Min	Max	[%]	[%]	[K]	[MPa]
	Carbon dioxide (solvation)	7.1.10 ⁻⁸	4.1.10 ⁻²	7	7	272 (07	0.008 80
CO ₂	Carbon dioxide	9.6.10 ⁻⁷	9.6.10 ⁻³	8	7	273 - 607	0.008 - 80
	(no solvation) Hydrogen sulphide (solvation)	0	1.8.10 ⁻²	7			
H_2S	Hydrogen sulphide	0	8.4.10 ⁻³	10	7	273 – 594	0.04 - 21
N2	(no solvation) Nitrogen	4.0.10-7	3.4.10-4	9	2.5	273 - 589	0.1 - 61
H ₂	Hydrogen	1.5.10-7	3.5.10-3	7	10	273 - 423	0.1 – 101

In general, the GC-PR-CPA model is in good agreement with experimental data. Deviations are more important at low temperatures and high pressures, but still accurate within the experimental error.

The model took also into account the solvation of carbon dioxide and hydrogen sulphide in water. A comparison is done for these systems between predictions taking into solvation and without solvation (Figure 5.9 and Figure 5.10). For hydrogen sulphide, solvation is clearly improving predictions. For carbon dioxide, it improves predictions at higher temperatures, but presents some discrepancies at lower ones, still acceptable considering the experimental error.

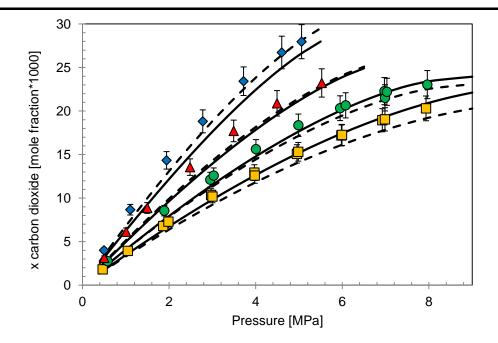


Figure 5.9: Carbon dioxide solubility in water at 288.26 K (\blacklozenge), 298.28 K (\blacktriangle), 308.2 K (\bullet) and 318.23 K (\bullet) [5.18]. (-) GC-PR-CPA model + solvation. (--) GC-PR-CPA without solvation. Error bar: $\pm 7\%$

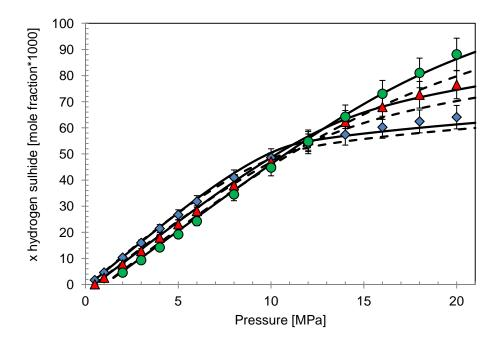


Figure 5.10: Hydrogen sulphide solubility in water at 393.15 K (\diamond), 423.15 K (\blacktriangle) and 453.15 K (\bullet) [5.19]. (-) GC-PR-CPA model + solvation. (--) GC-PR-CPA without solvation. Error bar: $\pm 5\%$

The GC-PR-CPA is also able to predict accurately water content in gases, within the experimental error. The example of water content in carbon dioxide at four temperatures is shown on Figure 5.11. Deviations are about 6% for these data.

Predictions with and without solvation are similar at lower pressures. However, there is a difference at high pressures (see Figure 5.12). In this case, taking into account solvation improves predictions and the behaviour is better reproduced.

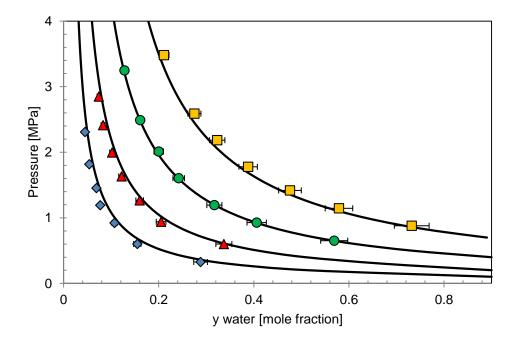


Figure 5.11: Water content in carbon dioxide at 373.15 K (\blacklozenge), *393.15 K* (\blacktriangle), *413.15 K* (\bullet) *and 433.15 K* (\bullet) [**5.20**]. (-) *GC-PR-CPA model. Error bar:* ± 5%

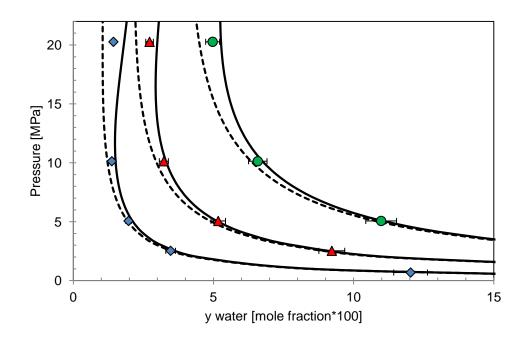


Figure 5.12: Water content in carbon dioxide at 366.48 K (\blacklozenge),394.26 K (\blacktriangle) and 422.04 K (\bullet) [5.21]. (-) GC-PR-CPA model + solvation. (--) GC-PR-CPA without solvation. *Error bar:* ± 5%

5.2.8. Alcohols

The model has been extended to alcohols. Deviations for water – methanol and water – ethanol systems are given in Table 5.10.

Table 5.10: Deviations between the GC-PR-CPA model and experimental data for alcohol – water binary systems

Groups	Compounds		AAI	D [%]	Temperature	Pressure range	
0100	compounds	Р	у	y alcohol	range [K]	[MPa]	
CH ₃ OH	Methanol	2	5	5	308 - 442	0.006 – 2	
C ₂ H ₅ OH	Ethanol	7	7	10	283 - 548	0.002 - 10	
СН _{3,0Н} , _	n-Propanol	5	10	15	273 - 373	7.10 ⁻⁴ – 0.1	
СН _{2,ОН} , ОН	<i>n</i> -Butanol	10	12	24	298 - 444	9.10 ⁻⁴ – 0.5	
	<i>n</i> -Hexanol	9	1	30	294 - 430	$1.10^{-4} - 0.1$	

The GC-PR-CPA model is in good agreement with experimental data for systems with methanol and ethanol. It is able to represent the alcohols solubility in water but also the alcohol and the water content. As seen on Figure 5.13, the water – ethanol system presents an azeotrope. The model predicts an azeotrope but at higher ethanol molar fractions.

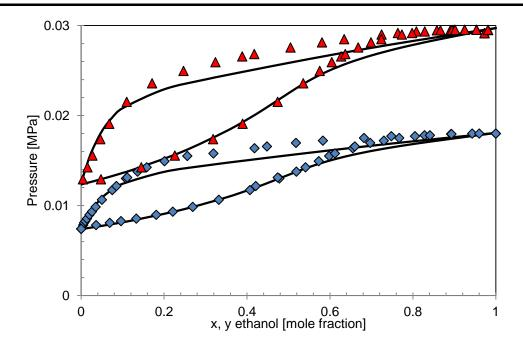


Figure 5.13: Phase equilibria of the binary system water – ethanol at 313.15 K (\blacklozenge) [5.22] and 323.15 K (\blacklozenge) [5.23]. (-) GC-PR-CPA model. Error bar: ± 5%

For systems with other alcohols, the model presents some deviations with experimental data, especially for the vapour phase.

Freezing points have been taken into account for methanol – water and ethanol – water binary systems. The model is able to predict freezing points with an accuracy of 1.1% for the methanol – water system and 1.4% for the ethanol – water system.

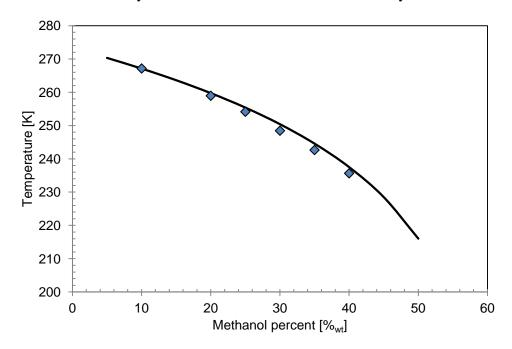


Figure 5.14: Freezing points of the binary system water – methanol at 313.15 K [5.24]. (-) *GC-PR-CPA model.*

5.3. BINARY SYSTEMS WITH METHANOL

To predict hydrate stability zone with methanol as an inhibitor, it is first important to well represent it with the other compounds present. In this part, the results for binary systems of hydrocarbons or single gases with methanol are presented.

5.3.1. Normal Alkanes

As for water, binary systems normal alkanes – methanol have been considered. Group parameters have been determined for methane – methanol system using flash calculations, while bubble point calculations have been employed for the others. That is why, deviations with experimental data are given either on solubility or on pressure.

Table 5.11: Deviations between the GC-PR-CPA model and experimental data for methane – methanol binary system

Crown	Compound		AAD [%]	Temperature	Pressure	
Group		x methane	y methane	y methanol	range [K]	range [MPa]
CH ₄	Methane	8	1.3	23	183 - 472	0.1 – 250

Table 5.12: Deviations between the GC-PR-CPA model and experimental data for normal alkanes – methanol binary system

Groups	Compounds		AAD [%	.]	Temperature	Pressure range
-	F F F F F F F F F F	Р	У	y methanol	range [K]	[MPa]
C ₂ H ₆	Ethane	12	0.1	7	184 - 373	0.06 - 7
	Propane	6	4	14	293 - 474	0.06 – 9
	<i>n</i> -Butane	4	7	8	264 - 470	0.06 - 140
СН ₃ , СН ₂	<i>n</i> -Pentane	3	4	7	270 - 423	0.05 - 140
	<i>n</i> -Hexane	7	6	7	255 - 513	0.02 – 151
	<i>n</i> -Heptane	9	11	3	268 - 540	0.01 – 151

Groups	Compounds _		AAD [9	%]	Temperature – range [K]	Pressure range
		Р	У	y methanol		[MPa]
	<i>n</i> -Nonane	4	-	-	416 - 537	1 - 8
	<i>n</i> -Decane	3	-	-	422 - 540	1 – 8
CH ₃ , CH ₂	<i>n</i> -Dodecane	3	-	-	278 - 536	0.1 – 9
CH ₂	<i>n</i> - Tetradecane	2.5	-	-	298 - 535	0.1 – 9
	<i>n</i> - Hexadecane	5	-	-	298 - 318	5.10 ⁻⁴ - 0.04

Table 5.12 (to be continued): Deviations between the GC-PR-CPA model andexperimental data for normal alkanes – methanol binary system

As seen in Table 5.11 and Table 5.12, the model is in good agreement with experimental data. However, it presents some discrepancies for methanol content in light hydrocarbons. Despite many different adjustments, using flash or bubble point calculations with different data, the results have not been improved.

5.3.2. Branched Alkanes

Bubble point calculations have been applied to determine the parameters for branched alkanes – methanol systems. Deviations are presented in Table 5.13.

Table 5.13: Deviations between the GC-PR-CPA model and experimental data for branched alkanes – methanol binary systems

Groups	Compounds		AAD	[%]	Temperature	Pressure range
		Р	У	y methanol	range [K]	[MPa]
	<i>i</i> -Butane	5.5	3	18	273 - 423	0.03 – 5
CH ₃ , CH ₂ , CH	<i>i</i> -Pentane	2	2	11	297 - 305	0.1
	2,3- Dimethylbutane	3	3	6	283 - 334	0.1

As for normal alkanes, the methanol content is better described for heavier hydrocarbons, but it is able to represent the shape of the phase equilibrium (see Figure 5.15).

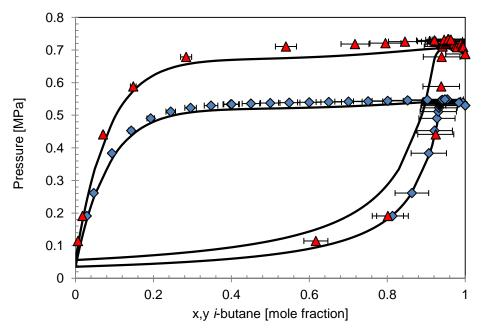


Figure 5.15: Phase equilibria of the binary system i-butane – methanol at 313.06 K (\blacklozenge) *and 323.15 K* (\blacktriangle) [5.25]. (-) *GC-PR-CPA model. Error bar:* ± 5%

5.3.3. Naphthenic Hydrocarbons

Naphthenic hydrocarbons – methanol systems form an azeotrope. As seen on Figure 5.16, the model reproduces this behaviour.

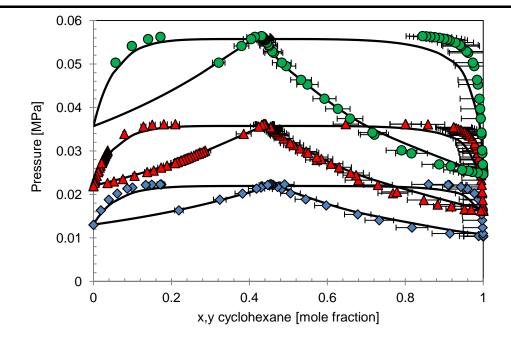


Figure 5.16: Phase equilibria of the binary system cyclohexane – methanol at 293.15 K (\blacklozenge), 303.15 K (\blacktriangle) [5.26] and 313.15 K (\bullet) [5.27]. (-) GC-PR-CPA model. Error bar: ± 5%

There are some discrepancies in the vapour phase, but as seen in Table 5.14, the model is globally accurate within the experimental error. However, the model is not able to predict LLE for these systems.

Table 5.14: Deviations between the GC-PR-CPA model and experimental data for naphthenic hydrocarbons – methanol binary systems

~	Compounds -		AAD	[%]	_ Temperature range [K]	Pressure
Groups		Р	у	y methanol		range [MPa]
CH _{2,cyclic}	Cyclohexane	4	5	18.5	278 - 333	0.01 – 14
CH _{2,cyclic} , CH _{cyclic} /	Methylcyclopentane	13	5	11	296 - 345	0.1 – 120
C _{cyclic}	Methylcyclohexane	2	3	1	298 - 318	0.03 - 0.1

5.3.4. Aromatic Hydrocarbons

The benzene – water system shows an azeotrope. The model is able to reproduce the azeotrope and is in general in good agreement with experimental data, but there are some discrepancies for methanol content. For the other systems, the model is accurate

and reproduces the shape of the equilibrium (Figure 5.17), except for o-xylene (Table 5.15).

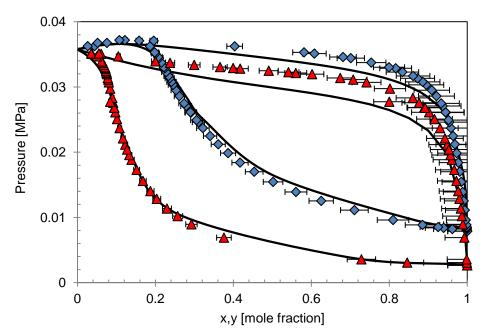


Figure 5.17: Phase equilibria of the binary systems toluene – methanol (\blacklozenge) and p-xylene – methanol (\blacktriangle) at 313.15 K [5.28]. (-) GC-PR-CPA model. Error bar: $\pm 5\%$

Table 5.15: Deviations between the GC-PR-CPA model and experimental data for aromatic hydrocarbons – methanol binary systems

Groups	Compounds _		AAD [%	6]	Temperature	Pressure
F *		Р	У	y methanol	range [K]	range [MPa]
CH _{aro}	Benzene	5	9	25	298 - 353	0.02 - 0.1
	Toluene	4	8	8	313 - 383	0.008 - 0.1
CII	Ethylbenzene	7	12.5	1	338 - 407	0.1
CH _{aro} , C _{aro}	o-Xylene	24	49	3	336 - 415	0.1
	<i>p</i> -Xylene	8	11	4	313 - 409	0.003 - 0.01

5.3.5. Gases

As for the methane – methanol system, predictions deviate from experimental data for methanol content in carbon dioxide. The accuracy is greater for the methanol content in hydrogen sulphide and nitrogen, even if discrepancies are observed at higher temperatures. Regarding to gases solubility in methanol, the model is accurate at low

pressures, but deviates significantly near the critical region. But this is inherent to the model [5.29]. For the three other systems, their solubility is well reproduced, with some deviations at low temperatures and high pressures, still acceptable with the experimental uncertainty.

Table 5.16: Deviations between the GC-PR-CPA model and experimental data for acid gases – methanol and inert gases – methanol binary systems

Groups	Compounds		AAD [%	6]	Temperature - range [K]	Pressure
		Р	У	y methanol		range [MPa]
CO ₂	Carbon dioxide	11	3	26	213-478	0.1 – 19
H_2S	Hydrogen sulphide	6	6	21	223 - 448	$2.10^{-4} - 11$
N ₂	Nitrogen	10	0.4	13.5	213 - 373	0.1 – 108
H_2	Hydrogen	10	0.14	27	213 - 477	0.04 – 110

5.3.6. Alcohols

As seen in Table 5.17, the model is in relative good agreement for alcohol – methanol systems. Their behaviour is accurately reproduced within the experimental error.

Table 5.17: Deviations between the GC-PR-CPA model and experimental data for alcohols – methanol binary systems

Groups	Compounds _		AAD [%	6]	Temperature range [K]	Pressure range
		Р	у	y alcohol		[MPa]
СН _{3,0Н} , СН _{2,ОН} , ОН	<i>n</i> –Propanol	4	4	7	273 - 370	$5.10^{-4} - 0.1$
	<i>n</i> –Butanol	6	5	22	298 - 559	0.001 – 7
	<i>n</i> –Pentanol	8	4	24	313 - 410	$9.10^{-4} - 0.1$
	<i>n</i> -Decanol	10	-	-	293 - 323	$210^{-6} - 0.06$

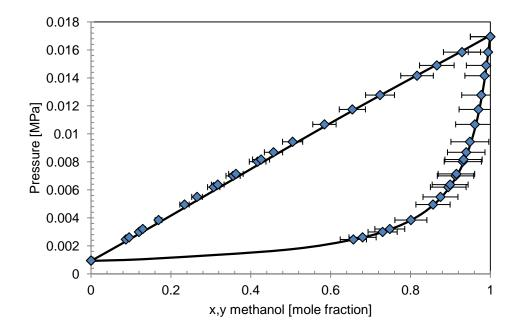


Figure 5.18: Phase equilibria of the binary systems n-butanol – methanol at 298.15 K (•) [5.30]. (-) *GC-PR-CPA model. Error bar:* ± 5%

5.4. BINARY SYSTEMS WITH ETHANOL

Ethanol is also a hydrate inhibitor and therefore its behaviour with hydrocarbons and gases is of interest.

5.4.1. Normal Alkanes

Flash and bubble point calculations have been used to determine group parameters for n-alkane – ethanol systems. As seen in Table 5.18, the model seems to deviate a lot for methane – ethanol and ethane – ethanol systems. In fact, it fails near and in the critical region, which is inherent to the model. The same analysis can be done for the propane – ethanol system.

Referring to Table 5.19, the model is in general in good agreement with experimental data for other alkanes and reproduces the azeotropic behaviour of *n*-alkane – ethanol systems (with $5 \le n \le 8$).

Table 5.18: Deviations between the GC-PR-CPA model and experimental data for methane – ethanol and ethane – ethanol binary systems

Groups	Compounds		AAD [%]]	Temperature	Pressure range
F		X	У	y ethanol	range [K]	[MPa]
CH ₄	Methane	10	5	12	280 - 498	0.5 - 36
C ₂ H ₆	Ethane	21	5	18	298 - 498	0.3 – 12

Table 5.19: Deviations between the GC-PR-CPA model and experimental data for normal alkanes – ethanol binary systems

Groups	Compounds		AAD [%]	Temperature – range [K]	Pressure range [MPa]
		Р	У	y ethanol		
CH ₃ ,	Propane	10.5	1.5	20.5	273 - 500	0.03 - 6
	<i>n</i> -Butane	11	0.7	9	283 - 500	0.006 - 9
CH ₂	<i>n</i> -Pentane	12	8	6	303 - 500	0.03 - 6
-	<i>n</i> -Hexane	7	4	4.5	298 - 508	0.01 - 6

Chapter 5 – Application of the GC-PR-CPA Model

Groups	Compounds _		AAD [%]	Temperature — range [K]	Pressure range [MPa]
		Р	у	y ethanol		
	<i>n</i> -Heptane	6	8	6	303 - 523	0.004 - 6
-	<i>n</i> -Octane	9	6	2	308 - 359	0.004 - 0.1
CH ₃ , CH ₂	<i>n</i> -Nonane	5	3.5	0.4	343	0.006 - 0.07
-	<i>n</i> -Decane	3	11	2	307 - 447	0.1
-	<i>n</i> -Undecane	12	35	0.8	333 - 353	6.10 ⁻⁴ – 0.1

Table 5.19 (to be continued): Deviations between the GC-PR-CPA model andexperimental data for normal alkanes – ethanol binary systems

5.4.2. Branched Alkanes

Limited data are available for branched alkanes with ethanol systems. However, as seen in Table 5.20, the model is in good agreement with the experimental data found, for the limited range of temperature and pressure.

Table 5.20: Deviations between the GC-PR-CPA model and experimental data for branched alkanes – ethanol binary systems

Groups	Compounds		AAD [%	6]	Temperature	Pressure range
	r r	P y y ethanol		range [K]	[MPa]	
	<i>i</i> -Butane	1	0.3	4	309 - 364	0.02 - 2
CH ₃ ,	<i>i</i> -Pentane	3	7	3	300 - 352	0.02 - 0.2
CH ₂ , CH	2,3- Dimethylbutane	2.5	2	2.5	325 - 343	0.1

5.4.3. Naphthenic Hydrocarbons

Figure 5.19 illustrates the accuracy of the model for naphthenic hydrocarbons with ethanol systems. The model reproduces the azeotropic behaviour and is in good agreement with experimental data within the experimental error (Table 5.21) in the limited range of pressure and temperature of data found.

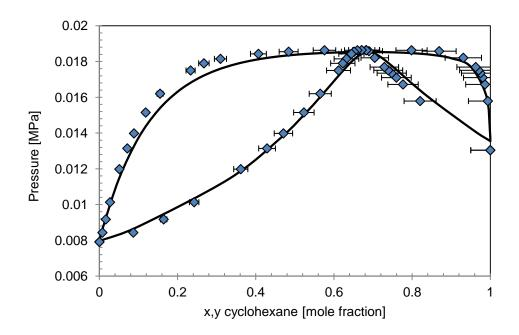


Figure 5.19: Phase equilibria of the binary systems cyclohexane – ethanol at 298.15 K (•) [5.31]. (-) *GC-PR-CPA model. Error bar:* ± 5%

Table 5.21: Deviations between the GC-PR-CPA model and experimental data for naphthenic hydrocarbons – ethanol binary systems

Groups	Compounds		AAD [%	6]	Temperature	Pressure range
010 0 F	P y y ethanol		range [K]	[MPa]		
	Cyclopentane	3	1.5	5	323 - 374	0.1 – 0.5
CH _{2,cyclic}	Cyclohexane	2	3.5	6	278 - 338	0.002 - 0.1
CH _{2,cyclic} , CH _{cyclic}	Methyl- cyclopentane	1	3	3	333 - 349	0.1
/_C _{cyclic}	Methyl- cyclohexane	1	3	2	345 - 369	0.1

5.4.4. Aromatic Hydrocarbons

As for systems with water and methanol, the model is in good agreement with experimental data for benzene – ethanol, toluene – ethanol and ethylbenzene – ethanol systems. However, deviations are more important for xylene – ethanol systems.

Table 5.22: Deviations between the GC-PR-CPA model and experimental data for aromatic hydrocarbons – ethanol binary systems

Groups	Compounds		AAD [9	%]	Temperature	Pressure range
F *	F	Р	У	y ethanol	range [K]	[MPa]
CH _{aro}	Benzene	2.5	4	5	294 - 347	0.008 - 0.1
	Toluene	7	13	5	286 - 383	0.004 - 0.1
	Ethylbenzene	3	10	2	350 - 409	0.1
CH _{aro} ,	<i>m</i> -Xylene	34	76	50	298 - 408	0.004 - 0.1
C _{aro}	o-Xylene	12	29	22	308 - 411	0.003 - 0.1
	<i>p</i> -Xylene	13	22	7	313 - 409	0.003 - 0.1

An example is shown on Figure 5.20.

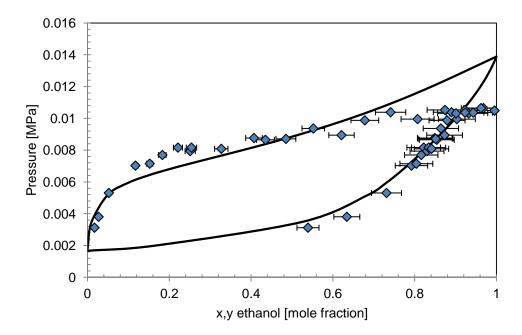


Figure 5.20: Phase equilibria of the binary systems o-xylene – ethanol at 308.15 K (\blacklozenge) **[5.32]**. (-) *GC-PR-CPA model. Error bar:* \pm 5%

Limited data are available, and in the case of *o*-xylene – ethanol system the shape seems to be incoherent. Indeed, the vapour pressure of ethanol at 308.15 K is 0.0138 MPa, according to Scatchard and Satkiewicz [5.33] and Singh and Benson [5.34]. But data show a vapour pressure at 0.01 MPa, explaining the difference in the shape of the equilibrium.

5.4.5. Gases

For acid gases, only data for carbon dioxide have been found. The model is accurate only in the subcritical region and over predicts the critical region. For the nitrogen – ethanol system, the model over predicts ethanol content, but is accurate for nitrogen solubility. As for hydrogen, the model is accurate in general, but there are discrepancies at high temperatures and high pressures.

Table 5.23: Deviations between the GC-PR-CPA model and experimental data for carbon dioxide – ethanol and inert gases – ethanol binary systems

Groups	Groups Compounds		AAD [%]		Temperature	Pressure range	
-	-	•		y ethanol	range [K]	[MPa]	
CO ₂	Carbon dioxide	18	2	48	283 - 496	0.09 – 15	
N_2	Nitrogen	6	0.9	38	298 - 398	0.1 – 10	
H ₂	Hydrogen	15	13	10	213 - 508	0.1 – 34	

5.5. BINARY SYSTEMS WITH ALCOHOLS

Alcohols have also been added to the model but parameters adjustment is still in progress. It has been done for water – alcohol (see 5.2.8), alcohol – alcohol and methane- alcohols binary systems

5.5.1. Normal Alkanes

Limited data are available for methane – alcohol systems. Deviations are presented in Table 5.24. The model in in good agreement with experimental data but presents some deviations in alcohol content representation.

Table 5.24: Deviations between the GC-PR-CPA model and experimental data for alkanes – alcohols binary systems

Alkane	Alcohols		AAD [%)]	Temperature	Pressure range	
	_	X	У	y alcohol	range [K]	[MPa]	
Methane	<i>n</i> -Propanol	2	0.1	26	313 - 333	1 – 10	
	<i>n</i> -Heptanol	6	-	-	298	0.1	

5.5.2. Alcohols

Table 5.25 presents deviations for alcohol – alcohol systems. The model is accurate for all these systems. There are some discrepancies at higher temperatures, but behaviours are well represented in general.

Table 5.25: Deviations between the GC-PR-CPA model and experimental data for alcohol – alcohol binary systems

Alcohol (1)	Alcohol (2)	A ol (2)			Temperature	Pressure range
(_)	(_)	Р	y 1	y 2	- range [K]	[MPa]
	<i>n</i> -Butanol	1	1.5	1	313 - 391	$3.10^{-3} - 0.1$
<i>n</i> -Propanol	<i>n</i> -Pentanol	2	2	10	313 - 411	$9.10^{-4} - 0.1$
1	<i>n</i> -Hexanol	1	-	-	356 - 411	0.05 - 0.1
	n-Decanol	5	-	-	293 - 323	$2.10^{-6} - 0.01$
<i>n</i> -Butanol	<i>n</i> -Pentanol	5	5	17	313 - 371	$9.10^{-4} - 0.02$
	<i>n</i> -Pentanol	7	2	5	331 - 388	$3.10^{-3} - 0.02$
<i>n</i> -Hexanol	<i>n</i> -Heptanol	10	3	5	344 - 406	$3.10^{-3} - 0.02$
	<i>n</i> -Octanol	2	1	8	356 - 391	4.10 ⁻³ – 0.01
<i>n</i> -Octanol	<i>n</i> -Nonanol	8	2	3	361 - 418	1.10-3 - 0.01

5.6. VAPOUR-LIQUID EQUILIBRIUM OF MULTICOMPONENT SYSTEMS

The model is tested here for multi-component systems. First, two ternary systems are considered, including the three principal associating compounds studied in this work, water, methanol and ethanol. Then predictions for a more complex system with water are presented.

5.6.1. Ternary Systems

The first ternary system is a mixture of methane, water and methanol. The feed composition is presented in Table 5.26. This system has been studied over three temperatures (280.25, 298.77 and 313.45 K).

Table 5.26: Feed composition of each component (mole %) of MIX 8 [5.35]

Compounds	MIX 8
Methane	25.0
Water	46.3
Methanol	28.7

Table 5.27: Deviations between the GC-PR-CPA model and experimental data for MIX 8

Compounds	Absolute Error	[mole fraction]	AAD [%]	
Compounds	x*10 ⁻³	y*10 ⁻⁴	x	У
Methane	3.6	3.9	47	0.04
Water	0.29	0.66	0.05	9.2
Methanol	4	3.9	1.1	9.1

Deviations between experimental and predicted data are given in Table 5.27. The model presents important deviations for methane composition in the liquid phase. But as seen in 5.3, there are more discrepancies in the predictions of hydrocarbons solubilities in methanol at low temperatures, conditions met here. It would explain this high deviation.

Another mixture composed of water, methanol and ethanol [5.36] is studied. Experimental measurements have been done at atmospheric pressure at several temperatures. Pressure and vapour compositions have been predicted and deviations are given in Table 5.28.

Table 5.28: Deviations between the GC-PR-CPA model and experimental data for MIX 9

Commounda	Absolute Error [AAD [%]		
Compounds	Р	y*10 ⁻²	Р	у
Water		1.2		6.4
Methanol	3.05.10-3	1.2	3.0	4.1
Ethanol	_	1.8		5.8

As seen in Table 5.28, the model is in good agreement with experimental data for methanol in vapour phase, considering an experimental error of 5% and for bubble pressure. Deviations for water and ethanol in the vapour phase are mainly due to the discrepancies already seen for the water –ethanol binary system, but predictions are still acceptable, since it is close to 5%.

5.6.2. Multicomponent System

Water distribution in gas production systems has been studied few years ago [5.37]. One of the multicomponent systems, defined in Table 5.29 as MIX 10, is considered here to validate the model. The system MIX 10 + water shows vapour – liquid – liquid equilibrium at pressures and temperatures of study.

Compounds	MIX 10
Methane	23.5
Ethane	5.6
Propane	8.9
<i>n</i> -Butane	8.9
<i>n</i> -Heptane	13.1
<i>n</i> -Decane	16.4
Toluene	23.6

 Table 5.29: Composition of each component (mole %) of mixture MIX 10 [5.37]

Deviations between experimental and predicted data are given for both organic and vapour phases.

Table 5.30: Deviations between the GC-PR-CPA model and experimental data for MIX10

Compounds	Absolute Error [mole fraction]		AAD [%]		EE[%]	
-	x*10 ⁻³	y*10 ⁻³	x	У	x	У
Methane	11.4	20.3	16.2	2.7	12	3
Ethane	1.2	7.3	4.7	7.0	12	5
Propane	7.8	18.5	9.0	9.3	14	5
<i>n</i> -Butane	1.3	3.7	1.2	15.5	11	10

Table 5.30 (to be continued): Deviations between the GC-PR-CPA model andexperimental data for MIX 10

Compounds		Absolute Error [mole fraction]		[%]	EE[%]	
-	x*10 ⁻³	y*10 ⁻³	x	У	X	У
<i>n</i> -Heptane	4.1	0.39	2.3	24.3	11	15
<i>n</i> -Decane	4.0	0.013	1.9	15.2	10	15
Toluene	5.2	0.47	1.7	23.7	8	15
Water	1.1	0.25	139	10.6	12	15

Considering the organic phase, the model is in general in good agreement with experimental data, within experimental errors (Figure 5.22). However, the model over predicts methane composition (Figure 5.21), and fails significantly to predict water composition (over prediction with an order of magnitude of 10).

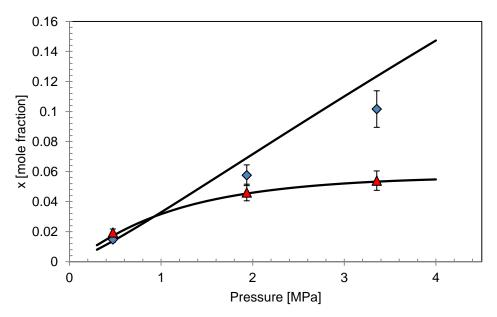


Figure 5.21: Compositions of methane (\blacklozenge) *and ethane* (\blacklozenge) *in organic phase of MIX 10 at 298.1 K.* (-) *GC-PR-CPA model. Error bar from* [5.37]: ± 12%

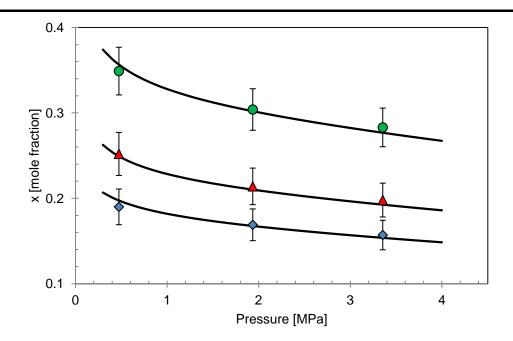


Figure 5.22: Compositions of n-heptane (\blacklozenge), n-decane (\blacktriangle) and toluene (\bullet) in organic phase of MIX 10 at 298.1 K. (-) GC-PR-CPA model. Error bars from [5.37]: \pm 11%, \pm 10% and \pm 8%.

As for the vapour phase, the model is in general in good agreement with experimental data, within the experimental error (see Figure 5.23 and Figure 5.24).

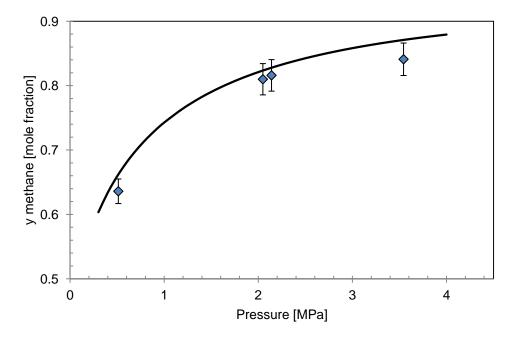


Figure 5.23: Compositions of methane (\blacklozenge) in vapour phase of MIX 10 at 298.1 K. (-) GC-PR-CPA model. Error bar from [5.37]: $\pm 3\%$

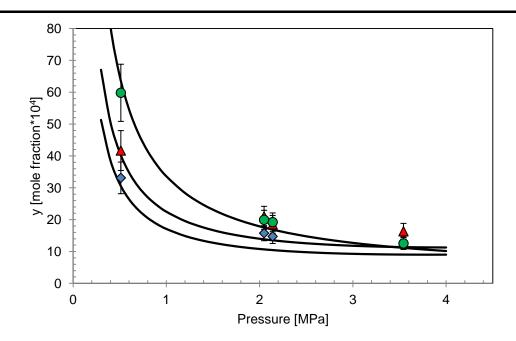


Figure 5.24: Compositions of n-heptane (\blacklozenge), *toluene* (\blacklozenge) *and water* (\bullet) *in vapour phase of MIX 10 at 298.1 K.* (-) *GC-PR-CPA model. Error bar from* [5.37]: ± 15%

5.7. HYDRATE STABILITY ZONE

Hydrate dissociation points have been measured for eight systems. Predictions of hydrate dissociation curves are presented here for two systems with and without hydrate inhibitors.

5.7.1. Binary System

Hydrate stability zone for the binary system 80% methane + 20% hydrogen sulphide is predicted here with the GC-PR-CPA model. As seen on Figure 5.25, predictions must be calculated for the different aqueous fractions defined to better represent experimental data.

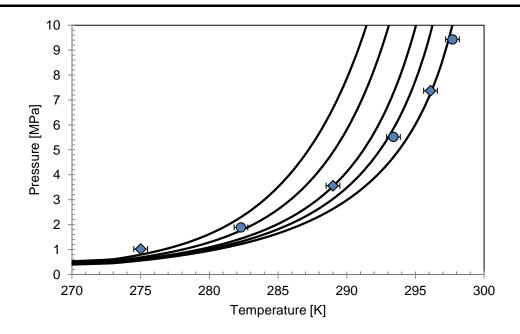


Figure 5.25: Hydrate dissociation points of 80% methane + 20% hydrogen sulphide system. (-) GC-PR-CPA model for different aqueous fractions (from the left to the right: 0.98, 0.96, 0.94, 0.91, 0.82). Error bar: \pm 0.5 K.

5.7.2. Multicomponent System

Hydrate stability zone is also predicted for MIX 5 with deionised water. As seen on Figure 5.26, the model is in good agreement with experimental data.

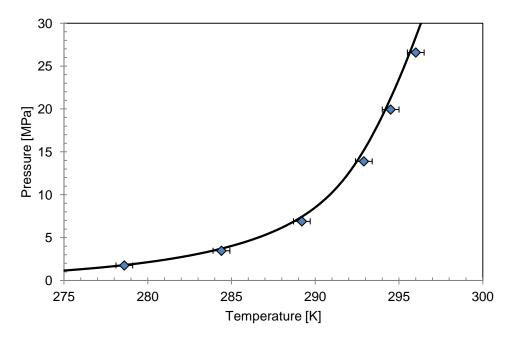


Figure 5.26: Hydrate dissociation points of MIX 5 with deionised water. (-) GC-PR-CPA model. Error bar: ±0.5 *K.*

When considering thermodynamic inhibitors, the model is in good agreement with experimental data for MIX 5 with $25\%_{wt}$ of methanol but presents some discrepancies for the mixture with $25\%_{wt}$ of ethanol (see Figure 5.27). It is certainly related to the deviations already seen in phase equilibria predictions. It is also relatively accurate for higher concentrations of methanol, with small deviations at low temperatures (Figure 5.28), but presents higher deviations for systems with ethanol.

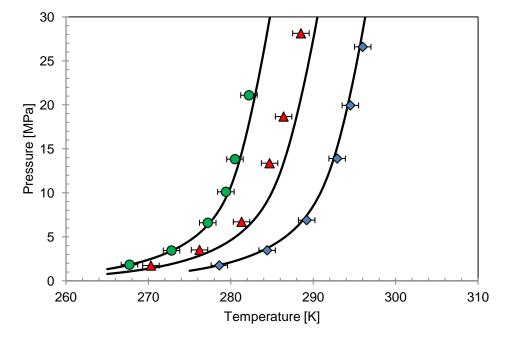


Figure 5.27: Hydrate dissociation points of MIX 5 with deionised water (\blacklozenge), 25%_{wt} ethanol (\blacktriangle) and 25%_{wt} methanol (\bullet). (-) GC-PR-CPA model. Error bar: ±0.5 K.

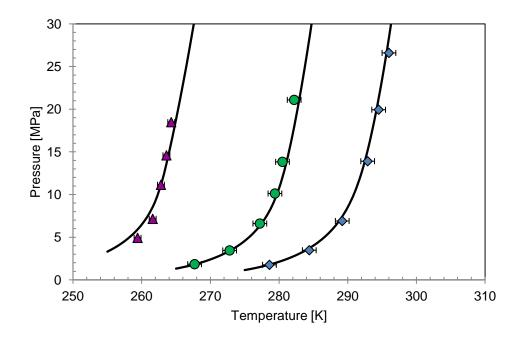


Figure 5.28: Hydrate dissociation points of MIX 5 with deionised water (\blacklozenge), 25%_{wt} methanol (\blacklozenge) and 50%_{wt} methanol (\blacktriangle). (-) GC-PR-CPA model. Error bar: ±0.5 K.

5.8. ENTHALPIES OF MIXING

5.8.1. Definition

The enthalpy of mixing represents the non ideality of the mixture. For mixtures with few polar and few associating compounds (e.g. alkane mixtures), h^M is negligible. But it is not the case for systems with water (e.g. hydrocarbons – water mixtures), which are asymmetrical systems and present highly nonideal behaviour.

The enthalpy of mixing, and not the excess enthalpy as it is mistakenly named by some authors [5.38], can be experimentally measured with a calorimeter.

The enthalpy of mixing of N components systems at a given temperature T, pressure P and composition z is given by Equation (5.4) [5.38].

$$h^{M}(T,P,z) = h(T,P,z) - \sum_{i=1}^{N} z_{i} h_{i,pure}^{stable\ state}(T,P)$$

(5.4)

Where $h_{pure,i}^{stable \ state}(T,P)$ is the molar enthalpy of a pure compound i at the same conditions (T and P) as the mixture in its stable state.

As for the excess enthalpy, it can be expressed in function of the mixing enthalpy:

$$h^{E}(T, P, z) = h^{M}(T, P, z) - h^{M, id}(T, P, z)$$

(5.5)

where $h^{M,id}$ is:

$$h^{M,id}(T,P,z) = \sum_{i=1}^{N} z_i \left[h_{i,pure}^{same \, state \, as \, the \, mixture}(T,P) - h_{i,pure}^{stable \, state}(T,P) \right]$$

(5.6)

When the mixture is ideal and the pure compounds are in the same state as the mixture, $h^{M,id}$ is equal to zero. It is the restricted case where the enthalpy of mixing is equal to the excess enthalpy.

5.8.2. Predictions of Enthalpies of Mixing

Enthalpies of mixing are predicted for three binary systems with water at different temperatures and pressures. The compounds chosen refer to the different families presented previously: hydrocarbons with propane and benzene and gases with nitrogen. The first system is water – propane at atmospheric pressure. As seen on Figure 5.29, the model is in good agreement with experimental data, within the experimental error.

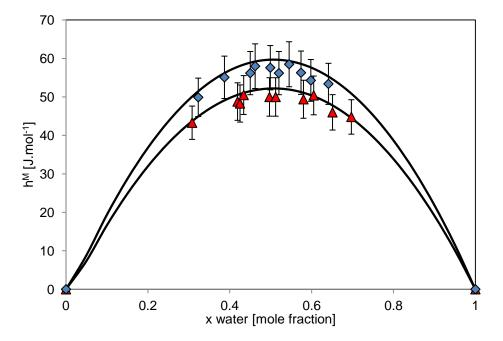


Figure 5.29: Enthalpies of mixing at atmospheric pressure of the binary system water – propane at 383.2 K (\blacklozenge) and 393.2 K (\blacktriangle) [5.39]. (-) GC-PR-CPA model. Error bar: ± 10%.

The AAD is 3% for enthalpies of mixing at 383.2 K and 4% at 393.2 K and the AAE is respectively 1.3 J.mol⁻¹ and 2.1 J.mol⁻¹, which is accurate.

Figure 5.30 presents enthalpies of mixing of the system water – benzene at two temperatures. The maximum experimental value at 581 K is 11.2 kJ.mol⁻¹ and 13.5 kJ.mol⁻¹ at 592 K. The model over predicts the enthalpies of mixing at 581 K and gives a maximum of 11.9 kJ.mol⁻¹, while it under predicts at 592 K, giving a maximum of 12.4 kJ.mol⁻¹.

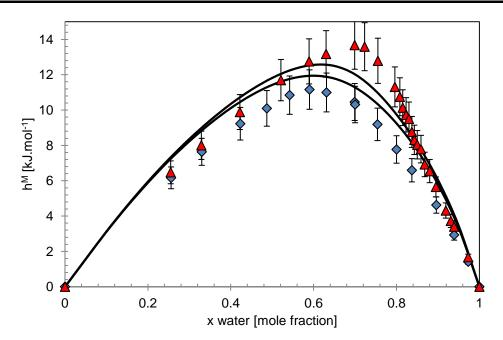


Figure 5.30: Enthalpies of mixing at 16.4 MPa of the binary system water – benzene at 581 K (\diamond) and 592 K (\blacktriangle) [5.40]. (-) GC-PR-CPA model. Error bar: ± 10%.

There are more discrepancies for this system, with 14% deviation for values at 581 K and 9% at 592 K, the AAE are respectively 1.1 kJ.mol⁻¹ and 0.8 kJ.mol⁻¹. Maximum deviation usually accepted is 10%, so some improvements should be done to reduce deviations.

Figure 5.31 shows predicted and experimental enthalpies of mixing for the water – nitrogen system.

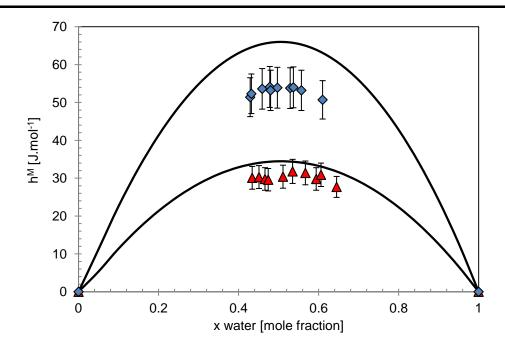


Figure 5.31: Enthalpies of mixing at atmospheric pressure of the binary system water – nitrogen at 373.15 K (\blacklozenge) and 423.15 K (\blacklozenge) [5.41]. (-) GC-PR-CPA model. Error bar: ± 10%.

The model is in good agreement with experimental data at 423.15 K, with 10.6% and an AAE of 3.6 J.mol⁻¹. However, there are 18.7% deviations at 373.15 K and the AAE is equal to 12.2 J.mol⁻¹. These deviations can be related to the ones observed for nitrogen solubility in water: there are 9% deviations at 373.15 K against 0.6% at 423.15 K.

The GC-PR-CPA model has not taken into account enthalpies of mixing in parameters adjustments. For the three systems presented and in general, the model presents satisfactory results. But it can be improved to reduce deviations seen in some systems and to have good predictions whatever the mixture considered.

For liquid mixture, Desnoyers and Perron [5.42] suggested to plot the $h^{E}/(x_1x_2)$ instead the excess enthalpy itself. As the excess enthalpy represents the nonideality of mixtures, plotting the total apparent molar thermodynamic quantity $h^{E}/(x_1x_2)$ helps to identify the difference in interactions. Excess enthalpies at 323.15 K are presented on Figure 5.32 for the water – ethanol binary system. $h^{E}/(x_1x_2)$ versus water mole fraction is plotted on

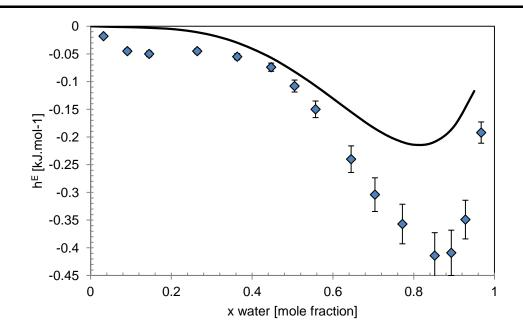


Figure 5.32: Excess enthalpies at atmospheric pressure of the water – ethanol binary system at 323.15 K **[5.43]**. (-) *GC-PR-CPA model. Error bar:* ± 10%.

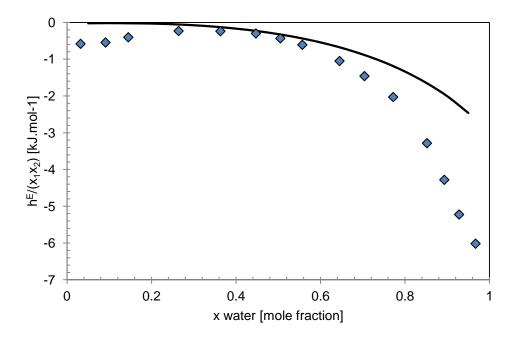


Figure 5.33: Total apparent molar thermodynamic quantity of the water – ethanol binary system at 323.15 K [5.43]. (-) GC-PR-CPA model.

The model is able to reproduce the particular shape of the excess enthalpy for the water – ethanol system. However it presents important discrepancies with 54% of deviations, the AAE being 89.2 J.mol⁻¹. These discrepancies are principally present at higher water molar fraction as for phase equilibria. From Figure 5.33 and the different trends presented by Desnoyers and Perron [5.42], we can deduce that this system belongs to

mixtures of liquids of different size and polarity, which is the case from a molecular point of view.

5.9. CONCLUSION

In this chapter, the accuracy of the model has been evaluated for several binary systems containing water and alcohols, over a wide range of temperature and pressure conditions. The model has been validated using independent experimental data. The GC-PR-CPA model is able to predict mutual solubilities of hydrocarbons, acid gases and inert gases with water and alcohols. Phase diagrams of water – alcohol and alcohol – alcohol have also been considered. In general, the model is in good agreement with experimental data, within the experimental error and is better for VLE than for LLE. In this chapter, the ability of the model to predict VLE and hydrate stability zone for multicomponent systems have been evaluated. For systems with water, the model is in good agreement with experimental data. For mixtures with methanol or ethanol, the discrepancies seen in binary mixtures are also present in multi-component systems. Mixing enthalpies have also been considered for binary systems. Since enthalpies have not been taken into account in parameters adjustments, the model can be considered in good agreement with experimental data.

enthalpies in the objective function. But it may degrade VLE and LLE predictions.

REFERENCES

[5.1] Tsonopoulos, C., *Thermodynamic Analysis of the Mutual Solubilities of Normal Alkanes and Water*. Fluid Phase Equilibria, 1999. **156**(1-2): p. 21-33.

[5.2] Tsonopoulos, C., *Thermodynamic Analysis of the Mutual Solubilities of Hydrocarbons and Water*. Fluid Phase Equilibria, 2001. **186**(1-2): p. 185-206.

[5.3] Gill, S.J., N.F. Nichols, and I. Wadso, *Calorimetric Determination of Enthalpies of Solution of Slightly Soluble Liquids .1. Application to Benzene in Water.* Journal of Chemical Thermodynamics, 1975. **7**(2): p. 175-183.

[5.4] Gill, S.J., N.F. Nichols, and I. Wadso, *Calorimetric Determination of Enthalpies of Solution of Slightly Soluble Liquids .2. Enthalpy of Solution of Some Hydrocarbons in Water and their Use in Establishing Temperature-Dependence of their Solubilities.* Journal of Chemical Thermodynamics, 1976. **8**(5): p. 445-452.

[5.5] Riazi, M.R. and G.A. Mansoori, *Simple Equation of State Accurately Predicts Hydrocarbon Densities*. Oil & Gas Journal, 1993. **91**(28): p. 108-111.

[5.6] Mao, S.D., et al., An Accurate Model for Calculating C_2H_6 Solubility in Pure Water and Aqueous NaCl Solutions. Fluid Phase Equilibria, 2005. **238**(1): p. 77-86.

[5.7] Maczynski, A., et al., *IUPAC-NIST Solubility Data Series.* 81. Hydrocarbons with Water and Seawater - Revised and Updated Part 1. C-5 Hydrocarbons with Water. Journal of Physical and Chemical Reference Data, 2005. **34**(2): p. 441-476.

[5.8] Maczynski, A., et al., *IUPAC-NIST Solubility Data Series.* 81. Hydrocarbons with Water and Seawater-Revised and Updated. Part 4. C_6H_{14} Hydrocarbons with Water. Journal of Physical and Chemical Reference Data, 2005. **34**(2): p. 709-753.

[5.9] Hajiw, M., A. Chapoy, and C. Coquelet, *Hydrocarbons - Water Phase Equilibria using the CPA Equation of State with a Group Contribution Method.* The Canadian Journal of Chemical Engineering, 2014.

[5.10] Chapoy, A., C. Coquelet, and D. Richon, *Measurement of the Water Solubility in the Gas Phase of the Ethane plus Water Binary System Near Hydrate Forming Conditions*. Journal of Chemical and Engineering Data, 2003. **48**(4): p. 957-966.

[5.11] Davis, J.E. and J.J. McKetta, *Solubility of Ethylene in Water*. J. Chem. Eng. Data, 1960. **5**(3): p. 374-375.

[5.12] De Hemptinne, J.C., et al., *Aqueous Solubility of Hydrocarbon Mixtures*. Revue De L Institut Francais Du Petrole, 1998. **53**(4): p. 409-419.

[5.13] Marche, C., et al., Apparatus for the on-line GC Determination of Hydrocarbon Solubility in Water: Benzene and Cyclohexane from 70 Degrees C to 150 Degrees C. Journal of Chemical and Engineering Data, 2003. **48**(2): p. 398-401.

[5.14] Maczynski, A., et al., *IUPAC-NIST Solubility Data Series.* 81. Hydrocarbons with Water and Seawater-Revised and Updated. Part 5. C-7 Hydrocarbons with Water and Heavy Water. Journal of Physical and Chemical Reference Data, 2005. **34**(3): p. 1399-1487.

[5.15] Maczynski, A., et al., *IUPAC-NIST Solubility Data Series.* 81. Hydrocarbons with Water and Seawater - Revised and Updated. Part 2. Benzene with Water and Heavy Water. Journal of Physical and Chemical Reference Data, 2005. **34**(2): p. 477-552.

[5.16] Bohon, R.L. and W.F. Claussen, *The Solubility of Aromatic Hydrocarbons in Water*. Journal of the American Chemical Society, 1951. **73**(4): p. 1571-1578.

[5.17] Valtz, A., P. Guilbot, and D. Richon, Amine BTEX Solubility. 2002, GPA RR-180.

[5.18] Valtz, A., et al., *Vapour-Liquid Equilibria in the Carbon Dioxide-Water System, Measurement and Modelling from 278.2 to 318.2K.* Fluid Phase Equilibria, 2004. **226**: p. 333-344.

[5.19] Duan, Z., et al., Accurate Thermodynamic Model for the Calculation of H_2S Solubility in Pure Water and Brines. Energy & Fuels, 2007. **21**(4): p. 2056-2065.

[5.20] Muller, G., E. Bender, and G. Maurer, *Vapor-Liquid-Equilibrium in the Ternary-System Ammonia-Carbon Dioxide-Water at High Water Contents in the Range 373-K to 473-K*. Berichte Der Bunsen-Gesellschaft-Physical Chemistry Chemical Physics, 1988. **92**(2): p. 148-160.

[5.21] Gillespie, P.C. and G.M. Wilson, *Vapor-Liquid Equilibrium Data on Water Substitute Gas Components:* N₂-H₂O, H₂-H₂O, CO-H₂O, H₂-CO-H₂O and H₂S-H₂O. 1980, GPA Report RR41.

[5.22] Vu, D.T., et al., *Vapor-Liquid Equilibria in the Systems Ethyl Lactate plus Ethanol and Ethyl Lactate plus Water*. Journal of Chemical and Engineering Data, 2006. **51**(4): p. 1220-1225.

[5.23] Pemberton, R.C. and C.J. Mash, *Thermodynamic Properties of Aqueous Non-Electrolyte Mixtures* .2. Vapor-Pressures and Excess Gibbs Energies for Water+Ethanol at 303.15-K to 363.15-K Determined by an Accurate Static Method. Journal of Chemical Thermodynamics, 1978. **10**(9): p. 867-888.

[5.24] Aldrich, E.W. and D.W. Querfeld, *Freezing and Boiling Points of the Ternary System Ethanol-Methanol-Water*. Industrial and Engineering Chemistry, 1931. 23: p. 708-711.

[5.25] Leu, A.D. and D.B. Robinson, *Equilibrium Phase Properties of the Methanol Isobutane Binary-System.* Journal of Chemical and Engineering Data, 1992. **37**(1): p. 10-13.

[5.26] Oracz, P., et al., *Vapour-Liquid Equilibria .10. The Ternary System Cyclohexane-Methanol-Acetone at 293.15 and 303.15 K.* Fluid Phase Equilibria, 1996. **126**(1): p. 71-92.

[5.27] Oracz, P., et al., *Vapor-Liquid-Equilibria* .8. *The Ternary-System Cyclohexane-Methanol-Acetone* at 313.15K. Fluid Phase Equilibria, 1995. **112**(2): p. 291-306.

[5.28] Oracz, P. and G. Kolasinska, *Vapor-Liquid-Equilibria .3. Total Vapor-Pressure Measurements for Binary-Mixtures of Methanol, Ethanol, 1-Propanol and 1-Butanol with Benzene, Toluene and Para-Xylene at 313.15-K.* Fluid Phase Equilibria, 1987. **35**(1-3): p. 253-278.

[5.29] Wu, J.Z. and J.M. Prausnitz, *Phase Equilibria for Systems Containing Hydrocarbons, Water, and Salt: an Extended Peng-Robinson Equation of State.* Industrial & Engineering Chemistry Research, 1998. **37**(5): p. 1634-1643.

[5.30] Polak, J., et al., *Molar Excess Enthalpies, Volumes, and Gibbs Free Energies of Methanol-Isomeric Butanol Systems at 25 Degrees C.* Canadian Journal of Chemistry, 1970. **48**(16): p. 2457-&.

[5.31] Coto, B., et al., *Vapor-Liquid-Equilibrium of the Ethanol Propanal System*. Journal of the Chemical Society-Faraday Transactions, 1995. **91**(2): p. 273-278.

[5.32] Hull, A., et al., *Vapor-Liquid Equilibrium of Binary Mixtures. 2. Ethanol plus 2,2,4-Trimethylpentane, 1-Butanol plus 2,2,4-Trimethylpentane, and Ethanol plus o-Xylene.* Journal of Chemical and Engineering Data, 2006. **51**(6): p. 2002-2008.

[5.33] Scatchard, G. and Satkiewi.Fg, *Vapor-Liquid Equilibrium* .12. System Ethanol-Cyclohexane from 5 to 65 Degrees. Journal of the American Chemical Society, 1964. **86**(2): p. 130-&.

[5.34] Singh, J. and G.C. Benson, *Measurement of Vapor Pressure of Methanol-n-Decanol and Ethanol-n-Decanol Mixtures*. Canadian Journal of Chemistry, 1968. **46**(8): p. 1249-&.

[5.35] Deaton, W.M. and E.M. Frost, *Gas Hydrates and their Relation to the Operation of Natural-Gas Pipe Lines*. 1946, US Department of the Interior.

[5.36] Kurihara, K., M. Nakamichi, and K. Kojima, *Isobaric Vapor-Liquid-Equilibria for Methanol+Ethanol+Water and the 3 Constituent Binary-Systems*. Journal of Chemical and Engineering Data, 1993. **38**(3): p. 446-449.

[5.37] Chapoy, A., et al., *Water and Inhibitor Distribution in Gas Production Systems*. 2008, GPA RR-198.

[5.38] Privat, R. and J.-N. Jaubert, *Discussion around the Paradigm of Ideal Mixtures with Emphasis on the Definition of the Property Changes on Mixing*. Chemical Engineering Science, 2012. **82**: p. 319-333.

[5.39] Lancaster, N.M. and C.J. Wormald, *Excess Molar Enthalpies for* $(xH_2O+(1-x)C_3H_6)(G)$, $(xH_2O+(1-x)C_3H_8)(G)$, and $(xH_2O+(1-x)C_4H_{10})(G)$. Journal of Chemical Thermodynamics, 1986. **18**(6): p. 545-550.

[5.40] Wormald, C.J. and J. Slater, *Excess Enthalpies for (Water plus Benzene) in the Liquid and Supercritical Regions at T=503 K to T=592 K and P=16.4 MPa.* Journal of Chemical Thermodynamics, 1996. **28**(6): p. 627-636.

[5.41] Richards, P., C.J. Wormald, and T.K. Yerlett, *The Excess Enthalpy of (Water + Nitrogen) Vapor and (Water + Normal-Heptane) Vapor*. Journal of Chemical Thermodynamics, 1981. **13**(7): p. 623-628.

[5.42] Desnoyers, J.E. and G. Perron, *Treatment of Excess Thermodynamic Quantities for Liquid Mixtures*. Journal of Solution Chemistry, 1997. **26**(8): p. 749-755.

[5.43] Nagamachi, M.Y. and A.Z. Francesconi, *Measurement and Correlation of Excess Molar Enthalpy H-M(E) for (1,2-Propanediol, or 1,3-Propanediol, or 1,4-Butanediol plus Water) at the Temperatures* (298.15, 323.15, and 343.15) K. Journal of Chemical Thermodynamics, 2006. **38**(4): p. 461-466.

CONCLUSION AND PERSPECTIVES

The interest for new gas fields with high content of acid gases and carbon dioxide capture and storage are one of today challenges. It leads to two main considerations: better understanding and prediction of the phase behaviour of mixtures present for an optimized and safe design, and prevention the different issues that may happen. The problem considered in this thesis is hydrates formation during transport due to the presence of water in suitable temperature and pressure conditions.

This thesis includes three aspects related to three industrial projects. The first one is mainly focused on gas hydrate formation in subsea pipelines in the presence of different concentrations of sour and acid gases. This project includes different studies like the impact of thermodynamic inhibitors on hydrate stability zone, inhibitor distribution in water and hydrate formation in low water content. The development of the thermodynamic model is part of this project. The second project is focused on the impact of impurities on carbon dioxide recovered from power plants. Their presence during transport may lead to flow assurance issues, such as gas hydrate formation. The aim of this project is to study the phase behaviour of carbon dioxide in the presence of impurities, to determine the hydrate stability zone and to measure and predict different physical properties such as viscosity and density. Finally the aim of the third project is to investigate the impact of aromatics on acid gas injection. When the natural gas is produced, acid gases are usually removed with different types of amines before being compressed for injection in underground formations. However, amines can also absorb aromatic compounds, which can condense at high pressures and lead to liquid formation in compressors or hydrate formation. This project includes experimental measurements, principally VLE and VLLE with water, but also hydrates dissociation points.

Counting of the experience in thermodynamic modelling of the Centre for Gas Hydrate Research and the Centre Thermodynamic of Processes, a predictive model, called GC-PR-CPA, has been developed. The Cubic-Plus-Association equation of state takes into account hydrogen bonding between associating molecules (e.g. water, alcohols, glycols). The combination with the PPR78 model aims to give predictive feature to the model. After a modification of the expression of binary interaction parameter for associating compounds, group parameters have been adjusted on solubility or bubble point data for binary systems containing water, methanol or ethanol

155

and to a lesser extent other alcohols. Solvation phenomenon has been taken into account for carbon dioxide – water and hydrogen sulphide – water systems. It has been shown that it improves predictions, especially at higher pressures. Indeed, the solubility of gases is more important at higher pressures involving a stronger effect of solvation phenomenon.

The model has been validated using experimental data, taken from the literature, in a wide range of temperatures and pressures. It has been shown that it is able to predict mutual solubilities of hydrocarbons, acid gases and inert gases with water and alcohols, being better for VLE than for LLE. The model fails to predict phase equilibria near the critical region, but this is inherent to cubic equations of state and to the model. Temperature range of hydrate phase boundaries is usually lower than the one of VLE or LLE. Therefore, freezing points have been used as well as phase equilibria data to readjust group interaction parameters for methanol – water and ethanol – water systems, allowing freezing points predictions (with an accuracy between 1 and 1.5%) and better predictions of hydrate stability zone.

To evaluate the model for more complex systems, experimental measurements have been conducted. New experimental measurements of the locus of incipient hydrate curve for systems containing natural gases or acid gases with distilled water or aqueous solution of inhibitors (i.e. methanol, ethanol and ethylene glycol) in a wide range of concentrations, pressures and temperatures have been determined. VLE data and bubble points have also been measured.

Finally, the model has been tested on VLE for multicomponent systems. The model is in general in good agreement with experimental data. Deviations observed are related to the one already noted for binary systems. The ability of the model to predict hydrate stability zone has also been considered. For systems involving water and methanol, the model is in good agreement with experimental data. Higher deviations are observed for systems ethanol: compared to systems with water or methanol, predictions for binary mixtures with ethanol present higher deviations. Finally, the ability of the model to predict enthalpies of mixing has been considered. The model is more or less in good agreement with experimental data, depending on systems, temperature and pressure conditions considered. But these results are, in general, satisfactory since it is completely predictive. As suggested by Qian et al. [6.1], predictions could be improved by including enthalpies of mixing and/or heat capacities in the objective function, at the risk of degrading VLE and LLE predictions. Some tests will be done in the near future.

156

As the main subject of this work is hydrate inhibition during transport, it must be pointed out that glycols are also hydrate inhibitors. Ethylene glycol is the most effective among all glycols and used mostly in the North Sea operations. To complete and cover as much as possible all systems encountered in natural gas transport, it is planned to add them to the model. However, after a non-exhaustive literature review, it seems that experimental data are limited.

To complete the model and enlarge its application to other industrial domains, parameters adjustment for the remaining groups with alcohols is still undergoing. In petrochemical industry, alcohols are used as solvents in extractive distillation to separate closely boiling hydrocarbons. Alcohol-water systems are present in separation of fusel oil from fermentation. In general, they present interesting properties, such as liquidlike density, low viscosity and high diffusivity. The multitude of applications of alcohols in the industry and the need of a predictive (as seen already for methane – alcohols systems and in Appendices A.3 to A.18, data can be limited.) model, emphasise the interest of adding these groups in the model.

It is known that cubic equations of state poorly predict liquid densities, because the co-volume is kept constant. But for liquid systems, the free space between molecules tends to reduce and in this case the role of the co-volume overcomes the one of the attractive parameter. It would be interesting to modify the co-volume by adding a mixing rule to the co-volum to improve LLE predictions. An additional binary interaction parameter (l_{ij}) must thus be defined: first, the influence of temperature must be evaluated. In the case of temperature dependence, there are two possibilities: or correlations are defined for each binary system considered or a group contribution method can be applied, so the model would still be predictive.

Finally, it has been seen that the temperature dependent binary interaction parameter can be used for different cubic equations of state and not only for the Peng-Robinson EoS. As for PR₂SRK, it would be interesting to develop a relationship between the GC-PR-CPA model and a group contribution method adapted to the SRK-CPA EoS. The relationship between the two binary interaction parameters relies on different hypothesis, and can be reduced to a constant at the end. However in the GC-PR-CPA model parameters for pure compounds have been re-adjusted. And hypothesis used must be checked for this equation of state. Right now, there is no simple and obvious relationship between both binary interaction parameters.

REFERENCES

[6.1] Qian, J.-W., et al., *Enthalpy and Heat Capacity Changes on Mixing: Fundamental Aspects and Prediction by Means of the PPR78 Cubic Equation of State.* Energy & Fuels, 2013. **27**(11): p. 7150-7178.

APPENDICES

APPENDIX A.1. BINARY SYSTEMS CONTAINING WATER

Table A.1: Sources of vapour-liquid and liquid-liquid equilibria data for binary systems	
with water	

Components	References	Data rejected	Temperature range [K]	Pressure range [MPa]
	[A1.1], [A1.2], [A1.3], [A1.4], [A1.5], [A1.6], [A1.7], [A1.8], [A1.9],			
Methane	[A1.10], [A1.11],		274-623	0.1 - 108
	[A1.12], [A1.13],			
	[A1.14], [A1.15],			
	[A1.16]			
	[A1.17], [A1.2],			
	[A1.5], [A1.6],			
	[A1.11], [A1.14],			
Ethane	[A1.18], [A1.19],		259 - 444	0.05 - 685
Linune	[A1.20], [A1.21],		239	0.05 005
	[A1.22], [A1.23],			
	[A1.24], [A1.25],			
	[A1.26]			
	[A1.27], [A1.28],			
	[A1.29], [A1.11],			
	[A1.14], [A1.19],			
Propane	[A1.24], [A1.30],		247 - 422	0.01 - 19
	[A1.31], [A1.32],			
	[A1.33], [A1.34],			
	[A1.26]			
	[A1.33], [A1.35],			
	[A1.11], [A1.14],			
	[A1.36], [A1.23],	[A1.38],	070 511	0 4
<i>n</i> -Butane	[A1.24], [A1.26],	[A1.39]	273 - 511	0.1 – 69
	[A1.30], [A1.31],			
	[A1.32], [A1.37],			
	[A1.38]			
	[A1.26], [A1.40],			
	[A1.41], [A1.23],	[A1.16],		0.05 5/
<i>n</i> -Pentane	[A1.42], [A1.43],	[A1.47],	273 - 625	0.02 - 71
	[A1.44], [A1.45],	[A1.48]		
	[A1.46]			

Components	References	Data rejected	Temperature range [K]	Pressure range [MPa]
	[A1.26], [A1.49],			
	[A1.42], [A1.43],			
	[A1.44], [A1.45],	[A1.55],	273 – 671	0.01 0.9
<i>n</i> -Hexane	[A1.50], [A1.51],	[A1.56]	2/3-0/1	0.01 - 0.8
	[A1.52], [A1.53],			
	[A1.54]			
" Hontono	[A1.23], [A1.42],		273 - 373	0.1
<i>n</i> -Heptane	[A1.44], [A1.57]		215 - 515	0.1
<i>n</i> -Octane	[A1.42], [A1.43],		273 – 433	0.1
	[A1.44], [A1.58]		273 - 433	0.1
<i>n</i> -Nonane	[A1.59], [A1.44],		288-410	0.1
<i>n</i> -nonane	[A1.45], [A1.60]		200-410	0.1
<i>n</i> -Decane	[A1.61], [A1.62],		293 - 542	0.1 – 1
<i>n</i> -Decane	[A1.63], [A1.64]		293 - 342	0.1 - 1
<i>n</i> -Undecane	[A1.60], [A1.65]		298 - 298	0.1
	[A1.62], [A1.65],			
<i>n</i> -Dodecane	[A1.66], [A1.67]		298 - 425	0.1 – 5
	[A1.52], [A1.66],			
<i>n</i> -Tetradecane	[A1.67]		298 - 473	0.1 - 5
	[A1.62], [A1.66],			
<i>n</i> -Hexadecane	[A1.67], [A1.68],		298 - 526	0.1 - 5
	[A1.64]			
<i>n</i> -Octadecane	[A1.66]		298	0.1
<i>n</i> -Eicosane	[A1.66], [A1.67]		298 - 473	0.1 – 5
<i>n</i> -Octacosane	[A1.64]		429 - 519	0.15 - 0.25
<i>i</i> -Butane	[A1.11], [A1.23],		278 - 318	0.1
	[A1.31]			
<i>i</i> -Pentane	[A1.40], [A1.43],		273 - 333	0.1
	[A1.42], [A1.45]			

Components	References	Data rejected	Temperature range [K]	Pressure range [MPa]
2,3-Dimethylbutane	[A1.49], [A1.43], [A1.42], [A1.45]		273 - 423	0.1 – 0.7
2,2-Dimethylpropane	[A1.42]		298	0.1
2,2-Dimethylbutane	[A1.42], [A1.43], [A1.45], [A1.49]		273 - 298	0.1
2,2-Dimethylpentane	[A1.45]		298	0.1
<i>3,3-</i> Dimethylpentane	[A1.45]		298 - 423	0.1
Cyclopentane	[A1.40], [A1.42]	[A1.48]	278 - 373	0.1
Cyclohexane	[A1.69], [A1.11], [A1.23], [A1.45], [A1.50], [A1.51], [A1.70], [A1.71], [A1.72], [A1.73]	[A1.48], [A1.56]	274 - 425	0.1
Cycloheptane	[A1.42]		298	0.1
Cyclooctane	[A1.42]		298	0.1
Methylcyclopentane	[A1.23], [A1.42], [A1.45], [A1.69], [A1.74]		298 – 487	0.1
Methylcyclohexane	[A1.23], [A1.42], [A1.57]		298 - 423	0.1
Ethylcyclopentane	[A1.74]		344 – 476	0.1

Components References		Data rejected	Temperature range [K]	Pressure range [MPa]
Benzene	[A1.11], [A1.14], [A1.43], [A1.45], [A1.51], [A1.54], [A1.62], [A1.70], [A1.71], [A1.75], [A1.76], [A1.77], [A1.78], [A1.79], [A1.80]	[A1.47], [A1.48], [A1.81], [A1.82], [A1.83]	260 - 473	0.1 – 81
Toluene	[A1.57], [A1.76], [A1.11], [A1.14], [A1.45], [A1.43], [A1.51], [A1.54], [A1.66], [A1.73], [A1.78], [A1.84], [A1.85]	[A1.48], [A1.75], [A1.81], [A1.82]	273 - 583	0.1 – 61
Ethylbenzene	[A1.76], [A1.86], [A1.11], [A1.14], [A1.43], [A1.45], [A1.51], [A1.54], [A1.66], [A1.73], [A1.78], [A1.85], [A1.87]	[A1.75], [A1.81], [A1.82]	273 - 373	0.1
o-Xylene	[A1.86], [A1.11], [A1.43], [A1.45], [A1.66], [A1.82], [A1.84]		273 - 318	0.1
<i>m</i> -Xylene	[A1.86], [A1.43], [A1.45], [A1.66], [A1.75], [A1.82], [A1.84]		273 - 343	0.1
<i>p</i> -Xylene	[A1.86], [A1.43], [A1.45], [A1.66], [A1.75], [A1.82], [A1.84]		273 - 363	0.1

Components References		Data rejected	Temperature range [K]	Pressure range [MPa]
	[A1.88], [A1.14],			
	[A1.89], [A1.90],			
	[A1.91], [A1.92],			
	[A1.93], [A1.94],			
Carbon dioxide	[A1.95], [A1.96],		273 - 607	0.008 - 80
	[A1.97], [A1.98],		213 001	0.000 00
	[A1.99], [A1.100],			
	[A1.101], [A1.102],			
	[A1.103], [A1.104],			
	[A1.105]			
	[A1.106], [A1.12],			
	[A1.14], [A1.16],			
	[A1.25], [A1.107],		273 - 589	0.1 - 61
Nitrogen	[A1.108], [A1.109],			
Muogen	[A1.110], [A1.111],			
	[A1.112], [A1.113],			
	[A1.114], [A1.115],			
	[A1.116], [A1.117]			
	[A1.16], [A1.118],			
	[A1.119], [A1.120],			
Hydrogen sulphide	[A1.121], [A1.122],		273 – 594	0.04 - 21
myurugen surpinde	[A1.123], [A1.124],		215 - 574	0.04 – 21
	[A1.125], [A1.126],			
	[A1.127]			

REFERENCES

[A1.1] Duan, Z. and S. Mao, A Thermodynamic Model for Calculating Methane Solubility, Density and Gas Phase Composition of Methane-Bearing Aqueous Fluids from 273 to 523 K and from 1 to 2000 bar. Geochimica Et Cosmochimica Acta, 2006. **70**(13): p. 3369-3386.

[A1.2] Culberson, O.L., Horn, A.B., and McKetta, J.J., Jr., *Phase Equilibria in Hydrocarbon-Water Systems*. Petrol. Trans. AIME, 1950: p. 1-6.

[A1.3] Yokoyama, C., et al., *Vapor Liquid Equilibria in the Methane Diethylene Glycol Water-System at 298.15 and 323.15-K.* Journal of Chemical and Engineering Data, 1988. **33**(3): p. 274-276.

[A1.4] Sultanov, R.G., V.G. Skripka, and A.Y. Namiot, *Phase Equilibrium and Critical Effect of Water-Methane System under Increased Temperature and Pressure*. Zhurnal Fizicheskoi Khimii, 1972. **46**(8): p. 2160-&.

[A1.5] Kim, Y.S., et al., *Liquid Water-Hydrate Equilibriun Predictions of Hydrate-Containing Measurements and Unified Phase Equilibria for Methane, Ethane, Propane, and their Mixtures.* Industrial & Engineering Chemistry Research, 2003. **42**(11): p. 2409-2414.

[A1.6] Wang, L.K., et al., *Experimental Study on the Solubility of Natural Gas Components in Water with or without Hydrate Inhibitor*. Fluid Phase Equilibria, 2003. **207**(1-2): p. 143-154.

[A1.7] Lekvam, K. and P.R. Bishnoi, *Dissolution of Methane in Water at Low Temperatures and Intermediate Pressures*. Fluid Phase Equilibria, 1997. **131**(1-2): p. 297-309.

[A1.8] Yang, S.O., et al., *Measurement and Prediction of Phase Equilibria for Water plus Methane in Hydrate Forming Conditions*. Fluid Phase Equilibria, 2001. **185**(1-2): p. 53-63.

[A1.9] Amirijaf.B and J.M. Campbell, *Solubility of Gaseous Hydrocarbon Mixtures in Water*. Society of Petroleum Engineers Journal, 1972. **12**(1): p. 21-&.

[A1.10] Crovetto, R., FernandezPrini, R, and Japas, M.L., Solubilities of Inert Gases and Methane in H_2O and in D_2O in the Temperature Range of 300 to 600 K. Journal of Chemical Physics, 1982. **76**(2): p. 1077-1086.

[A1.11] McAuliffe, C., Solubility in Water of C1-C9 Hydrocarbons. Nature, 1963. 200: p. 1092-1093.

[A1.12] Maharajh, D.M. and J. Walkley, *Thermodynamic Solubility - Properties of Gas-Mixtures .1. 2 Component Gas-Mixtures in Water at 25 Degrees C.* Journal of the Chemical Society-Faraday Transactions I, 1973. **69**(5): p. 842-848.

[A1.13] Pierotti, R.A., *Aqueous Solutions of Nonpolar Gases*. Journal of Physical Chemistry, 1965. **69**: p. 281-288.

[A1.14] Morrison, T.J., and Billet, F., *The Salting-Out of Non-Electrolytes. Part II. The Effect of Variation In Non-Electrolyte.* Journal of the Chemical Society, 1952: p. 3819-3822.

[A1.15] Tabasinejad, F., et al., *Water Solubility in Supercritical Methane, Nitrogen, and Carbon Dioxide: Measurement and Modeling from 422 to 483 K and Pressures from 3.6 to 134 MPa.* Industrial & Engineering Chemistry Research, 2011. **50**(7): p. 4029-4041.

[A1.16] Gillespie, P.C., Wilson, G.M., Vapor Liquid and Liquid Liquid Equilibria: Methane-Water; Water – Carbon - Dioxide; Water – Hydrogen Sulphide; Water – n-Pentane; Water – Methane - n-Pentane. 1982, GPA Report RR48.

[A1.17] Mao, S.D., et al., An Accurate Model for Calculating C_2H_6 Solubility in Pure Water and Aqueous NaCl Solutions. Fluid Phase Equilibria, 2005. **238**(1): p. 77-86.

[A1.18] Mokraoui, S., et al., *Mutual Solubility of Hydrocarbons and Amines*, 2007, GPA Research Project 021.

[A1.19] Claussen, W.F., and Polglase, M.F., *Solubilities and Structures in Aqueous Aliphatic Hydrocarbon Solutions*. Journal of the American Chemical Society, 1952. **74**(19): p. 4817-4819.

[A1.20] Anthony, R.G., and McKetta, J.J., *Phase Equilibrium in the Ethylene-Water System*. Journal of Chemical and Engineering Data, 1967. **12**(1): p. 17-20.

[A1.21] Ben-Naim, A., J. Wilf, and M. Yaacobi, *Hydrophobic Interaction in Light and Heavy Water*. Journal of Physical Chemistry, 1973. **77**: p. 95-102.

[A1.22] Rettich, T.R., et al., Solubility of Gases in Liquids .13. High-Precision Determination of Henry Constants for Methane and Ethane in Liquid Water at 275-K to 328-K. Journal of Physical Chemistry, 1981. **85**(22): p. 3230-3237.

[A1.23] Rudakov, E.S. and A.I. Lutsyk, *Solubility of Saturated-Hydrocarbons in Aqueous-Solution of Sulfuric-Acid.* Zhurnal Fizicheskoi Khimii, 1979. **53**(5): p. 1298-1300.

[A1.24] Wen, W.Y. and J.H. Hung, *Thermodynamics of Hydrocarbon Gases in Aqueous Tetraalkylammonium Salt Solutions*. Journal of Physical Chemistry, 1970. **74**(1): p. 170-&.

[A1.25] Winkler, L.W., *Solubility of Gas in Water*. Berichte der Deutschen Chemischen Gesellschaft, 1901. **34**: p. 1408-1422.

[A1.26] Mokraoui, S., et al., *New Solubility Data of Hydrocarbons in Water and Modeling Concerning Vapor -Liquid -Liquid Binary Systems*. Industrial & Engineering Chemistry Research, 2007. **46**(26): p. 9257-9262.

[A1.27] Azarnoosh, A., McKetta, J.J, *The Solubility of Propane in Water*. Petroleum Refiner., 1958. **37**(11): p. 275-278.

[A1.28] Chapoy, A., Mokraoui, S., Valtz, A., Richon, D., Mohammadi, A.H., Tohidi, B., *Solubility Measurement and Modeling for the System Propane-Water from 277.62 to 368.16 K.* Fluid Phase Equilibria, 2004. **226**: p. 213-220.

[A1.29] Kobayashi, R., and Katz, D.L., *Vapor-Liquid Equilibria for Binary Hydrocarbon-Water Systems*. Industrial & Engineering Chemistry, 1953. **45**: p. 440-451.

[A1.30] Kresheck, G.C., H. Schneider, and H.A. Scheraga, *The Effect of D2-O on the Thermal Stability of Proteins. Thermodynamic Parameters for the Transfer of Model Compounds from H2-O to D2-O.* The Journal of physical chemistry, 1965. **69**(9): p. 3132-44.

[A1.31] Wetlaufer, D.B., Malik, S.D., Stoller, L., Coffin, R.L., *Nonpolar Group Participation in the Denaturation of Proteins by Urea and Guanidinium Salts. Model Compounds Studies.* Journal of the American Chemical Society, 1964. **86**: p. 508-515.

[A1.32] Wishnia, A., *The Hydrophobic Contribution to Micelle Formation: the Solubility of Ethane, Propane, Butane and Pentane in Sodium Dodecyl Sulfate Solution.* Journal of Physical Chemistry, 1963. **67**: p. 2079-2083.

[A1.33] Cargill, R.W. and D.E. Macphee, *A Phase-Separation caused by the Solubility of Butane in 2-Methylpropan-2-ol-Water Mixtures.* Journal of the Chemical Society-Faraday Transactions I, 1989. **85**: p. 2665-2668.

[A1.34] Jou, F.Y., et al., Solubility of Propane in Aqueous Alkanolamine Solutions. Fluid Phase Equilibria, 2002. **194**: p. 825-830.

[A1.35] Reamer, H.H., Sage, B.H., and Lacey, W.N., *N-Butane-Water System in the Two-Phase Region*. Industrial & Engineering Chemistry, 1952. **44**: p. 609-615.

[A1.36] Ben-Naim, A., Wilf, J., and Yaacobi, M., *Hydrophovic Interaction in Light and Heavy Water*. Journal of Physical Chemistry, 1973. **77**: p. 95-102.

[A1.37] Brooks, W.B., Gibbs, G.B., and McKetta, J.J.Jr., *Mutual Solubility of Light Hydrocarbon-Water Systems*. Pet. Refiner, 1951. **30**: p. 118-120.

[A1.38] LeBreton, J.G., and McKetta, J.J.Jr., *Low-Pressure Solubility on n-Butane in Water*. Hydrocarb. Proc. Petr. Ref., 1964. **43**(6): p. 136-138.

[A1.39] Rice, P.A., R.P. Gale, and A.J. Barduhn, *Solubility of Butane in Water and Salt-Solutions at Low-Temperatures.* Journal of Chemical and Engineering Data, 1976. **21**(2): p. 204-206.

[A1.40] Maczynski, A., et al., *IUPAC-NIST Solubility Data Series.* 81. Hydrocarbons with Water and Seawater - Revised and Updated Part 1. C-5 Hydrocarbons with Water. Journal of Physical and Chemical Reference Data, 2005. **34**(2): p. 441-476.

[A1.41] Shaw, D.G., et al., *IUPAC-NIST Solubility Data Series*. 81. Hydrocarbons with Water and Seawater-Revised and Updated Part 12. C-5-C-26 Hydrocarbons With Seawater. Journal of Physical and Chemical Reference Data, 2006. **35**(2): p. 785-838.

[A1.42] McAuliffe, C., Solubility in water of paraffin, cycloparaffin, olefin, acetylene, cycloolefin, and aromatic hydrocarbons. Journal of Physical Chemistry, 1966. **70**: p. 1267-1275.

[A1.43] Polak, J. and B.C.Y. Lu, *Mutual Solubilities of Hydrocarbons and Water at 0 and 25 Degrees C.* Canadian Journal of Chemistry-Revue Canadienne De Chimie, 1973. **51**(24): p. 4018-4023.

[A1.44] Jonsson, J.A., Vejrosta, J., and Novak, J., *Air/Water Partition Coefficients for Normal Alkanes (n-Pentane to n-Nonane)*. Fluid Phase Equilibria, 1982. **9**(3): p. 279-286.

[A1.45] Price, L.C., *Aqueous Solubility of Petroleum as applied to its Origin and Primary Migration*. The American Association of Petroleum Geologists bulletin, 1976. **60**(2): p. 213-244.

[A1.46] Nelson, H.D. and C.L. Deligny, *Determination of Solubilities of some n-Alkanes in Water at Different Temperatures by Means of Gas Chromatography*. Recueil Des Travaux Chimiques Des Pays-Bas, 1968. **87**(6): p. 528-&.

[A1.47] Connolly, J.F., Solubility of Hydrocarbons in Water Near the Critical Solution Temperatures. Journal of Chemical and Engineering Data, 1966. **11**(1): p. 13-21.

[A1.48] Pierotti, R.A., and Liabastre, A.A., *Structure and Properties of Water Solutions*, in *PB Rep.* 1972, U.S. National Technical Information Service. p. 113.

[A1.49] Maczynski, A., et al., *IUPAC-NIST Solubility Data Series.* 81. Hydrocarbons with Water and Seawater-Revised and Updated. Part 4. C_6H_{14} Hydrocarbons with Water. Journal of Physical and Chemical Reference Data, 2005. **34**(2): p. 709-753.

[A1.50] McBain, J.W. and K.J. Lissant, *The Solubilization of Four Typical Hydrocarbons in Aqueous Solution by Three Typical Detergents*. The Journal of physical and colloid chemistry, 1951. **55**(5): p. 655-62.

[A1.51] Leinonen, P.J. and D. Mackay, *Multicomponent Solubility of Hydrocarbons in Water*. Canadian Journal of Chemical Engineering, 1973. **51**(2): p. 230-233.

[A1.52] Mackay, D., Shiu, W.J., and Wolkoff, A.W., *Water Quality Parameters*, in *Symposium on Water Quality Parameters-Selection, Measurement, and Monitoring*. 1973, ASTM: Canada Centre for Inland Waters, Nurlington, Ontario, Canada.

[A1.53] Aquanyuen, M., D. Mackay, and W.Y. Shiu, *Solubility of Hexane, Phenanthrene, Chlorobenzene, and P-Dichlorobenzene in Aqueous-Electrolyte Solutions.* Journal of Chemical and Engineering Data, 1979. **24**(1): p. 30-34.

[A1.54] Tsonopoulos, C. and G.M. Wilson, *High-Temperature Mutual Solubilities of Hydrocarbons and Water .1. Benzene, Cyclohexane and Normal-Hexane.* AIChE Journal, 1983. **29**(6): p. 990-999.

[A1.55] Deloos, T.W., W.G. Penders, and R.N. Lichtenthaler, *Phase-Equilibria and Critical Phenomena in Fluid (Normal-Hexane + Water) at High-Pressures and Temperatures.* Journal of Chemical Thermodynamics, 1982. **14**(1): p. 83-91.

[A1.56] Kudchadker, A.P., *The Solubility of Benzene and of Hexane in Water*. 1961, University of Texas: Austin.

[A1.57] Maczynski, A., et al., *IUPAC-NIST Solubility Data Series*. 81. Hydrocarbons with Water and Seawater-Revised and Updated. Part 5. C-7 Hydrocarbons with Water and Heavy Water. Journal of Physical and Chemical Reference Data, 2005. **34**(3): p. 1399-1487.

[A1.58] Shaw, D.G., et al., *IUPAC-NIST Solubility Data Series.* 81. *Hydrocarbons with Water and Seawater Revised and Updated. Part 7.* C_8H_{12} - C_8H_{18} *Hydrocarbons with Water.* Journal of Physical and Chemical Reference Data, 2005. **34**(4): p. 2261-2298.

[A1.59] Shaw, D.G., et al., *IUPAC-NIST Solubility Data Series.* 81. Hydrocarbons with Water and Seawater - Revised and Updated. Part 8. C-9 Hydrocarbons with Water. Journal of Physical and Chemical Reference Data, 2005. **34**(4): p. 2299-2345.

[A1.60] McAuliffe, C., Solubility in Water of Normal C9 and C10, Alkane Hydrocarbons. Science (New York, N.Y.), 1969. **163**(3866): p. 478-9.

[A1.61] Shaw, D.G., et al., *IUPAC-NIST Solubility Data Series.* 81. *Hydrocarbons with Water and Seawater-Revised and Updated. Part 9. C-10 Hydrocarbons with Water.* Journal of Physical and Chemical Reference Data, 2006. **35**(1): p. 93-151.

[A1.62] Franks, F., Solute-Water Interactions and the Solubility behaviour of Long-chain Paraffin Hydrocarbons. Nature, 1966. **210**: p. 87-88.

[A1.63] Becke, H. and G. Quitzsch, *Phase-Equilibrium Behavior of Ternary-Systems of C4-Alcohol-Water-Hydrocarbon Type*. Chemische Technik, 1977. **29**(1): p. 49-51.

[A1.64] Breman, B.B., et al., *Gas-Liquid Solubilities of Carbon-Monoxide, Carbon-Dioxide, Hydrogen, Water, 1-Alcohols (* $1 \le N \le 6$ *), and n-Paraffins (* $2 \le N \le 6$ *) in Hexadecane, Octacosane, 1-Hexadecanol, Phenanthrene, and Tetraethylene Glycol at Pressures up to 5.5 MPa and Temperatures from 293 to 553-K.* Journal of Chemical and Engineering Data, 1994. **39**(4): p. 647-666.

[A1.65] Shaw, D.G., et al., *IUPAC-NIST Solubility Data Series*. 81. Hydrocarbons with Water and Seawater-Revised and Updated. Part 10. C-11 and C-12 Hydrocarbons with Water. Journal of Physical and Chemical Reference Data, 2006. **35**(1): p. 153-203.

[A1.66] Sutton, C. and J.A. Calder, *Solubility of Higher Molecular-Weight n-Paraffins in Distilled Water and Seawater*. Environmental Science & Technology, 1974. **8**(7): p. 654-657.

67] Bergin, G., *Prévision de la solubilité des hydrocarbures dans l'eau en fonction de la température et de la pression.* 2002, Clermont-Ferrand 2.

[A1.68] Yoshida, F. and T. Yamane, *Hydrocarbon uptake by Microorganisms - Supplementary Study*. Biotechnology and Bioengineering, 1971. **13**(5): p. 691-&.

[A1.69] Maczynski, A., et al., *IUPAC-NIST Solubility Data Series*. 81. Hydrocarbons with Water and Seawater - Revised and Updated. Part 3. C_6H_8 - C_6H_{12} Hydrocarbons with Water and Heavy Water. Journal of Physical and Chemical Reference Data, 2005. **34**(2): p. 657-708.

[A1.70] De Hemptinne, J.C., et al., *Aqueous Solubility of Hydrocarbon Mixtures*. Revue De L Institut Francais Du Petrole, 1998. **53**(4): p. 409-419.

[A1.71] Marche, C., et al., Apparatus for the on-line GC Determination of Hydrocarbon Solubility in Water: Benzene and Cyclohexane from 70 Degrees C to 150 Degrees C. Journal of Chemical and Engineering Data, 2003. **48**(2): p. 398-401.

[A1.72] de Villiers, A.J., et al., *Evaluation of the PC-SAFT, SAFT and CPA Equations of State in Predicting Derivative Properties of Selected Non-Polar and Hydrogen-Bonding Compounds.* Fluid Phase Equilibria, 2013. **338**: p. 1-15.

[A1.73] Mackay, D. and W.Y. Shiu, *Determination of Solubility of Hydrocarbons in Aqueous Sodium-Chloride Solutions*. Canadian Journal of Chemical Engineering, 1975. **53**(2): p. 239-242.

[A1.74] Guseva, A.N. and E.I. Parnov, *IUPAC-NIST Solubility Data Series.106. 1,4-Dimethylcyclohexane With Water.* Vestn. Mosk. Univ. Khim., 1964. **19**: p. 77-78.

[A1.75] Bohon, R.L., and Claussen, W.F., *The Solubility of Aromatic Hydrocarbons in Water*. Journal of the American Chemical Society, 1951. **73**(4): p. 1571-1578.

[A1.76] Brown, R.L. and S.P. Wasik, *Method of Measuring Solubilities of Hydrocarbons in Aqueous-Solutions*. Journal of Research of the National Bureau of Standards Section a-Physics and Chemistry, 1974. **A 78**(4): p. 453-460.

[A1.77] Alexander, D.M., *The Solubility of Benzene in Water*. Journal of Physical Chemistry, 1959. **63**: p. 1021-1022.

[A1.78] Gross, P.M., and Saylor, J.H., *The Solubilities of Certain Slightly Organic Compounds in Water*. Journal of the American Chemical Society, 1931. **53**: p. 1744-1751.

[A1.79] Taha, A.A., Grigsby, R.D., Johnson, J.R., Christian, S.D., Affsprung, H.E., *Manometric Apparatus for Vapour and Solution Studies*. Journal of Chemical Education, 1966. **43**: p. 432-435.

[A1.80] Maczynski, A., et al., *IUPAC-NIST Solubility Data Series*. 81. Hydrocarbons with Water and Seawater - Revised and Updated. Part 2. Benzene with Water and Heavy Water. Journal of Physical and Chemical Reference Data, 2005. **34**(2): p. 477-552.

[A1.81] Sanemasa, I., et al., Solubilities of Benzene and the Alkylbenzenes in Water - Method for obtaining Aqueous-Solutions Saturated with Vapors in Equilibrium with Organic Liquids. Chemistry Letters, 1981(2): p. 225-228.

[A1.82] Sanemasa, I., et al., Solubility Measurements of Benzene and the Alkylbenzenes in Water by Making use of Solute Vapor. Bulletin of the Chemical Society of Japan, 1982. **55**(4): p. 1054-1062.

[A1.83] Schwarz, F.P., *Measurement of the Solubilities of Slightly Soluble Organic Liquids in Water by Elution Chromatography*. Analytical Chemistry, 1980. **52**(1): p. 10-15.

[A1.84] Andrews, L.J., and Keefer, R.M., *Cation Complex of Compounds Containing Carbon-Carbon Double Bonds. IV. The Argentation of Aromatic Hydrocarbons.* Journal of the American Chemical Society, 1949. **71**(11): p. 3644-3647.

[A1.85] Klevens, H.B., *The Solubilization of Polycyclic Hydrocarbons*. Journal of Physical Chemistry, 1950. **54**(2): p. 283-298.

[A1.86] Shaw, D.G., et al., *IUPAC-NIST Solubility Data Series.* 81. Hydrocarbons with Water and Seawater-Revised and Updated. Part 6. C_8H_8 - C_8H_{10} Hydrocarbons with Water. Journal of Physical and Chemical Reference Data, 2005. **34**(3): p. 1489-1553.

[A1.87] Andrews, L.J. and R.M. Keefer, *Cation Complexes of Compounds Containing Carbon-Carbon Double Bonds. VII. Further Studies on the Argentation of Substituted Benzenes.* Journal of the Americain Chemical Society, 1950. **72**(11): p. 5034-5037.

[A1.88] Duan, Z.H. and R. Sun, An Improved Model calculating CO₂ Solubility in Pure Water and Aqueous NaCl Solutions from 273 to 533 K and from 0 to 2000 bar. Chemical Geology, 2003. **193**(3-4): p. 257-271.

[A1.89] Addicks, J., et al., *Solubility of Carbon Dioxide and Methane in Aqueous Methyldiethanolamine Solutions*. Journal of Chemical and Engineering Data, 2002. **47**(4): p. 855-860.

[A1.90] Versteeg, G.F. and W.P.M. Vanswaaij, *Solubility and Diffusivity of Acid Gases (CO₂, N₂O) in Aqueous Alkanolamine Solutions*. Journal of Chemical and Engineering Data, 1988. **33**(1): p. 29-34.

[A1.91] Postigo, M.A. and M. Katz, *Solubility and Thermodynamics of Carbon-Dioxide in Aqueous Ethanol Solutions*. Journal of Solution Chemistry, 1987. **16**(12): p. 1015-1024.

[A1.92] Zawisza, A. and B. Malesinska, *Solubility of Carbon-Dioxide in Liquid Water and of Water in Gaseous Carbon-Dioxide in the Range 0.2-5 MPa and at Temperatures up to 473-K.* Journal of Chemical and Engineering Data, 1981. **26**(4): p. 388-391.

[A1.93] Murray, C.N. and J.P. Riley, *Solubility of Gases in Distilled Water and Sea Water .4. Carbon Dioxide*. Deep-Sea Research, 1971. **18**(5): p. 533-&.

[A1.94] Li, Y.H. and T.F. Tsui, Solubility of CO_2 in Water and Sea Water. Journal of Geophysical Research, 1971. **76**(18): p. 4203-&.

[A1.95] Stewart, P.B. and P. Munjal, Solubility of Carbon Dioxide in Pure Water, Synthetic Sea Water, and Synthetic Sea Water Concentrates at 5 Degrees To 25 Degrees C and 10-Atm to 45-Atm Pressure. Journal of Chemical and Engineering Data, 1970. **15**(1): p. 67-&.

[A1.96] Yeh, S.Y. and R.E. Peterson, *Solubility of Carbon Dioxide, Krypton, and Xenon in Aqueous Solution*. Journal of pharmaceutical sciences, 1964. **53**: p. 822-4.

[A1.97] Ellis, A.J., and Golding, R.M., *The Solubility of Carbon Dioxide above 100 Degrees C in Water and in Sodium Chloride Solutions*. American Journal of Science, 1963. **261**: p. 47-60.

[A1.98] Harned, H.S., and Davis, R. Jr., *The Ionization Constant of Carbonic Acid in Water and the Solubility of Carbon Dioxide in Water and Aqueous Salt Solutions from O to 50°*. Journal of the American Chemical Society, 1943. **65**(10): p. 2030-2037.

[A1.99] Markham, A.E., and Kobe, K.A., *The Solubility of Carbon Dioxide and Nitrous Oxide in Aqueous Salt Solutions*. Journal of the American Chemical Society, 1940. **63**(2): p. 449-454.

[A1.100] Curry, J., and Hazelton, C.L., *The Solubility of Carbon Dioxide in Deuterium Oxide at* 25°. Journal of the American Chemical Society, 1938. **60**(11): p. 2771-2773.

[A1.101] Shedlovsky, T., and MacInnes, D.A., *The First Ionization Constant of Carbonic Acid, 0 to 38*°, *from Conductance Measurements*. Journal of the American Chemical Society, 1935. **57**(9): p. 1705-1710.

[A1.102] Morgan, O.M., and Maass, O., An Investigation of the Equilibria Existing in Gas-Water Systems forming Electrolytes. Canadian Journal of Research, 1931. **5**(2): p. 162-199.

[A1.103] Findlay, A., and Creighton, H.J.M., *The Influence of Colloids and Fine Suspensions on the Solubility of Gases in Water. Part I. Solubility of Carbon Dioxide and Nitrous Oxide*. Journal of the Chemical Society, 1910. **97**: p. 536-561.

[A1.104] Findlay, A., and Shen, B., *The Influence of Colloids and Fine Suspensions on the Solublity of Gases in Water. Part II. Solubility of Carbon Dioxide and of Hydrogen.* Journal of the Chemical Society, 1912. **101**: p. 1459-1468.

[A1.105] Valtz, A., et al., Vapour-Liquid Equilibria in the Carbon Dioxide-Water System, Measurement and Modelling from 278.2 to 318.2K. Fluid Phase Equilibria, 2004. 226: p. 333-344.

[A1.106] Mao, S. and Z. Duan, A thermodynamic Model for calculating Nitrogen Solubility, Gas Phase Composition and Density of the N₂-H₂O-NaCl System. Fluid Phase Equilibria, 2006. **248**(2): p. 103-114.

[A1.107] Tokunaga, J., Solubilities of Oxygen, Nitrogen, and Carbon-Dioxide in Aqueous Alcohol Solutions. Journal of Chemical and Engineering Data, 1975. **20**(1): p. 41-46.

[A1.108] Purwanto, Y.A., et al., *Concentration of Liquid Foods by the use of Gas Hydrate*. Journal of Food Engineering, 2001. **47**(2): p. 133-138.

[A1.109] Cosgrove, B.A. and J. Walkley, *Solubilities of Gases in* H_2O and $2H_2O$. Journal of Chromatography, 1981. **216**(OCT): p. 161-167.

[A1.110] Wilcock, R.J. and R. Battino, *Solubility of Oxygen-Nitrogen Mixture in Water*. Nature, 1974. **252**(5484): p. 614-615.

[A1.111] Murray, C.N., Riley, J.P., Wilson, T.R.S., *The Solubility of Gases in Distilled Water and Sea Water—I. Nitrogen.* Deep-Sea Research, 1969. **16**: p. 297-310.

112] Douglas, E., Solubilities of Oxygen, Argon, and Nitrogen in Distilled Water. Journal of Physical Chemistry, 1964. **68**: p. 169-174.

[A1.113] Klots, C.E., and Benson, B.B., *Solubilities of Nitrogen, Oxygen, and Argon In Distilled Water*. Journal of Marine Reserach, 1963. **21**: p. 48-57.

[A1.114] Farhi, L.E., A.W. Edwards, and T. Homma, *Determination of Dissolved* N_2 *in Blood by Gas Chromatography and* $(a-A)N_2$ *Difference.* Journal of applied physiology, 1963. **18**: p. 97-106.

[A1.115] Adeney, W.E., and Becker, H.G., *On the Rate of Solution of Atmospheric Nitrogen and Oxygen by Water.* The Scientific proceedings of the Royal Dublin Society, 1919. **15**(609-628).

[A1.116] Fox, C.J.J., On the Coefficients of Absorption of Nitrogen and Oxygen in Distilled Water and Sea-Water, and of Atmospheric Carbonic Acid in Sea-Water. Transactions of the Faraday Society, 1909. **5**: p. 68-86.

[A1.117] Chapoy, A., et al., *Gas Solubility Measurement and Modeling for the Nitrogen plus Water System from 274.18 K to 363.02 K.* Journal of Chemical and Engineering Data, 2004. **49**(4): p. 1110-1115.

[A1.118] Lee, J.I. and A.E. Mather, *Solubility of Hydrogen-Sulfide in Water*. Berichte Der Bunsen-Gesellschaft-Physical Chemistry Chemical Physics, 1977. **81**(10): p. 1020-1023.

[A1.119] Kuranov, G., et al., Solubility of Single Gases Carbon Dioxide and Hydrogen Sulfide in Aqueous Solutions of N-Methyldiethanolamine in the Temperature Range 313-413 K at Pressures up to 5 MPa. Industrial & Engineering Chemistry Research, 1996. **35**(6): p. 1959-1966.

[A1.120] Suleimenov, O.M. and R.E. Krupp, Solubility of Hydrogen-Sulfide in Pure Water and in NaCl Solutions, from 20-Degrees-C to 320-Degrees-C and at Saturation Pressures. Geochimica Et Cosmochimica Acta, 1994. **58**(11): p. 2433-2444.

[A1.121] Barrett, T.J., G.M. Anderson, and J. Lugowski, *The Solubility of Hydrogen-Sulfide in 0-5 M NaCl Solutions at 25-Degrees-95-Degrees-C and one Atmosphere*. Geochimica Et Cosmochimica Acta, 1988. **52**(4): p. 807-811.

[A1.122] Douabul, A.A. and J.P. Riley, *Solubility of Gases in Distilled Water and Seawater .5*. *Hydrogen-Sulfide*. Deep-Sea Research Part a-Oceanographic Research Papers, 1979. **26**(3): p. 259-268.

[A1.123] Pohl, H.A., Thermodynamics of the Hydrogen Sulfide -Water-System Relevant to the Dual Temperature Process for the Production of Heavy Water. Journal of Chemical and Engineering Data, 1961. **6**(4): p. 515-521.

[A1.124] Wright, R.H., and Maass, O., *The Solubility of Hydrogen Sulphide in Water from the Vapor Pressures of the Solutions*. Canadian Journal of Chemical Engineering, 1932. **6**(1): p. 94-101.

[A1.125] Carroll, J.J. and A.E. Mather, *Phase Equilibrium in the System Water-Hydrogen Sulphide: Experimental Determination of the LLV Locus.* The Canadian Journal of Chemical Engineering, 1989. **67**(468-470).

[A1.126] Selleck, F.T., L.T. Carmichael, and B.H. Sage, *Phase Behavior in the Hydrogen Sulfide-Water System*. Industrial & Engineering Chemistry, 1952. **44**: p. 2219-2226.

[A1.127] Burgess, M.P., and Germann, R.P., *Physical Properties of Hydrogen Sulfide Water Mixtures*. AIChE Journal, 1969. **15**(2): p. 272-275.

[A1.128] Wiebe, R. and V.L. Gaddy, *The Solubility of Hydrogen in Water at 0, 50, 75 and 100 Degrees from 25 to 1000 Atmospheres.* J. Am. Chem. Soc., 1934. **56**: p. 76-79.

[A1.129] Kling, G. and G. Maurer, Solubility of Hydrogen in Aqueous Ethanolamine Solutions at Temperatures between 323-K And 423-K. Journal of Chemical and Engineering Data, 1991. **36**(4): p. 390-394.

[A1.130] Pray, H.A., C.E. Schweickert, and B.H. Minnich, *Solubility of Hydrogen, Oxygen, Nitrogen, and Helium in Water at Elevated Temperatures.* Ind. Eng. Chem., 1952. **44**(5): p. 1146-1151.

[A1.131] Young, C.L., ed. *IUPAC Solubility Data Series, Hydrogen and Deuterium*. Vol. 5/6. 1981, Pergamon Press: Oxford, England.

[A1.132] Gillespie, P.C. and G.M. Wilson, *Vapor-Liquid Equilibrium Data on Water Substitute Gas Components: N*₂-H₂O, H₂-H₂O, CO-H₂O, H₂-CO-H₂O and H₂S-H₂O. 1980, GPA Report RR41.

APPENDIX A.2. BINARY SYSTEMS CONTAINING METHANOL

Table A.2: Sources	of vapour-liquid	and liquid-liquid	equilibrium	data for binary
systems with methand	əl			

Components	VLE	LLE	Data	Temperature	Pressure
-			rejected	range	range [MPa]
	[A2.1], [A2.2],				
Methane	[A2.3], [A2.4],			183 - 472	0.1 - 250
	[A2.5], [A2.6],				
	[A2.7], [A2.8]				
	[A2.4], [A2.9],				
	[A2.10], [A2.6],		[A2.11],		
Ethane	[A2.11], [A2.12],		[A2.16],	184 – 373	0.06 - 7
	[A2.13], [A2.14],		[A2.17]		
	[A2.15], [A2.16]				
Propane	[A2.18], [A2.19],			293 – 474	0.06 – 9
Topane	[A2.20], [A2.21],			293 - 474	0.00 - 9
-	[A2.22]				
	[A2.23], [A2.20],				
<i>n</i> -Butane	[A2.24], [A2.21],	[A2.28]	[A2.28]	264 - 470	0.06 - 140
	[A2.25], [A2.26],				
	[A2.22], [A2.27]		[A2.28],		
<i>n</i> -Pentane	[A2.29], [A2.30],	[A2.33],	[A2.33],	270 - 423	0.05 - 140
<i>n</i> i chiune	[A2.31], [A2.32]	[A2.28]	[A2.34]	270 120	0.00 1.0
			[112.34]		
		[A2.44],	[1226]		
	[A2.32],	[A2.45],	[A2.36],		
	[A2.35],[A2.36],	[A2.46],	[A2.38], [A2.52]		
<i>n</i> -Hexane	[A2.37], [A2.38],	[A2.47],	[A2.32] [A2.44],	255 - 513	0.02 - 151
<i>n</i> -mexalle	[A2.39], [A2.40],	[A2.48],	[A2.44], [A2.49],	255 - 515	0.02 - 151
	[A2.41], [A2.42],	[A2.49],	[A2.49], [A2.34],		
	[A2.43]	[A2.34],	[A2.54], [A2.50]		
		[A2.50],	[A2.50]		
		[A2.51]			
		[A2.55],			
		[A2.33],			
		[A2.56],	[A2.36],		
	[A2.36], [A2.38],	[A2.57],	[A2.38],		
<i>n</i> -Heptane	[A2.53], [A2.54]	[A2.47],	[A2.53],	268 - 540	0.01 - 151
	[[A2.48],	[A2.33],		
		[A2.58],	[A2.56]		
		[A2.34],			
		[A2.51],			
		[A2.59]			

Appendix A.2. Binary Systems Containing Methanol

Temperature Pressure Data VLE LLE Components rejected range [K] range [MPa] [A2.36], [A2.60], [A2.56], *n*-Octane [A2.56], 278 - 3720.1 - 151[A2.57], [A2.59] [A2.48], [A2.34] [A2.56], [A2.57], [A2.60], [A2.36] 416 - 5371 - 7.5*n*-Nonane [A2.61], [A2.49], [A2.33], [A2.62] [A2.56], [A2.57], [A2.62], 422 - 5401 - 8*n*-Decane [A2.36] [A2.61], [A2.63], [A2.49], [A2.33], *n*-Undecane [A2.57], 278 - 3760.1 [A2.62], [A2.63] [A2.57], 278 - 5360.1 – 9 *n*-Dodecane [A2.36] [A2.62], [A2.63] [A2.36], *n*-Tetradecane 298 - 5350.1 – 9 [A2.65] 5.10-4 -298 - 318*n*-Hexadecane [A2.66] 0.04 [A2.67], *i*-Butane [A2.68], 273 - 4230.03 - 5[A2.69], [A2.20] 297 - 304*i*-Pentane [A2.70] 0.1 [A2.71], 2.3-[A2.52] 283 - 3340.1 [A2.72], Dimethylbutane [A2.73] 2,2-[A2.52] 275 - 2960.1 Dimethylbutane

Table A.2 (to be continued): Sources of vapour-liquid and liquid-liquid equilibrium data for binary systems with methanol

Appendix A.2. Binary Systems Containing Methanol

Components	VLE	LLE	Data rejected	Temperature range [K]	Pressure range [MPa]
Cyclohexane	[A2.74], [A2.75], [A2.76], [A2.39],	[A2.52], [A2.58], [A2.77], [A2.78], [A2.79], [A2.80], [A2.80], [A2.81], [A2.82], [A2.46], [A2.83]	[A2.81], [A2.84], [A2.85]	278 - 333	0.01 – 14
Cycloheptane		[A2.44]		290 - 340	0.1
Cyclooctane		[A2.44]		266 - 358	0.1
Methyl- cyclopentane	[A2.86], [A2.87]	[A2.88]		296 - 345	0.1 – 120
Methylcyclo- hexane	[A2.53],	[A2.89], [A2.90]		298 - 318	0.03 - 0.1
Benzene	[A2.91], [A2.92], [A2.93], [A2.94], [A2.95], [A2.96], [A2.97], [A2.39], [A2.98], [A2.87], [A2.99], [A2.53], [A2.100], [A2.101], [A2.102], [A2.103], [A2.104]		[A2.104]	298 - 353	0.02 – 0.1
Toluene	[A2.100], [A2.105], [A2.106], [A2.53], [A2.107], [A2.108]			313 - 384	0.008 - 0.1
Ethylbenzene	[A2.109], [A2.109]			338 - 407	0.1
o-Xylene	[A2.110], [A2.111]			336 - 415	0.1
<i>p</i> -Xylene	[A2.112], [A2.100]			313 - 409	0.003 - 0.1

Table A.2 (to be continued): Sources of vapour-liquid and liquid-liquid equilibrium data for binary systems with methanol

Components	VLE	LLE	Data rejected	Temperature range [K]	Pressure range [MPa]
Carbon dioxide	[A2.113], [A2.114], [A2.115], [A2.116], [A2.117], [A2.118], [A2.119], [A2.120], [A2.121], [A2.122], [A2.123], [A2.122], [A2.125], [A2.124], [A2.125], [A2.126], [A2.127], [A2.128], [A2.129], [A2.3]		[A2.130]	213 - 478	0.1 – 18.5
Nitrogen	[A2.3], [A2.131], [A2.8], [A2.6], [A2.132], [A2.133], [A2.12], [A2.134], [A2.125], [A2.5], [A2.135]			213 - 373	0.1 – 108
Hydrogen sulphide	[A2.136], [A2.137], [A2.138], [A2.124]			223 - 448	$2.10^{-4} - 11$
Hydrogen	[A2.139], [A2.140], [A2.134], [A2.141], [A2.3]		[A2.130], [A2.142]	213 - 477	0.04 - 110
Ethylene	[A2.143], [A2.144], [A2.12], [A2.145], [A2.146], [A2.147]	[A2.145], [A2.146]	[A2.145], [A2.143], [A2.147]	240 - 432	0.1 – 15.5
Propylene	[A2.148]			298	0.5 - 2
Water	[A2.149], [A2.150], [A2.151], [A2.152], [A2.153], [A2.154], [A2.155], [A2.156], [A2.157], [A2.156], [A2.157], [A2.158], [A2.161], [A2.160], [A2.161], [A2.162], [A2.163], [A2.164], [A2.165], [A2.166], [A2.167], [A2.168]		[A2.169]	308 - 442	0.006 – 2

REFERENCES

[A2.1] Hong, J.H., et al., *The Measurement and Interpretation of the Fluid-Phase Equilibria of a Normal Fluid in a Hydrogen-Bonding Solvent - The Methane Methanol System.* Fluid Phase Equilibria, 1987. **38**(1-2): p. 83-96.

[A2.2] Yarym-Agaev, N.L., et al., Zh. Prikl. Khim., 1985. 58: p. 165-168.

[A2.3] Brunner, E., W. Hültenschmidt, and G. Schlichthärle, *Fluid Mixtures at High Pressures. IV. Isothermal Phase Equilibria in Binary Mixtures Consisting of (Methanol + Hydrogen or Nitrogen or Methane or Carbon Monoxide or Carbon Dioxide).* J. Chem. Thermodynamics, 1986. **19**(273-291).

[A2.4] Wang, L.K., et al., *Experimental Study on the Solubility of Natural Gas Components in Water with or without Hydrate Inhibitor*. Fluid Phase Equilibria, 2003. **207**(1-2): p. 143-154.

[A2.5] Takeuchi, K., K. Matsumura, and K. Yaginuma, *Vapor-Liquid-Equilibria for Multicomponent Systems Containing Methanol-Acid Gases .1. The Solubility of Inert-Gases in Methanol.* Fluid Phase Equilibria, 1983. **14**(OCT): p. 255-263.

[A2.6] Hemmaplardh, B. and A.D.J. King, Solubility of Methanol in Compressed Nitrogen, Argon, Methane, Ethylene, Ethane, Carbon Dioxide, and Nitrous Oxide. Evidence for Association of Carbon Dioxide with Methanol in the Gas Phase. The Journal of Physical Chemistry, 1972. **76**(15): p. 2170-2175. [A2.7] Frost, M., et al., Vapor-Liquid Equilibrium of Methane with Water and Methanol. Measurements and Modeling. J. Chem. Eng. Data, 2013.

[A2.8] Krichevsky, I. and M. Koroleva, *The solubility of Methanol in Compressed Gases*. Acta Pysicochim. URSS, 1941. **15**(327-342).

[A2.9] Ruffine, L., et al., New Apparatus for Low-Temperature Investigations: Measurements of the Multiphase Equilibrium of Mixtures containing Methane, Ethane, Propane, Butane, Methanol, and Carbon Dioxide. Industrial & Engineering Chemistry Research, 2005. 44(22): p. 8387-8392.

[A2.10] Ohgaki, K., F. Sano, and T. Katayama, *Isothermal Vapor-Liquid-Equilibrium Data for Binary-Systems containing Ethane at High-Pressures*. Journal of Chemical and Engineering Data, 1976. **21**(1): p. 55-58.

[A2.11] Ma, Y.H. and J.P. Kohn, *Multiphase and Volumetric Equilibria of the Ethane-Methanol System at Temperatures between -40°C and 100°C.* J. Chem. Eng. Data, 1964. **9**: p. 3-5.

[A2.12] Boyer, F.L. and L.J. Bircher, *The Solubility of Nitrogen, Argon, Methane, Ethylene and Ethane in Normal Primary Alcohols.* J. Phys. Chem., 1960. **64**: p. 1330-1331.

[A2.13] Ben-Naim, A., J. Wilf, and M. Yaacobi, *Hydrophobic Interaction in Light and Heavy Water*. Journal of Physical Chemistry, 1973. **77**: p. 95-102.

[A2.14] Yaacobi, M. and A. Ben-Naim, *Solvophobic Interaction*. The Journal of Physical Chemistry, 1974. **78**(2): p. 175-178.

[A2.15] Ishihara, K., H. Tanaka, and M. Kato, *Phase Equilibrium Properties of Ethane plus Methanol System at 298.15 K.* Fluid Phase Equilibria, 1998. **144**(1-2): p. 131-136.

[A2.16] Lam, D.H. and K.D. Luks, *Multiphase Equilibrium Behavior of the Mixture Ethane* + *Methanol* + *1-Decanol*. Journal of Chemical and Engineering Data, 1991. **36**(3): p. 307-311.

[A2.17] Zeck, S. and H. Knapp, Vapor Liquid and Vapor Liquid Liquid-Phase Equilibria for Binary and Ternary-Systems of Nitrogen, Ethane and Methanol - Experiment And Data Reduction. Fluid Phase Equilibria, 1986. **25**(3): p. 303-322.

[A2.18] Nagahama, K., et al., Determination of Vapor-Liquid Equilibrium from Total Pressure Measurement. C₃ Hydrocarbon/Solvent. Sekiyu Gakkaishi, 1971. **14**: p. 252-256.

[A2.19] Galivel-Solastiouk, F., S. Laugier, and D. Richon, *Vapor-Liquid Equilibrium Data for the Propane-Methanol and Propane-Methanol-Carbon Dioxide System*. Fluid Phase Equilibria, 1986. **28**: p. 73-85.

[A2.20] Kretschmer, C.B. and R. Wiebe, *Solubility of Gaseous Paraffins in Methanol and Isopropyl Alcohol.* Journal of the American Chemical Society, 1952. **74**(5): p. 1276-1277.

[A2.21] Leu, A.D., et al., *The Equilibrium Phase Properties of the Propane-Methanol and n-Butane-Methanol Binary-Systems*. Canadian Journal of Chemical Engineering, 1992. **70**(2): p. 330-334.

[A2.22] Courtial, X., et al., *Methanol Distribution (as a Contaminant) in Fractionation Products and Freeze Out Boundaries*, in *Research Report 219*. Mines ParisTech.

[A2.23] Miyano, Y. and W. Hayduk, Solubility of Butane in Several Polar and Nonpolar-Solvents and in an Acetone Butanol Solvent Solution. Journal of Chemical and Engineering Data, 1986. 31(1): p. 77-80.
[A2.24] Petty, L.B. and J.M. Smith, Volumetric Behavior of the Methanol - n-Butane System. Ind. Eng.

Chem., 1955. **47**: p. 1258-1265.

[A2.25] Dell'Era, C., et al., *Vapour-Liquid Equilibrium for the Systems Butane plus Methanol*, +2-*Propanol*, +1-*Butanol*, +2-*Butanol*, +2-*Methyl*-2-*Propanol at 364.5 K*. Fluid Phase Equilibria, 2007. **254**(1-2): p. 49-59.

[A2.26] Moilanen, P., et al., Vapor-Liquid Equilibrium for Butane plus Methanol, plus 2-Propanol, plus 2-Butanol, and plus 2-Methyl-2-Propanol (TBA) at 323 K. Journal of Chemical and Engineering Data, 2008. **53**(1): p. 83-88.

[A2.27] Courtial, X., et al., Vapor-Liquid Equilibrium in the n-Butane plus Methanol System, Measurement and Modeling from 323.2 to 443.2 K. Fluid Phase Equilibria, 2009. **277**(2): p. 152-161.

[A2.28] Haarhaus, U. and G.M. Schneider, (*Liquid+Liquid*) Phase-Equilibria in (Methanol+Butane) and (Methanol+Pentane) at Pressures from 0.1 to 140 MPa. Journal of Chemical Thermodynamics, 1988. **20**(10): p. 1121-1129.

[A2.29] Wilsak, R.A., S.W. Campbell, and G. Thodos, *Vapor-Liquid-Equilibrium Measurements for the n-Pentane Methanol System at 372.7-K, 397.7 and 422.6-K.* Fluid Phase Equilibria, 1987. **33**(1-2): p. 157-171.

[A2.30] Tenn, F.G. and R.W. Missen, A Study of the Condensation of Miscible Liquids. Part I: The Equilibrium Relations. Can. J. Chem. Eng., 1963. **41**(1): p. 12-14.

[A2.31] Thomas, S., V.R. Bhethanabotla, and S.W. Campbell, *Total Pressure Measurements for Normal-Pentane Methanol-2-Butanol at 303.15-K.* Journal of Chemical and Engineering Data, 1991. **36**(4): p. 374-378.

[A2.32] Blanco, A.M. and J. Ortega, *Experimental Study of Miscibility, Density and Isobaric Vapor-Liquid Equilibrium Values for Mixtures of Methanol in Hydrocarbons (C5, C6).* Fluid Phase Equilibria, 1996. **122**(1-2): p. 207-222.

[A2.33] Bernabe, D., A. Romeromartinez, and A. Trejo, *Liquid Liquid Coexistence Curves for Binary-Systems*. Fluid Phase Equilibria, 1988. **40**(3): p. 279-288.

[A2.34] Orge, B., et al., *Mixing Properties of (Methanol, Ethanol, or 1-Propanol) with (n-Pentane, n-Hexane, n-Heptane and n-Octane) at 298.15 K.* Fluid Phase Equilibria, 1997. **133**(1-2): p. 213-227.

[A2.35] Choi, J.S., D.W. Park, and J.N. Rhim, *Isothermal Phase Equilibria for the Ternary System* (*Methanol(1)-n-Hexane(2)-n-Heptane(3)*). Hwahak Konghak (Journal of the Korean Institue of Chemical Engineers), 1985. **23**(2): p. 89-96.

[A2.36] Deloos, T.W., W. Poot, and J.D. Arons, *Vapor-Liquid-Equilibria and Critical Phenomena in Methanol* + *n-Alkane Systems*. Fluid Phase Equilibria, 1988. **42**: p. 209-227.

[A2.37] Ferguson, J.B., *The System Methyl Alcohol-n-Hexane at 45 Degrees*. J. Phys. Chem., 1932. **36**: p. 1123-1128.

[A2.38] Hongo, M., et al., Vapor-Liquid-Equilibria of Methanol plus Hexane, Methanol plus Heptane, Ethanol plus Heptane, and Ethanol plus Octane at 298.15-K. Journal of Chemical and Engineering Data, 1994. **39**(4): p. 688-691.

[A2.39] Hwang, S.C. and R.L. Robinson, *Vapor-Liquid-Equilibria at 25-Degrees-C for 9 Alcohol-Hydrocarbon Binary-Systems*. Journal of Chemical and Engineering Data, 1977. **22**(3): p. 319-325.

[A2.40] Goral, M., P. Oracz, and S. Warycha, *Vapour-Liquid Equilibria - XIV. The Ternary System Cyclohexane-Methanol-Hexane at 293.15 K.* Fluid Phase Equilibria, 2000. **169**(1): p. 85-99.

[A2.41] Oracz, P. and S. Warycha, *Vapor-Liquid-Equilibria* .7. *The Ternary-System Hexane-Methanol-Acetone at 313.15 K.* Fluid Phase Equilibria, 1995. **108**(1-2): p. 199-211.

[A2.42] Raal, J.D., R.K. Code, and D.A. Best, *Examination of Ethanol-n-Heptane, Methanol-n-Hexane Systems Using New Vapor-Liquid Equilibrium Still.* J. Chem. Eng. Data, 1972. **17**(2): p. 211-216.

[A2.43] Brunner, E., *Fluid Mixtures at High-Pressures .6. Phase-Separation and Critical Phenomena in* 18 (Normal-Alkane + Ammonia) and 4 (Normal-Alkane + Methanol) Mixtures. Journal of Chemical Thermodynamics, 1988. **20**(3): p. 273-297.

[A2.44] Hradetzky, G. and D.A. Lempe, *Phase-Equilibria in Binary and Higher Systems Methanol* + *Hydrocarbon(S)* .1. *Experimental-Determination of Liquid Liquid Equilibrium Data and Their Representation using the NRTL Equation*. Fluid Phase Equilibria, 1991. **69**: p. 285-301.

[A2.45] Alessi, P., M. Fermeglia, and I. Kikic, *Liquid Liquid Equilibrium of Cyclohexane Normal-Hexane Methanol Mixtures - Effect of Water-ContenT*. Journal of Chemical and Engineering Data, 1989. **34**(2): p. 236-240.

[A2.46] Balasubramanian, D. and P. Mitra, *Critical Solution Temperatures of Liquid-Mixtures and the Hydrophobic Effect.* Journal of Physical Chemistry, 1979. **83**(21): p. 2724-2727.

[A2.47] Casas, L.M., B. Orge, and O. Ferreira, *Liquid-Liquid Equilibria of Mixtures Containing Methyl Acetate plus Methanol plus Hexane or Heptane*. Journal of Chemical and Engineering Data, 2008. **53**(1): p. 89-93.

[A2.48] Marino, G., et al., *Liquid-liquid Equilibria of Acetone plus Methanol plus n-Alkane (C-6-C-8) at Different Temperatures.* Journal of Chemical and Engineering Data, 2000. **45**(3): p. 457-460.

[A2.49] Holscher, I.F., G.M. Schneider, and J.B. Ott, *Liquid-Liquid Phase-Equilibria of Binary-Mixtures* of Methanol with Hexane, Nonane and Decane at Pressures up to 150 MPa. Fluid Phase Equilibria, 1986. **27**: p. 153-169.

[A2.50] Radice, F.C. and H.N. Knickle, *Liquid-Liquid Equilibria for System Methanol-2-Propanol-Normal-Hexane*. Journal of Chemical and Engineering Data, 1975. **20**(4): p. 371-372.

[A2.51] Savini, C.G., Winterha.Dr, and H.C. Vanness, *Heats of Mixing for Partially Miscible Systems - Methanol-n-Hexane and Methanol-n-Heptane*. Journal of Chemical and Engineering Data, 1965. **10**(2): p. 171-&.

[A2.52] Trejo, A., P. Yanez, and R. Eustaquio-Rincon, *Liquid-Liquid Coexistence Curves for Binary Systems: Methanol* + *Cyclohexane and plus Several Isomers of Hexane*. Journal of Chemical and Engineering Data, 2006. **51**(3): p. 1070-1075.

[A2.53] Oh, J.H. and S.J. Park, Vapor-Liquid Equilibria for the Ternary Systems of Methyl Tert-Butyl Ether plus Methanol plus Methylcyclohexane and Methyl Tert-Butyl Ether plus Methanol plus n-Heptane and Constituent Binary Systems at 313.15 K. Journal of Chemical and Engineering Data, 2005. **50**(5): p. 1564-1569.

[A2.54] Segovia, J.J., et al., *Excess thermodynamic Properties of Binary and Ternary Mixtures containing Methyl 1,1-Dimethylethyl Ether (MTBE), n-Heptane, and Methanol at T=313.15 K.* Journal of Chemical Thermodynamics, 1999. **31**(9): p. 1231-1246.

[A2.55] Chamorro, C.R., et al., *Experimental Investigation of the Vapor-Liquid Equilibrium at 313.15 K of the Ternary System Tert-Amylmethyl Ether (TAME) plus n-Heptane plus Methanol.* Fluid Phase Equilibria, 1999. **165**(2): p. 197-208.

[A2.56] Higashiuchi, H., et al., *Measurement and Correlation of Liquid-Liquid Equilibria of Binary and Ternary-Systems containing Methanol and Hydrocarbons*. Fluid Phase Equilibria, 1987. **36**: p. 35-47.

[A2.57] Higashiuchi, H., T. Watanabe, and Y. Arai, *Liquid-Liquid Equilibria of Ternary Systems containing Alkane, Methanol, and Ether.* Fluid Phase Equilibria, 1997. **136**(1-2): p. 141-146.

[A2.58] Nagata, I., Liquid Liquid Equilibria for Ternary Mixtures containing 2 Alcohols and one Saturated-Hydrocarbon. Thermochimica Acta, 1988. **127**: p. 337-346.

[A2.59] Ott, J.B., I.F. Holscher, and G.M. Schneider, (*Liquid* + *Liquid*) Phase-Equilibria in (Methanol + Heptane) and (Methanol + Octane) at Pressures from 0.1 to 150 MPa. Journal of Chemical Thermodynamics, 1986. **18**(9): p. 815-826.

[A2.60] Casas, L.M., B. Orge, and J. Tojo, *Liquid-Liquid Equilibria of Methyl Acetate plus Methanol plus Octane or Nonane*. Journal of Chemical and Engineering Data, 2004. **49**(3): p. 664-667.

[A2.61] Casas, L.M., et al., *Thermophysical Properties of Acetone or Methanol plus n-Alkane (C-9 to C-12) Mixtures*. Journal of Chemical and Engineering Data, 2002. **47**(4): p. 887-893.

[A2.62] Tourino, A., et al., *Liquid Phase Behaviour and Thermodynamics of Acetone plus Methanol plus n-Alkane (C-9-C-12) Mixtures.* Fluid Phase Equilibria, 2003. **206**(1-2): p. 61-85.

[A2.63] Casas, L.M., et al., *Liquid-Liquid Equilibria for Mixtures of {Methyl Acetate plus Methanol plus n-Alkane (C-10-C-12)} at Several Temperatures and 1 atm.* Journal of Chemical Thermodynamics, 2004. **36**(3): p. 237-243.

[A2.64] Matsuda, H. and K. Ochi, *Liquid-Liquid Equilibrium Data for Binary Alcohol plus n-Alkane (C-10-C-16) Systems: Methanol plus Decane, Ethanol plus Tetradecane, and Ethanol plus Hexadecane.* Fluid Phase Equilibria, 2004. **224**(1): p. 31-37.

[A2.65] Pliskin, I. and R.E. Treybal, *Interfacial Tensions in 2-Liquid-Phase Ternary Systems*. Journal of Chemical and Engineering Data, 1966. **11**(1): p. 49-&.

[A2.66] Tucker, E.E., S.B. Farnham, and S.D. Christian, *Association of Methanol in Vapor and in n-Hexadecane*. A Model for the Association of Alcohols. J. Phys. Chem., 1969. **73**(11): p. 3820-3829.

[A2.67] Leu, A.D. and D.B. Robinson, *Equilibrium Phase Properties of the Methanol Isobutane Binary-System.* Journal of Chemical and Engineering Data, 1992. **37**(1): p. 10-13.

[A2.68] Miyano, Y. and W. Hayduk, Solubilities of Isobutane in Methanol plus Benzene, Methanol plus Cyclohexane and Benzene plus Cyclohexane Mixed Solvent Solutions at 298 K and 40-102 kPa. Fluid Phase Equilibria, 1997. **135**(2): p. 259-268.

[A2.69] Ouni, T., et al., *Vapour-Liquid Equilibrium for the 2-Methylpropane plus Methanol, +Ethanol,* +2-*Propanol,* +2-*Butanol and* +2-*Methyl-2-Propanol Systems at 313.15 K.* Fluid Phase Equilibria, 2005. **232**(1-2): p. 90-99.

[A2.70] Ogorodnikov, S.K., V.B. Kogan, and M.S. Nemtsov, *Liquid - Vapor Equilibria in Binary Systems of Methanol and Hydrocarbons.* Zh. Prikl. Khim. (Leningrad), 1960. **33**: p. 2685-2693.

[A2.71] Kirby, C.E. and Vanwinkl.M, *Vapor-Liquid Equilibria* . 2,3-Dimethylbutane-Methanol and 2,3-Dimethylbutane-Methanol-Chloroform Systems. Journal of Chemical and Engineering Data, 1970. **15**(1): p. 177-&.

[A2.72] Willock, J.M. and Vanwinkl.M, *Binary and Ternary Vapor-Liquid Equilibria of Methanol-Acetone-2,3-Dimethylbutane*. Journal of Chemical and Engineering Data, 1970. **15**(2): p. 281-&.

[A2.73] Hiaki, T., K. Yamato, and K. Kojima, *Vapor-Liquid-Equilibria of 2,3-Dimethylbutane* + *Methanol or Ethanol at 101.3 kPa*. Journal of Chemical and Engineering Data, 1992. **37**(2): p. 203-206.

[A2.74] Oracz, P., et al., *Vapor-Liquid-Equilibria* .8. *The Ternary-System Cyclohexane-Methanol-Acetone at 313.15K.* Fluid Phase Equilibria, 1995. **112**(2): p. 291-306.

[A2.75] Oracz, P., et al., Vapour-Liquid Equilibria .10. The Ternary System Cyclohexane-Methanol-Acetone at 293.15 and 303.15 K. Fluid Phase Equilibria, 1996. **126**(1): p. 71-92.

[A2.76] Madhavan, S. and P.S. Murti, *Vapour-Liquid Equilibria of System Cyclohexane-Methanol - Ebulliometric Method*. Chemical Engineering Science, 1966. **21**(5): p. 465-&.

[A2.77] Nagata, I., *Liquid Liquid Equilibria for 4 Ternary-Systems containing Methanol and Cyclohexane*. Fluid Phase Equilibria, 1984. **18**(1): p. 83-92.

[A2.78] Nagata, I., K. Katoh, and J. Koyabu, *Liquid-Liquid Equilibria for Ternary-Systems containing Acetonitrile*. Thermochimica Acta, 1981. **47**(2): p. 225-233.

[A2.79] Nagata, I. and K. Tamura, *Ternary (Liquid plus Liquid) Equilibria for (Acetonitrile plus Ethanol or 1-Propanol plus Heptane) and (Aniline plus Methanol plus Cyclohexane).* Journal of Chemical Thermodynamics, 1997. **29**(9): p. 941-948.

[A2.80] Eckfeldt, E.L. and W.W. Lucasse, *The Liquid-Liquid Phase Equilibria of the System Cyclohexane-Methyl Alcohol in the Presence of Various Salts as Third Components.* Journal of Physical Chemistry, 1943. **47**(2): p. 164-183.

[A2.81] Katayama, H., *Liquid-Liquid Equilibria of Two Ternary Systems: Methanol-Cyclohexane including 1,3-Dioxolane or 1,4-Dioxane in the Range of 277.79-308.64 K.* Fluid Phase Equilibria, 1999. **164**(1): p. 83-95.

[A2.82] Singh, R.R. and W.A. Vanhook, *The Effect of H/D Substitution and Pressure on the Liquid-Liquid Equilibrium between Cyclohexane and Methanol.* Journal of Chemical Physics, 1987. **87**(10): p. 6097-6110.

[A2.83] Aizpiri, A.G., R.G. Rubio, and M.D. Pena, *Liquid Liquid Critical Phenomena - The Influence of Pressure on the Coexistence Curve of the Methanol + Cyclohexane System.* Journal of Chemical Physics, 1988. **88**(3): p. 1934-1943.

[A2.84] Campbell, A.N. and Kartzmar.Em, *Experiments on Congruent Concentrations in Binary Liquid Mixtures*. Canadian Journal of Chemistry, 1967. **45**(20): p. 2433-&.

[A2.85] Canosa, J., A. Rodriguez, and J. Tojo, *Liquid-Liquid Equilibrium and Physical Properties of the Ternary Mixture (Dimethyl Carbonate plus Methanol plus Cyclohexane) at 298.15 K.* Journal of Chemical and Engineering Data, 2001. **46**(4): p. 846-850.

[A2.86] Kaminski, W.A., et al., Vapor-Liquid-Equilibria at Atmospheric-Pressure for Quinary Systems containing Normal-Hexane + Ethanol + Methylcyclopentane + Benzene and either + Toluene or + Methanol. Journal of Chemical Thermodynamics, 1982. **14**(12): p. 1129-1134.

[A2.87] Luo, C.W., J.H. Weber, and L.C. Tao, *Vapor Liquid Equilibria of (Methanol + Methylcyclopentane)*. Journal of Chemical Thermodynamics, 1985. **17**(11): p. 1097-1101.

[A2.88] Becker, P.J. and U.K. Delters, *Liquid Liquid-Phase Equilibria in the Methanol* + 2,2,4-*Trimethylpentane and Methanol* + *Methylcyclopentane Systems at Pressures from 5-MPa to 120-MPa*. Journal of Chemical and Engineering Data, 1990. **35**(4): p. 449-453.

[A2.89] Bendova, M., et al., *Liquid-Liquid Equilibrium and Excess Enthalpies in Binary Systems Methylcyclohexane plus Methanol and Methylcyclohexane plus N,N-Dimethylformamide*. Journal of Chemical and Engineering Data, 2003. **48**(1): p. 152-157.

[A2.90] Bendova, M., et al., *Liquid-Liquid Equilibrium in Ternary Systems N,N-Dimethylformamide+2-Methylpentane plus Methanol and N,N-Dimethylformamide plus Methylcyclohexane plus Methanol.* Fluid Phase Equilibria, 2006. **239**(1): p. 16-25.

[A2.91] Kato, M., Analysis of the Excess Gibbs Energies of Binary-Mixturesusing Non-Randomness Factors determined from Excess Volume Data. Bulletin of the Chemical Society of Japan, 1982. **55**(1): p. 23-27.

[A2.92] Lee, S.C., Partial Pressure Isotherms. II. J. Phys. Chem, 1931. 35: p. 3558-3582.

[A2.93] Scatchard, G., S.E. Wood, and J.M. Mochel, *Vapor Liquid Equilibrium .6. Benzene Methanol Mixtures.* Journal of the American Chemical Society, 1946. **68**(10): p. 1957-1960.

[A2.94] Scatchard, G. and L.B. Ticknor, *Vapor-Liquid Equilibrium*. IX. The Methanol-Carbon Tetrachloride-Benzene System. J. Am. Chem. Soc., 1952. **74**(15): p. 3724-3729.

[A2.95] Coca, J. and J.J. Pis, *Effect of Morpholine on Vapor-Liquid-Equilibrium of the System Methylcyclohexane-Toulene*. Journal of Chemical and Engineering Data, 1979. **24**(2): p. 103-105.

[A2.96] Hiaki, T. and A. Kawai, *Vapor-Liquid Equilibria Determination for a Hydrofluoroether with Several Alcohols*. Fluid Phase Equilibria, 1999. **158**: p. 979-989.

[A2.97] Hudson, J.W. and M. Van Winkle, *Multicomponent Vapor-Liquid Equilibriums in Systems of Mixed Positive and Negative Deviations*. J. Chem. Eng. Data, 1969. **14**(3): p. 310-318.

[A2.98] Kurihara, K., H. Hori, and K. Kojima, Vapor-Liquid Equilibrium Data for Acetone plus Methanol plus Benzene, Chloroform plus Methanol plus Benzene, and Constituent Binary Systems at 101.3 kPa. Journal of Chemical and Engineering Data, 1998. **43**(2): p. 264-268.

[A2.99] Nagata, I., Vapor-Liquid Equilibrium Data for the Binary Systems Methanol-Benzene and Methyl Acetate-Methanol. J. Chem. Eng. Data, 1969. **14**(4): p. 418-420.

[A2.100] Oracz, P. and G. Kolasinska, *Vapor-Liquid-Equilibria .3. Total Vapor-Pressure Measurements* for Binary-Mixtures of Methanol, Ethanol, 1-Propanol and 1-Butanol with Benzene, Toluene and Para-Xylene at 313.15-K. Fluid Phase Equilibria, 1987. **35**(1-3): p. 253-278.

[A2.101] Soday, F.J. and G.W. Bennett, *Laboratory Experiments on the Boiling Point Curves of Binary Mixtures.* J. Chem. Educ., 1930. **7**(6): p. 1336-1340.

[A2.102] Toghiani, H., R.K. Toghiani, and D.S. Viswanath, *Vapor-Liquid-Equilibria for the Methanol-Benzene and Methanol-Thiophene Systems*. Journal of Chemical and Engineering Data, 1994. **39**(1): p. 63-67.

[A2.103] Yang, M., et al., *Study of Activity Coefficients for Sodium Iodide in (Methanol plus Benzene) System by (Vapour plus Liquid) Equilibrium Measurements.* Journal of Chemical Thermodynamics, 2007. **39**(1): p. 49-54.

[A2.104] Williams, G.C., S. Rosenberg, and H.A. Rothenberg, *Physical Properties of Benzene-Methanol Mixtures*. Ind. Eng. Chem., 1948. **40**(7): p. 1273-1276.

[A2.105] Ishikawa, T., M. Hirata, and Y. Iizuka, *Vapor-Liquid Equilibria of 1,2-Dichloroethane+Methyl Isobutyl Ketone and Methanol+Toluene at 760 mmHg.* Kagaku Kogaku, 1972. **36**: p. 566-569.

[A2.106] Kojima, K. and M. Hirata, *On a Modified Equilibrium Still*. Kagaku Kogaku, 1960. 24: p. 214-218.

[A2.107] Burke, D.E., G.C. Williams, and C.A. Plank, *Vapor-Liquid Equilibria for the Methanol-Toluene System.* J. Chem. Eng. Data, 1964. **9**(2): p. 212-214.

[A2.108] Nagata, I., *Isothermal (Vapor + Liquid) Equilibria of (Methanol + Toluene) and of (Methanol + Acetonitrile + Toluene)*. Journal of Chemical Thermodynamics, 1988. **20**(4): p. 467-471.

[A2.109] Prasad, T.E.V., et al., *Phase Equilibria in the Binary Mixtures formed by Ethylbenzene with some Aliphatic Alcohols at 95.8kPa.* Physics and Chemistry of Liquids, 2005. **43**(1): p. 59-63.

[A2.110] Prasad, T.E.V., et al., *Bubble Temperature Measurements on Methanol with o-Xylene and Ethanol with m-Xylene and p-Xylene*. Fluid Phase Equilibria, 1998. **149**(1-2): p. 121-125.

[A2.111] Costalopez, J., A. Garvin, and F.J. Espana, *Vapor-Liquid-Equilibrium Data for Methanol, Ethanol, Methyl Acetate, Ethyl-Acetate, and o-Xylene At 101.3 kPa.* Journal of Chemical and Engineering Data, 1995. **40**(5): p. 1067-1071.

[A2.112] Prasad, T.E.V., et al., *Bubble-Temperature Measurements on p-Xylene with Methanol, Propan-1-ol, and Butan-1-ol at 95.1 kPa.* Journal of Chemical and Engineering Data, 1998. **43**(4): p. 555-557.

[A2.113] Hong, J.H. and R. Kobayashi, Vapor Liquid Equilibrium Studies for the Carbon-Dioxide Methanol System. Fluid Phase Equilibria, 1988. **41**(3): p. 269-276.

[A2.114] Zhu, H.G., et al., Studies on Vapor-Liquid Phase Equilibria for SCF CO_2+CH_3OH and SCF $CO_2+C_2H_5OH$ Systems. Chemical Journal of Chinese Universities-Chinese, 2002. 23(8): p. 1588-1591.

[A2.115] Katayama, T., et al., Isothermal Vapor-Liquid Equilibria of Acetone - Carbon Dioxide and Methanol - Carbon Dioxide Systems at High Pressures. J. Chem. Eng. Jpn., 1975. 8: p. 89-92.

[A2.116] Laursen, T., P. Rasmussen, and S.I. Andersen, *VLE and VLLE Measurements of Dimethyl Ether containing Systems*. Journal of Chemical and Engineering Data, 2002. **47**(2): p. 198-202.

[A2.117] Ohgaki, K. and T. Katayama, *Isothermal Vapor-Liquid-Equilibrium Data for Binary-Systems containing Carbon-Dioxide at High-Pressures - Methanol Carbon Dioxide, Normal-Hexane Carbon Dioxide, and Benzene Carbon Dioxide Systems.* Journal of Chemical and Engineering Data, 1976. **21**(1): p. 53-55.

[A2.118] Reighard, T.S., S.T. Lee, and S.V. Olesik, *Determination of Methanol/CO*₂ and *Acetonitrile/CO*₂ Vapor-Liquid Phase Equilibria using a Variable-Volume View Cell. Fluid Phase Equilibria, 1996. **123**(1-2): p. 215-230.

[A2.119] Chang, C.J., et al., *Densities and P-x-y Diagrams for Carbon Dioxide Dissolution in Methanol, Ethanol, and Acetone Mixtures.* Fluid Phase Equilibria, 1997. **131**(1-2): p. 243-258.

[A2.120] Chang, C.J., K.L. Chiu, and C.Y. Day, A New Apparatus for the Determination of P-x-y Diagrams and Henry's Constants in High Pressure Alcohols with Critical Carbon Dioxide. Journal of Supercritical Fluids, 1998. **12**: p. 223-237.

[A2.121] Suzuki, K. and H. Sue, Isothermal Vapor-Liquid-Equilibrium Data for Binary-Systems at High-Pressures - Carbon-Dioxide Methanol, Carbon-Dioxide Ethanol, Carbon Dioxide-1-Propanol, Methane Ethanol, Methane-1-Propanol, Ethane Ethanol, and Ethane-1-Propanol Systems. Journal of Chemical and Engineering Data, 1990. **35**(1): p. 63-66.

[A2.122] Schroedter, F., W.M. Melzer, and H. Knapp, Investigation of Phase Equilibria in Multicomponent Mixtures consisting of Propane, Carbon Dioxide, Water and Various Organic Solvents: Part 1: Experimental Methods, Equipment and Procedures; Results with Test Systems consisting of CO_2 , C_3H_8 and CH_3OH . Gas Sep. Purif., 1991. **5**: p. 161-172.

[A2.123] Xia, J.Z., et al., *Solubility of CO*₂ in (CH_3OH+H_2O). Journal of Chemical and Engineering Data, 2004. **49**(6): p. 1756-1759.

[A2.124] Yorizane, M., et al., Gas Solubilities in Methanol at High Pressures. Kogyo Kagaku Zasshi, 1969. 72: p. 2174.

[A2.125] Tokunaga, J., Solubilities of Oxygen, Nitrogen, and Carbon-Dioxide in Aqueous Alcohol Solutions. Journal of Chemical and Engineering Data, 1975. **20**(1): p. 41-46.

[A2.126] Weber, W., S. Zeck, and H. Knapp, Gas Solubilities in Liquid Solvents at High-Pressures -Apparatus and Results for Binary and Ternary-Systems of N_2 , CO_2 and CH_3OH . Fluid Phase Equilibria, 1984. **18**(3): p. 253-278.

[A2.127] Shenderei, E.R., Y.D. Zelvenskii, and F.P. Ivanovskii, *Solubility of Carbon Dioxide in Methanol at Low Temperatures and High Pressures*. Khim0 Prom-st (Moscow), 1959. **4**: p. 328.

[A2.128] Yoon, J.H., H.S. Lee, and H. Lee, *High-Pressure Vapor-Liquid-Equilibria for Carbon-Dioxide plus Methanol, Carbon-Dioxide plus Ethanol, and Carbon-Dioxide plus Methanol plus Ethanol.* Journal of Chemical and Engineering Data, 1993. **38**(1): p. 53-55.

[A2.129] Leu, A.D., S.Y.K. Chung, and D.B. Robinson, *The Equilibrium Phase Properties of (Carbon-Dioxide + Methanol)*. Journal of Chemical Thermodynamics, 1991. **23**(10): p. 979-985.

[A2.130] Bezanehtak, K., et al., Vapor-liquid Equilibrium for Binary Systems of Carbon Dioxide plus Methanol, Hydrogen plus Methanol, and Hydrogen plus Carbon Dioxide at High Pressures. Journal of Chemical and Engineering Data, 2002. **47**(2): p. 161-168.

[A2.131] Kretschmer, C.B., J. Nowakowska, and R. Wiebe, *Solubility of Oxygen and Nitrogen in Organic Solvents from -25 to 50°C*. Ind. Eng. Chem., 1946. **38**: p. 506-509.

[A2.132] Laursen, T. and S.I. Andersen, *High-Pressure Vapor-Liquid Equilibrium for Nitrogen plus Methanol.* Journal of Chemical and Engineering Data, 2002. **47**(5): p. 1173-1174.

[A2.133] Krichevskii, I.R. and E.S. Lebedeva, Zh. Fiz. Khim., 1947. 21: p. 715.

[A2.134] Katayama, T. and T. Nitta, *Solubilities of Hydrogen and Nitrogen in Alcohols and Normal-Hexane*. Journal of Chemical and Engineering Data, 1976. **21**(2): p. 194-196.

[A2.135] Schlichting, H., R. Langhorst, and H. Knapp, *Saturation of High-Pressure Gases with Low Volatile Solvents - Experiments and Correlation*. Fluid Phase Equilibria, 1993. **84**: p. 143-163.

[A2.136] Leu, A.D., J.J. Carroll, and D.B. Robinson, *The Equilibrium Phase Properties of the Methanol Hydrogen-Sulfide Binary-System*. Fluid Phase Equilibria, 1992. **72**: p. 163-172.

[A2.137] Short, I., A. Sahgal, and W. Hayduk, *Solubility of Ammonia and Hydrogen-Sulfide in Several Polar-Solvents*. Journal of Chemical and Engineering Data, 1983. **28**(1): p. 63-66.

[A2.138] Fischer, K., et al., Solubility of H_2S and CO_2 in N-Octyl-2-Pyrrolidone and of H_2S in Methanol and Benzene. AIChE Journal, 2002. **48**(4): p. 887-893.

[A2.139] Descamps, C., et al., Solubility of Hydrogen in Methanol at Temperatures from 248.41 to 308.20K. Thermochimica Acta, 2005. **430**(1-2): p. 1-7.

[A2.140] d'Angelo, J.V.H. and A.Z. Francesconi, *Gas-Liquid Solubility of Hydrogen in N-Alcohols (* $l \le N \le 4$ *) at Pressures from 3.6 MPa to 10 MPa and Temperatures from 298.15 K to 525.15 K.* Journal of Chemical and Engineering Data, 2001. **46**(3): p. 671-674.

[A2.141] Wainwright, M.S., et al., *Solubility of Hydrogen in Alcohols and Esters*. Journal of Chemical and Engineering Data, 1987. **32**(1): p. 22-24.

[A2.142] Liu, Q.S., F. Takemura, and A. Yabe, *Solubility of Hydrogen in Liquid Methanol and Methyl Formate at 28 Degrees C to 140 Degrees C.* Journal of Chemical and Engineering Data, 1996. **41**(5): p. 1141-1143.

[A2.143] Ohgaki, K., et al., *High-Pressure Phase-Equilibria for the Methanol-Ethylene System at 25-Degrees-C and 40-Degrees-C.* Journal of Chemical Engineering of Japan, 1983. **16**(4): p. 263-267.

[A2.144] Haneda, A., et al., *High-Pressure Phase Equilibrium for Ethylene plus Methanol at 278.15 K and 283.65 K.* Journal of Chemical and Engineering Data, 2006. **51**(1): p. 268-271.

[A2.145] Brunner, E., *Fluid Mixtures at High-Pressures .3. Isothermal Phase-Equilibria of (Ethene + Methanol) at 284.15-K and 298.15-K.* Journal of Chemical Thermodynamics, 1985. **17**(10): p. 985-994.

[A2.146] Zeck, S. and H. Knapp, Vapor Liquid and Vapor Liquid Liquid-Phase Equilibria of Binary and Ternary-Systems of Nitrogen, Ethene and Methanol - Experiment and Data Evaluation. Fluid Phase Equilibria, 1986. **26**(1): p. 37-58.

[A2.147] Hasch, B.M., et al., (*Methanol plus Ethene*) - *Phase-Behavior and Modeling with the SAFT Equation of State.* Journal of Chemical Thermodynamics, 1994. **26**(6): p. 625-640.

[A2.148] Ohgaki, K., et al., *Phase-Equilibria for 4 Binary-Systems containing Propylene*. Fluid Phase Equilibria, 1988. **43**(1): p. 105-113.

149] Zielkiewicz, J. and P. Oracz, *Vapor-Liquid-Equilibrium in the Ternary-System N,N-Dimethylformamide* + *Methanol* + *Water at 313.15-K.* Fluid Phase Equilibria, 1990. **59**(3): p. 279-290.

[A2.150] Christensen, S.P., *Measurement of Dilute Mixture Vapor-Liquid Equilibrium Data for Aqueous Solutions of Methanol and Ethanol with a Recirculating Still.* Fluid Phase Equilibria, 1998. **150**: p. 763-773.

[A2.151] McGlashan, M.L. and A.G. Williamson, *Isothermal Liquid-Vapor Equilibria for System Methanol-Water*. Journal of Chemical and Engineering Data, 1976. **21**(2): p. 196-199.

[A2.152] Dalager, P., Vapor-Liquid Equilibria of Binary Systems of Water with Methanol and Ethanol at Extreme Dilution of Alcohols. Journal of Chemical and Engineering Data, 1969. **14**(3): p. 298-&.

[A2.153] Kato, M., H. Konishi, and M. Hirata, *Apparatus for Measurement of Isobaric Dew and Bubble Points and Vapor-Liquid Equilibria - Methanol-Water and Water-Dioxane Systems*. Journal of Chemical and Engineering Data, 1970. **15**(4): p. 501-&.

[A2.154] Kato, M., H. Konishi, and M. Hirata, New Apparatus for Isobaric Dew and Bubble Point Method - Methanol-Water, Ethyl Acetate-Ethanol, Water 1 Butanol, and Acetate-Water Systems. Journal of Chemical and Engineering Data, 1970. **15**(3): p. 435-&.

[A2.155] Maripuri, V.O. and G.A. Ratcliff, *Measurement of Isothermal Vapor-Liquid Equilibria for Acetone-n-Heptane Mixtures using modified Gillespie Still*. Journal of Chemical and Engineering Data, 1972. **17**(3): p. 366-&.

[A2.156] Ochi, K. and K. Kojima, A Measurement of Vapor-Liquid-Equilibria at Extreme Dilution. Journal of Chemical Engineering of Japan, 1987. **20**(1): p. 6-10.

[A2.157] Kurihara, K., M. Nakamichi, and K. Kojima, *Isobaric Vapor-Liquid-Equilibria for Methanol+Ethanol+Water and the 3 Constituent Binary-Systems*. Journal of Chemical and Engineering Data, 1993. **38**(3): p. 446-449.

[A2.158] Osada, O., M. Sato, and M. Uematsu, *Thermodynamic Properties of* $\{xCH(3)OH+(1-x)H_2O\}$ with x = (1.0000 and 0.4993) in the Temperature Range from 320 K to 420 K at Pressures up to 200 MPa. Journal of Chemical Thermodynamics, 1999. **31**(4): p. 451-463.

[A2.159] Yao, J., H.R. Li, and S.J. Han, *Vapor-Liquid Equilibrium Data for Methanol-Water-NaCl at 45 Degrees C*. Fluid Phase Equilibria, 1999. **162**(1-2): p. 253-260.

[A2.160] Griswold, J. and C.B. Buford, *Separation of Synthesis Mixtures - Vapor-Liquid Equilibria of Acetone-Methanol-Water*. Industrial and Engineering Chemistry, 1949. **41**(10): p. 2347-2351.

[A2.161] Green, S.J. and R.E. Vener, *Vapor-Liquid Equilibria of Formaldehyde-Methanol-Water*. Industrial and Engineering Chemistry, 1955. **47**(1): p. 103-109.

[A2.162] Ramalho, R.S., et al., *A Rapid Method for Obtaining Vapor-Liquid Equilibrium Data - Theoretical Aspects.* Industrial and Engineering Chemistry, 1961. **53**(11): p. 895-896.

[A2.163] Jodecke, M., A.P.S. Kamps, and G. Maurer, *Experimental Investigation of the Influence of NaCl* on the Vapor-Liquid Equilibrium of CH_3OH+H_2O . Journal of Chemical and Engineering Data, 2005. **50**(1): p. 138-141.

[A2.164] Kurihara, K., et al., *Isothermal Vapor-Liquid-Equilibria for Methanol plus Ethanol plus Water*, *Methanol plus Water*, *and Ethanol plus Water*. Journal of Chemical and Engineering Data, 1995. **40**(3): p. 679-684.

[A2.165] Khalfaoui, B., A.H. Meniai, and R. Borja, *Thermodynamic Properties of Water plus Normal Alcohols and Vapor-Liquid Equilibria for Binary Systems of Methanol or 2-Propanol with Water*. Fluid Phase Equilibria, 1997. **127**(1-2): p. 181-190.

[A2.166] Sentenac, P., et al., *Density of Methanol+Water between 250K and 440K and up to 40MPa and Vapor-Liquid Equilibria from 363K to 440K.* Journal of Chemical and Engineering Data, 1998. **43**(4): p. 592-600.

[A2.167] Othmer, D.F. and R.F. Benenati, *Composition of Vapors from Boiling Binary Solutions - Aqueous Systems of Acetone, Methanol, and Methyl Ethyl Ketone - and other Systems with Acetic Acid as one Component.* Industrial and Engineering Chemistry, 1945. **37**(3): p. 299-303.

[A2.168] Yokohama, H. and M. Uematsu, *Thermodynamic Properties of* $\{xCH_3OH+(1-x)H_2O\}$ at x=(1.0000, 0.8005, 0.4002, and 0.2034) in the Temperature Range from 320 K to 420 K at Pressures up to 200 MPa. J. Chem. Thermodynamics, 2003. **35**: p. 813-823.

[A2.169] Aldrich, E.W. and D.W. Querfeld, *Freezing and Boiling Points of the Ternary System Ethanol-Methanol-Water*. Industrial and Engineering Chemistry, 1931. 23: p. 708-711.

APPENDIX A.3. BINARY SYSTEMS CONTAINING ETHANOL

Table A.3: Sources of vapour-liquid and liquid-liquid equilibrium data for binary systems with ethanol

Components	VLE	LLE	Data rejected	Temperature range [K]	Pressure range [MPa]
Methane	[A3.1], [A3.2],			280 - 498	0.5 - 36
Wiethane	[A3.3], [A3.4]			200 470	0.5 50
Ethane	[A3.3], [A3.1],			298 - 498	0.3 – 12
Linune	[A3.5], [A3.6]			290 490	0.5 12
	[A3.7], [A3.8],				
Propane	[A3.9], [A3.10],			273 - 500	0.03 - 6
	[A3.11], [A3.12]				
	[A3.13], [A3.14],				
<i>n</i> -Butane	[A3.15], [A3.16],			283 - 500	0.006 - 9
	[A3.17], [A3.18]				
<i>n</i> -Pentane	[A3.19], [A3.20],			303 - 500	0.03 - 6
<i>n</i> -rentane	[A3.21], [A3.22]			505 - 500	0.03 - 0
	[A3.23], [A3.24],				
	[A3.25], [A3.26],				
<i>n</i> -Hexane	[A3.27], [A3.28],			298 - 508	0.01 – 6
<i>n</i> -nexalle	[A3.29], [A3.30],			298 - 308	0.01 - 0
	[A3.31], [A3.32],				
	[A3.33]				
	[A3.31], [A3.34],				
	[A3.35], [A3.36],				
<i>n</i> -Heptane	[A3.37], [A3.38],			303 - 523	0.004 - 6
<i>n</i> -meptane	[A3.39], [A3.40],			505 525	0.004 0
	[A3.41], [A3.42],				
	[A3.43]				
<i>n</i> -Octane	[A3.31], [A3.44],			308 - 359	0.004 – 0.
<i>n</i> -Octane	[A3.45], [A3.46]			508 - 559	0.004 - 0.
<i>n</i> -Nonane	[A3.36]			343	0.006 - 0.07
<i>n</i> -Decane	[A3.6]	[A3.47]		307 – 447	0.1
<i>n</i> -Undecane	[A3.48]			333 - 353	0.0006 - 0.1

Appendix A.3. Binary Systems Containing Ethanol

Table A.3 (to be continued): Sources of vapour-liquid and liquid-liquid equilibrium data for binary systems with ethanol

Components	VLE	LLE	Data rejected	Temperature range [K]	Pressure range [MPa]
<i>n</i> -Dodecane		[A3.49], [A3.50]	[A3.50]	271 - 309	0.1 – 120
<i>n</i> -Tridecane		[A3.50]		294 - 297	0.1
<i>n</i> -Tetradecane		[A3.49], [A3.51]	[A3.49]	280 - 331	0.1 – 120
<i>n</i> -Hexadecane	[A3.52]	[A3.49], [A3.51], [A3.53], [A3.52]	[A3.49], [A3.51], [A3.53], [A3.52]	290 - 348	0.004 - 120
n-Octadecane	[A3.54]	[A3.55]		283. – 337	0.1
<i>n</i> -Nonadecane	[A3.54]			283 - 304	0.1
<i>i</i> -Butane	[A3.56], [A3.7]			309 - 364	0.02 - 2
2,3- Dimethylbutane	[A3.57]			325 - 343	0.1
Cyclopentane	[A3.58]			323 - 374	0.1 - 0.5
Cyclohexane	[A3.59], [A3.60], [A3.61]		[A3.32]	278 - 338	0.002 - 0.1
Methylcyclo- pentane	[A3.30]			333 - 349	0.1
Methylcyclo- hexane	[A3.62]			345 - 369	0.1
Benzene	[A3.63], [A3.64], [A3.65], [A3.66], [A3.33], [A3.67], [A3.29], [A3.68], [A3.32], [A3.69], [A3.70], [A3.71]			294 – 347	0.008 - 0.1
Toluene	[A3.72], [A3.66], [A3.73], [A3.74], [A3.75], [A3.76], [A3.77]			286 - 383	0.004 - 0.1

Table A.3 (to be continued): Sources of vapour-liquid and liquid-liquid equilibrium data for binary systems with ethanol

Components	VLE	LLE	Data rejected	Temperature range [K]	Pressure range [MPa]
Ethylbenzene	[A3.6], [A3.78]			350 - 409	0.1
<i>m</i> -Xylene	[A3.79], [A3.80]			298 - 408	0.004 - 0.1
o-Xylene	[A3.81], [A3.82]			308 - 410	0.003 - 0.1
<i>p</i> -Xylene	[A3.79], [A3.66], [A3.62]			313 - 409	0.003 - 0.1
Ethylene	[A3.83]	[A3.83]		284	1 – 5
Propylene	[A3.84]			331 - 368	1 – 5
Carbon dioxide	[A3.85], [A3.86], [A3.3], [A3.87], [A3.88], [A3.89], [A3.90], [A3.91], [A3.92], [A3.93], [A3.94], [A3.95], [A3.96], [A3.97], [A3.98], [A3.99], [A3.4], [A3.100], [A3.101], [A3.102], [A3.103], [A3.104], [A3.105]			283 - 496	0.09 – 15
Nitrogen	[A3.106], [A3.107], [A3.108], [A3.109], [A3.110], [A3.4]			298 - 398	0.1 – 10
Hydrogen	[A3.1], [A3.109], [A3.111], [A3.112]			213 - 508	0.1 – 34
Methanol	[A3.113], [A3.63], [A3.114], [A3.115]			303 - 351	0.01 - 0.1

Appendix A.3. Binary Systems Containing Ethanol

Components	VLE	LLE	Data rejected	Temperature range [K]	Pressure range [MPa]
Water	[A3.116], [A3.117], [A3.118], [A3.119], [A3.120], [A3.121], [A3.122], [A3.123], [A3.124], [A3.99], [A3.125], [A3.126], [A3.127], [A3.128], [A3.127], [A3.130], [A3.131], [A3.132], [A3.133], [A3.134], [A3.135], [A3.136], [A3.137], [A3.138], [A3.139], [A3.140], [A3.141], [A3.142],		lifeteu	283 – 548	0.002 – 10
	[A3.143], [A3.144], [A3.145]				

Table A.3 (to be continued): Sources of vapour-liquid and liquid-liquid equilibrium data for binary systems with ethanol

REFERENCES

[A3.1] Brunner, E. and W. Hültenschmidt, *Fluid Mixtures at High Pressures. VIII. Isothermal Phase Equilibria in the Binary Mixtures: (Ethanol+Hydrogen or Methane or Ethane).* J. Chem. Thermodynamics, 1990. **22**(1): p. 73-84.

[A3.2] Ukai, T., et al., Solubility of Methane in Alcohols and Saturated Density at 280.15 K. Journal of Chemical and Engineering Data, 2002. **47**(5): p. 1320-1323.

[A3.3] Suzuki, K. and H. Sue, Isothermal Vapor-Liquid-Equilibrium Data for Binary-Systems at High-Pressures - Carbon-Dioxide Methanol, Carbon-Dioxide Ethanol, Carbon Dioxide-1-Propanol, Methane Ethanol, Methane-1-Propanol, Ethane Ethanol, and Ethane-1-Propanol Systems. Journal of Chemical and Engineering Data, 1990. **35**(1): p. 63-66.

[A3.4] Friend, D.G., et al., *Establishing Benchmarks for the Second Industrial Fluids Simulation Challenge*. Fluid Phase Equilibria, 2005. **236**(1-2): p. 15-24.

[A3.5] Kato, M., H. Tanaka, and H. Yoshikawa, *High-Pressure Phase Equilibrium for Ethane plus Ethanol at 311.15 K.* Journal of Chemical and Engineering Data, 1999. **44**(1): p. 116-117.

[A3.6] Ellis, A.J. and R.M. Golding, *The Solubility of Carbon Dioxide above 100 Degrees C in Water and in Sodium Chloride Solutions*. American Journal of Science, 1963. **261**: p. 47-60.

[A3.7] Zabaloy, M.S., et al., *Isothermal Vapor-Liquid-Equilibrium Data for the Binaries Isobutane-Ethanol, Isobutane-1-Propanol, and Propane-Ethanol.* Journal of Chemical and Engineering Data, 1994. **39**(2): p. 214-218.

[A3.8] Joung, S.N., et al., *High-Pressure Vapor-Liquid Equilibrium Data and Modeling of Propane plus Methanol and Propane plus Ethanol Systems*. Journal of Chemical and Engineering Data, 2004. **49**(3): p. 426-429.

[A3.9] Gomez-Nieto, M. and G. Thodos, *Generalized Vapor Pressure Behavior of Substances between their Triple Points and Critical Points*. AIChE, 1977. **23**: p. 904-913.

[A3.10] Horizoe, H., et al., *Phase-Equilibrium Model for the Separation of Ethanol-Water Solution using Super-Critical and Subcritical Propane Solvent-Extraction*. Journal of Chemical Engineering of Japan, 1993. **26**(5): p. 482-489.

[A3.11] Kretschmer, C.B. and R. Wiebe, *The Solubility of Propane and the Butanes in Ethanol.* J. Am. Chem. Soc., 1951. **73**: p. 3778-3782.

[A3.12] Nagahama, K., et al., Determination of Vapor-Liquid Equilibrium from Total Pressure Measurement. C_3 Hydrocarbon/Solvent. Sekiyu Gakkaishi, 1971. 14: p. 252-256.

[A3.13] Holderbaum, T., A. Utzig, and J. Gmehling, *Vapor-Liquid-Equilibria for the System Butane Ethanol at 25.3, 50.6 and 72.5-Degrees-C.* Fluid Phase Equilibria, 1991. **63**(1-2): p. 219-226.

[A3.14] Deak, A., A.I. Victorov, and T.W. Deloos, *High-Pressure VLE in Alkanol plus Alkane Mixtures - Experimental Results for n-Butane plus Ethanol, plus 1-Propanol, plus 1-Butanol Systems aAnd Calculations With 3 EOSs Methods.* Fluid Phase Equilibria, 1995. **107**(2): p. 277-301.

[A3.15] Moilanen, P., et al., Vapor-Liquid Equilibrium for Butane plus Methanol, plus Ethanol, plus 2-Propanol, plus 2-Butanol, and plus 2-Methyl-2-Propanol (TBA) at 323 K. Journal of Chemical and Engineering Data, 2008. **53**(1): p. 83-88.

[A3.16] Dahlhoff, G., et al., *Vapor-Liquid Equilibria in Quaternary Mixtures of Dimethyl Ether plus n-Butane plus Ethanol plus Water*. Journal of Chemical and Engineering Data, 2000. **45**(5): p. 887-892.

[A3.17] Miyano, Y. and W. Hayduk, *Solubility of Butane in Several Polar and Nonpolar-Solvents and in an Acetone Butanol Solvent Solution*. Journal of Chemical and Engineering Data, 1986. **31**(1): p. 77-80.

[A3.18] Soo, C.-B., et al., *Vapor-Liquid Equilibrium Measurements and Modeling of the n-Butane plus Ethanol System from 323 to 423 K.* Fluid Phase Equilibria, 2009. **286**(1): p. 69-77.

[A3.19] Reimers, J.L., V.R. Bhethanabotla, and S.W. Campbell, *Total Pressure Measurements for Pentane* + *Methanol* + *Ethanol at 303.15-K.* Journal of Chemical and Engineering Data, 1992. **37**(1): p. 127-130.

[A3.20] Seo, J., J. Lee, and H. Kim, *Isothermal Vapor-Liquid Equilibria for Ethanol and n-Pentane System at the near Critical Region*. Fluid Phase Equilibria, 2000. **172**(2): p. 211-219.

[A3.21] Storvick, T.S. and J.M. Smith, *Thermodynamic Properties of Polar Substances*. J. Chem. Eng. Data, 1960. **5**(2): p. 133-137.

[A3.22] McCracken, P.G., T.S. Storvick, and J.M. Smith, *Phase Behavior from Enthalpy Measurements*. J. Chem. eng. Data, 1960. **5**(2): p. 130-132.

[A3.23] Sauermann, P., et al., *The PPT Properties of Ethanol plus Hexane*. Fluid Phase Equilibria, 1995. **112**(2): p. 249-272.

[A3.24] Oshea, S.J. and R.H. Stokes, *Activity-Coefficients and Excess Partial Molar Enthalpies for* (*Ethanol + Hexane*) from 283-K to 318-K. Journal of Chemical Thermodynamics, 1986. **18**(7): p. 691-696.

[A3.25] Seo, J., J. Lee, and H. Kim, *Isothermal Vapor-Liquid Equilibria for the System Ethanol and n-Hexane in the near Critical Region*. Fluid Phase Equilibria, 2001. **182**(1-2): p. 199-207.

[A3.26] Zhang, L.Z., et al., *New Double Circulation Apparatus for VLE Determination - Establishment and Applications in the Determination of Isobars, Isotherms, and Isoplethes.* Thermochimica Acta, 1990. **169**: p. 247-261.

[A3.27] Sugi, H. and T. Katayama, *Ternary Liquid-Liquid and Miscible Binary Vapor-Liquid-Equilibrium Data for 2 Systems Normal-Hexane-Ethanol-Acetonitrile and Water-Acetonitrile-Ethyl Acetate.* Journal of Chemical Engineering of Japan, 1978. **11**(3): p. 167-172.

[A3.28] Lindberg, G.W. and D. Tassios, *Effect of Organic and Inorganic Salts on Relative Volatility of Nonaqueous Systems*. Journal of Chemical and Engineering Data, 1971. **16**(1): p. 52-&.

[A3.29] Smith, V.C. and R.L. Robinson, *Vapor-Liquid Equilibria at 25 Degrees C in Binary Mixtures formed by Hexane, Benzene, and Ethanol.* Journal of Chemical and Engineering Data, 1970. **15**(3): p. 391-&.

[A3.30] Sinor, J.E. and J.H. Weber, *Vapor-Liquid Equilibria at Atmospheric Pressure*. J. Chem. Eng. Data, 1960. **5**(3): p. 243-247.

[A3.31] Janaszewski, B., et al., Vapor Liquid Equilibria .1. An Apparatus for Isothermal Total Vapor-Pressure Measurements - Binary-Mixtures of Ethanol and Tert-Butanol with n-Hexane, n-Heptane and n-Octane at 313.15-K. Fluid Phase Equilibria, 1982. **9**(3): p. 295-310.

[A3.32] Hwang, S.C. and R.L. Robinson, *Vapor-Liquid-Equilibria at 25-Degrees-C for 9 Alcohol-Hydrocarbon Binary-Systems*. Journal of Chemical and Engineering Data, 1977. **22**(3): p. 319-325.

[A3.33] Yuan, K.S. and B.C.-Y. Lu, Vapor-Liquid Equilibria. Part 1. System Carbon Tetrachloride-Cyclohexane-Propanol-2 at Atmospheric Pressure. J. Chem. Eng. Data, 1963. 8(4): p. 549-559.

[A3.34] Seo, J., S. Lee, and H. Kim, *Measurement and Correlation of Vapor-Liquid Equilibria for the Ethanol plus n-Heptane System near the Critical Region*. Journal of Chemical and Engineering Data, 2002. **47**(4): p. 974-977.

[A3.35] Pradhan, A.G., V.R. Bhethanabotla, and S.W. Campbell, *Vapor-Liquid-Equilibrium Data for Ethanol-n-Heptane 1-Propanol and Ethanol-n-Heptane-2-Propanol and their Interpretation by a Simple Association Model*. Fluid Phase Equilibria, 1993. **84**: p. 183-206.

[A3.36] Berro, C., M. Rogalski, and A. Peneloux, *A new Ebulliometric Technique - Vapor-Liquid-Equilibria in the Binary-Systems Ethanol Normal-Heptane and Ethanol Normal-Nonane*. Fluid Phase Equilibria, 1982. **8**(1): p. 55-73.

[A3.37] Raal, J.D., R.K. Code, and D.A. Best, *Examination of Ethanol-n-Heptane, Methanol-n-Hexane Systems using new Vapor-Liquid Equilibrium Still.* J. Chem. Eng. Data, 1972. **17**(2): p. 211-216.

[A3.38] Ramalho, R.S. and J. Delmas, *Isothermal and Isobaric Vapor-Liquid Equilibrium Data and Excess Free Energies by Total Pressure Method - Systems - 2,2,4-Trimethylpentane-Toluene Cyclohexane-1-Butanol and Ethanol-n-Heptane*. Journal of Chemical and Engineering Data, 1968. **13**(2): p. 161-&.

[A3.39] Vanness, H.C., C.A. Soczek, and N.K. Kochar, *Thermodynamic Excess Properties for Ethanol-n-Heptane*. Journal of Chemical and Engineering Data, 1967. **12**(3): p. 346-&.

[A3.40] Asprion, N., H. Hasse, and G. Maurer, *Limiting Activity Coefficients in Alcohol-Containing Organic Solutions from Headspace Gas Chromatography.* Journal of Chemical and Engineering Data, 1998. **43**(1): p. 74-80.

[A3.41] Zielkiewicz, J., (*Vapor plus Liquid*) Equilibria in (Heptane plus Ethanol plus Propan-1-ol) at the *Temperature 313.15-K*. Journal of Chemical Thermodynamics, 1993. **25**(9): p. 1077-1082.

[A3.42] Bhethanabotla, V.R. and S.W. Campbell, *P-x Measurements for Ethanol-n-Heptane-Isobutanol at 303.15-K*. Fluid Phase Equilibria, 1991. **62**(3): p. 239-258.

[A3.43] Katz, K. and M. Newman, *Vapor-Liquid Equilibria for Ethyl Alcohol-Normal-Heptane at Low Pressure*. Industrial and Engineering Chemistry, 1956. **48**(1): p. 137-141.

[A3.44] Hiaki, T., et al., *Vapor-Liquid-Equilibria of Ethanol plus Octane at 343.15-K and 1-Propanol plus Octane at 358.15-K.* Journal of Chemical and Engineering Data, 1995. **40**(1): p. 271-273.

[A3.45] Hiaki, T., et al., *Vapor-Liquid-Equilibria of Ethanol with 2,2,4-Trimethylpentane or Octane at 101.3 kPa*. Journal of Chemical and Engineering Data, 1994. **39**(4): p. 720-722.

[A3.46] Hull, A., et al., *Vapor-Liquid Equilibrium of Binary Mixtures. 1. Ethanol plus 1-Butanol, Ethanol plus Octane, 1-Butanol plus Octane.* Journal of Chemical and Engineering Data, 2006. **51**(6): p. 1996-2001.

[A3.47] Balasubramanian, D. and P. Mitra, *Critical Solution Temperatures of Liquid-Mixtures and the Hydrophobic Effect.* Journal of Physical Chemistry, 1979. **83**(21): p. 2724-2727.

[A3.48] Schmelzer, J., et al., Vapor Liquid Equilibria and Heats of Mixing in Alkane Alcohol(1) Systems .1. Vapor Liquid Equilibria in 1-Alcohol Undecane Systems. Fluid Phase Equilibria, 1983. **11**(2): p. 187-200.

[A3.49] Dahlman, U. and G.M. Schneider, *Liquid-Liquid Phase Equilibria and Critical Curves of Ethanol+Dodecane or Tetradecane or Hexadecane or 2,2,4,4,6,8,8-Heptamethylnonane from 0.1 MPa to 120 MPa.* J. Chem. Thermodynamics, 1989. **21**: p. 997-1004.

[A3.50] Peleteiro, J., et al., *Anomalous Excess Heat Capacities of Ethanol* + *Alkane Mixtures*. International Journal Of Thermophysics, 2004. **25**(3): P. 787-803.

[A3.51] Matsuda, H. and K. Ochi, *Liquid-Liquid Equilibrium Data for Binary Alcohol plus n-Alkane (C-10-C-16) Systems: Methanol plus Decane, Ethanol plus Tetradecane, and Ethanol plus Hexadecane.* Fluid Phase Equilibria, 2004. **224**(1): p. 31-37.

[A3.52] French, H.T., A. Richards, and R.H. Stokes, *Thermodynamics of the Partially Miscible System Ethanol* + *Hexadecane*. Journal of Chemical Thermodynamics, 1979. **11**(7): p. 671-686.

[A3.53] Hwang, I.-C., et al., *Liquid-Liquid Equilibria for Binary System of Ethanol plus Hexadecane at Elevated Temperature and the Ternary Systems of Ethanol plus Heterocyclic Nitrogen Compounds plus Hexadecane at 298.15 K.* Journal of Chemical and Engineering Data, 2007. **52**(5): p. 1919-1924.

[A3.54] Domanska, U., *Solubility of Normal-Paraffin Hydrocarbons in Binary Solvent Mixtures*. Fluid Phase Equilibria, 1987. **35**(1-3): p. 217-236.

[A3.55] Chang, S.S., J.R. Maurey, and W.J. Pummer, *Solubilities of 2 Normal-Alkanes in Various Solvents*. Journal of Chemical and Engineering Data, 1983. **28**(2): p. 187-189.

[A3.56] Ouni, T., et al., *Vapour-Liquid Equilibrium for the 2-Methylpropane plus Methanol, +Ethanol,* +2-*Propanol,* +2-*Butanol and* +2-*Methyl-2-Propanol Systems at 313.15 K.* Fluid Phase Equilibria, 2005. **232**(1-2): p. 90-99.

[A3.57] Hiaki, T., K. Yamato, and K. Kojima, *Vapor-Liquid-Equilibria of 2,3-Dimethylbutane* + *Methanol or Ethanol at 101.3 kPa*. Journal of Chemical and Engineering Data, 1992. **37**(2): p. 203-206.

[A3.58] Verrazzi, A., et al., *Vapor-Liquid Equilibrium in Binary Systems Ethanol plus C4 and C5 Hydrocarbons.* Journal of Chemical and Engineering Data, 1998. **43**(6): p. 949-953.

[A3.59] Scatchard, G. and Satkiewi.Fg, *Vapor-Liquid Equilibrium .12. System Ethanol-Cyclohexane from* 5 to 65 Degrees. Journal of the American Chemical Society, 1964. **86**(2): p. 130-&.

[A3.60] Coto, B., et al., *Vapor-Liquid-Equilibrium of the Ethanol Propanal System*. Journal of the Chemical Society-Faraday Transactions, 1995. **91**(2): p. 273-278.

[A3.61] Joseph, M.A., J.D. Raal, and D. Ramjugernath, *Phase Equilibrium Properties of Binary Systems with Diacetyl from a Computer Controlled Vapour-Liquid Equilibrium Still*. Fluid Phase Equilibria, 2001. **182**(1-2): p. 157-176.

[A3.62] Sanchez-Russinyol, M.D., A. Aucejo, and S. Loras, *Isobaric Vapor-Liquid Equilibria for Binary and Ternary Mixtures of Ethanol, Methylcyclohexane, and p-Xylene.* Journal of Chemical and Engineering Data, 2004. **49**(5): p. 1258-1262.

[A3.63] Zielkiewicz, J., P. Oracz, and S. Warycha, *Total Vapor-Pressure Measurements and Excess Gibbs Energies for the Binary-Systems Methanol* + *Ethanol*, *Ethanol* + 2-*Propanol*, *Benzene* + *Cyclohexane*, *Benzene* + *Carbon-Tetrachloride and Benzene* + *Ethanol at 303.15-K and 313.15-K*. Fluid Phase Equilibria, 1990. **58**(1-2): p. 191-209.

[A3.64] Tamir, A., A. Apelblat, and M. Wagner, *A New Device for Measuring Isothermal Vapor-Liquid-Equilibria*. Fluid Phase Equilibria, 1981. **6**(3-4): p. 237-259.

[A3.65] Ohta, T., J. Koyabu, and I. Nagata, *Vapor-Liquid-Equilibria for the Ternary Ethanol-2-Butanone-Benzene System at 298.15-K*. Fluid Phase Equilibria, 1981. **7**(1): p. 65-73.

[A3.66] Oracz, P. and G. Kolasinska, *Vapor-Liquid-Equilibria .3. Total Vapor-Pressure Measurements for Binary-Mixtures of Methanol, Ethanol, 1-Propanol and 1-Butanol with Benzene, Toluene and para-Xylene at 313.15-K.* Fluid Phase Equilibria, 1987. **35**(1-3): p. 253-278.

[A3.67] Nielsen, R.L. and J.H. Weber, *Vapor-Liquid Equilibria at Subatmospheric Pressures*. J. Chem. Eng. Data, 1959. **4**(2): p. 145-151.

[A3.68] Maripuri, V.O. and G.A. Ratcliff, *Measurement of Isothermal Vapor-Liquid Equilibria for Acetone-n-Heptane Mixtures using Modified Gillespie Still*. Journal of Chemical and Engineering Data, 1972. **17**(3): p. 366-&.

[A3.69] Han, K.-J., et al., *Isothermal Vapor-Liquid Equilibrium at 333.15 K, Density, and Refractive Index at 298.15 K for the Ternary Mixture of Dibutyl Ether plus Ethanol plus Benzene and Binary Subsystems.* Journal of Chemical and Engineering Data, 2007. **52**(3): p. 1018-1024.

[A3.70] Oveckova, J., J. Surovy, and E. Graczova, A Modified Method for Vapor-Liquid-Equilibria Measurement by Inert-Gas Stripping. Fluid Phase Equilibria, 1991. 68: p. 163-172.

[A3.71] Li, H.R., S.J. Han, and Y. Teng, *Bubble Points Measurement for System Chloroform-Ethanol-Benzene by Inclined Ebulliometer*. Fluid Phase Equilibria, 1995. **113**(1-2): p. 185-195.

[A3.72] Wright, W.A., A Method for a More Complete Examination of Binary Liquid Mixtures. J. Phys. Chem, 1932. **37**(2): p. 233-243.

[A3.73] Tan, T.C. and H.C. Ti, *Isobaric Vapor Liquid Equilibria of Ethanol Toluene Sodium-Acetate Mixtures at Various System Pressures.* Fluid Phase Equilibria, 1988. **43**(1): p. 91-104.

[A3.74] Miyamoto, S., et al., *Measurement of Isothermal Vapor-Liquid Equilibria for Hydrocarbon plus Monocarboxylic Acid Binary Systems by a Flow-Type Apparatus.* Journal of Chemical and Engineering Data, 2000. **45**(5): p. 857-861.

[A3.75] Miyamoto, S., et al., *Measurement of Isothermal Vapor-Liquid Equilibria for Monocarboxylic Acid plus Monocarboxylic Acid Binary Systems with a Flow-Type Apparatus*. Journal of Chemical and Engineering Data, 2001. **46**(2): p. 405-409.

[A3.76] Guzman, J., A.S. Teja, and W.B. Kay, *Vapor-Liquid-Equilibria in Binary-Mixtures formed from Hexamethyldisiloxane, Toluene and Ethanol.* Fluid Phase Equilibria, 1981. **7**(2): p. 187-195.

[A3.77] Vanness, H.C., et al., *Thermodynamic Excess Properties of 3 Alcohol-Hydrocarbon Systems*. Journal of Chemical and Engineering Data, 1967. **12**(2): p. 217-&.

[A3.78] Prasad, T.E.V., et al., *Phase Equilibria in the Binary Mixtures formed by Ethylbenzene with some Aliphatic Alcohols at 95.8kPa.* Physics and Chemistry of Liquids, 2005. **43**(1): p. 59-63.

[A3.79] Prasad, T.E.V., et al., *Bubble Temperature Measurements on Methanol with o-Xylene ond Ethanol with m-Xylene and p-Xylene*. Fluid Phase Equilibria, 1998. **149**(1-2): p. 121-125.

[A3.80] Kato, M., Analysis of the Excess Gibbs Energies of Binary-Mixtures using Non-Randomness Factors Determined from Excess Volume Data. Bulletin of the Chemical Society of Japan, 1982. **55**(1): p. 23-27.

[A3.81] Costalopez, J., A. Garvin, and F.J. Espana, *Vapor-Liquid-Equilibrium Data for Methanol, Ethanol, Methyl Acetate, Ethyl-Acetate, and o-Xylene at 101.3 kPa.* Journal of Chemical and Engineering Data, 1995. **40**(5): p. 1067-1071.

[A3.82] Hull, A., et al., *Vapor-Liquid Equilibrium of Binary Mixtures. 2. Ethanol plus 2,2,4-Trimethylpentane, 1-Butanol plus 2,2,4-Trimethylpentane, and Ethanol plus o-Xylene.* Journal of Chemical and Engineering Data, 2006. **51**(6): p. 2002-2008.

[A3.83] Kodama, D., et al., *High-Pressure Phase Equilibrium for Ethylene plus Ethanol at 283.65 K.* Journal of Chemical and Engineering Data, 2005. **50**(1): p. 122-124.

[A3.84] Rojas, A.S., H.P. Gros, and E.A. Brignole, *Vapor-Liquid Equilibrium Data for Propylene plus Ethanol, Propylene plus MEK, and Propylene plus MTBE.* Journal of Chemical and Engineering Data, 1997. **42**(6): p. 1238-1240.

[A3.85] Chang, C.J., et al., *Densities and P-x-y Diagrams for Carbon Dioxide Dissolution in Methanol, Ethanol, and Acetone Mixtures.* Fluid Phase Equilibria, 1997. **131**(1-2): p. 243-258.

[A3.86] Galicia-Luna, L.A., A. Ortega-Rodriguez, and D. Richon, *New Apparatus for the fast Determination of High-Pressure Vapor-Liquid Equilibria of Mixtures and of Accurate Critical Pressures.* Journal of Chemical and Engineering Data, 2000. **45**(2): p. 265-271.

[A3.87] Jennings, D.W., R.J. Lee, and A.S. Teja, *Vapor-Liquid-Equilibria in the Carbon-Dioxide* + *Ethanol and Carbon-Dioxide* + *1-Butanol Systems*. Journal of Chemical and Engineering Data, 1991. **36**(3): p. 303-307.

[A3.88] Chen, H.I., et al., *A new Phase Behavior Apparatus for Supercritical Fluid Extraction Study*. Industrial & Engineering Chemistry Research, 2000. **39**(12): p. 4849-4852.

[A3.89] Elbaccouch, M.M., M.B. Raymond, and J.R. Elliott, *High-Pressure Vapor-Liquid Equilibrium* for *R*-22+*Ethanol and R*-22+*Ethanol plus Water*. Journal of Chemical and Engineering Data, 2000. **45**(2): p. 280-287.

[A3.90] Vega-Gonzalez, A., R. Tufeu, and P. Subra, *High-Pressure Vapor-Liquid Equilibrium for the Binary Systems Carbon Dioxide plus Dimethyl Sulfoxide and Carbon Dioxide plus Dichloromethane.* Journal of Chemical and Engineering Data, 2002. **47**(3): p. 492-495.

[A3.91] Hirohama, S., et al., *Measurement and Correlation of Phase-Equilibria for the Carbon Dioxide-Ethanol-Water System.* Journal of Chemical Engineering of Japan, 1993. **26**(4): p. 408-415.

[A3.92] Joung, S.N., et al., *Measurements and Correlation of High-Pressure VLE of Binary CO*₂-Alcohol Systems (Methanol, Ethanol, 2-Methoxyethanol and 2-Ethoxyethanol). Fluid Phase Equilibria, 2001. **185**(1-2): p. 219-230.

[A3.93] Tanaka, H. and M. Kato, *Vapor-Liquid-Equilibrium Properties of Carbon-Dioxide plus Ethanol Mixture at High-Pressures*. Journal of Chemical Engineering of Japan, 1995. **28**(3): p. 263-266.

[A3.94] Yeo, S.D., et al., *Critical Properties of Carbon Dioxide plus Methanol, plus Ethanol,*+1-*Propanol, and*+1-*Butanol.* Journal of Chemical and Engineering Data, 2000. **45**(5): p. 932-935.

[A3.95] Yoon, J.H., H.S. Lee, and H. Lee, *High-Pressure Vapor-Liquid-Equilibria for Carbon-Dioxide plus Methanol, Carbon-Dioxide plus Ethanol, and Carbon-Dioxide plus Methanol plus Ethanol.* Journal of Chemical and Engineering Data, 1993. **38**(1): p. 53-55.

[A3.96] Takishima, S., et al., *Phase-Equilibria for CO*₂- C_2H_5OH - H_2O System. Journal of Chemical Engineering of Japan, 1986. **19**(1): p. 48-56.

[A3.97] Tian, Y.L., et al., *Study on Vapor-Liquid Phase Equilibria for CO*₂- C_2H_5OH System. Acta Physico-Chimica Sinica, 2001. **17**(2): p. 155-160.

[A3.98] Zhu, H.G., et al., *High-Pressure Phase Equilibria for Binary Ethanol System containing Supercritical CO*₂. Chinese Journal of Chemical Engineering, 2001. **9**(3): p. 322-325.

[A3.99] Dalmolin, I., et al., Solubility of Carbon Dioxide in Binary and Ternary Mixtures with Ethanol and Water. Fluid Phase Equilibria, 2006. 245(2): p. 193-200.

[A3.100] Elizalde-Solis, O. and L.A. Galicia-Luna, *Solubility of Thiophene in Carbon Dioxide and Carbon Dioxide+1-Propanol Mixtures at Temperatures from 313 to 363 K.* Fluid Phase Equilibria, 2005. **230**(1-2): p. 51-57.

[A3.101] Kodama, D. and M. Kato, *High-Pressure Phase Equilibrium for Carbon Dioxide plus Ethanol* at 291.15 K. Journal of Chemical and Engineering Data, 2005. **50**(1): p. 16-17.

[A3.102] Wu, W., J. Ke, and M. Poliakoff, *Phase Boundaries of CO*₂ plus Toluene, CO_2 plus Acetone, and CO_2 plus Ethanol at High Temperatures and High Pressures. Journal of Chemical and Engineering Data, 2006. **51**(4): p. 1398-1403.

[A3.103] Kordikowski, A., et al., Volume Expansions and Vapor-Liquid Equilibria of Binary Mixtures of a Variety of Polar Solvents and Certain Near-Critical Solvents. Journal of Supercritical Fluids, 1995. **8**(3): p. 205-216.

[A3.104] Tsivintzelis, I., et al., *Phase Compositions and Saturated Densities for the Binary Systems of Carbon Dioxide with Ethanol and Dichloromethane*. Fluid Phase Equilibria, 2004. **224**(1): p. 89-96.

[A3.105] Pfohl, O., A. Pagel, and G. Brunner, *Phase Equilibria in Systems containing o-Cresol, p-Cresol, Carbon Dioxide, and Ethanol at 323.15-473.15 K and 10-35 MPa.* Fluid Phase Equilibria, 1999. **157**(1): p. 53-79.

[A3.106] Fischer, K. and M. Wilken, *Experimental Determination of Oxygen and Nitrogen Solubility in Organic Solvents up to 10 MPa at Temperatures between 298 K and 398 K.* Journal of Chemical Thermodynamics, 2001. **33**(10): p. 1285-1308.

[A3.107] Boyer, F.L. and L.J. Bircher, *The Solubility of Nitrogen, Argon, Methane, Ethylene and Ethane in Normal Primary Alcohols.* J. Phys. Chem., 1960. **64**: p. 1330-1331.

[A3.108] Metschl, J., *The Supersaturation of Gases in Water and Certain Organic Liquids*. J. Phys. Chem., 1924. **28**(5): p. 417-437.

[A3.109] Katayama, T. and T. Nitta, *Solubilities of Hydrogen and Nitrogen in Alcohols and Normal-Hexane*. Journal of Chemical and Engineering Data, 1976. **21**(2): p. 194-196.

[A3.110] Kretschmer, C.B., J. Nowakowska, and R. Wiebe, *Solubility of Oxygen and Nitrogen in Organic Solvents from -25 to 50°C*. Ind. Eng. Chem., 1946. **38**: p. 506-509.

[A3.111] d'Angelo, J.V.H. and A.Z. Francesconi, *Gas-Liquid Solubility of Hydrogen in n-Alcohols (* $l \le n \le 4$ *) at Pressures from 3.6 MPa to 10 MPa and Temperatures from 298.15 K to 525.15 K.* Journal of Chemical and Engineering Data, 2001. **46**(3): p. 671-674.

[A3.112] Wainwright, M.S., et al., *Solubility of Hydrogen in Alcohols and Esters*. Journal of Chemical and Engineering Data, 1987. **32**(1): p. 22-24.

[A3.113] Amer, H.H., R.R. Paxton, and M. Vanwinkle, *Methanol-Ethanol-Acetone - Vapor-Liquid Equilibria*. Industrial and Engineering Chemistry, 1956. **48**(1): p. 142-146.

[A3.114] Fukano, M., et al., *Ebulliometric Determination of Vapor-Liquid Equilibria for Methanol plus Ethanol plus Dimethyl Carbonate*. Journal of Chemical and Engineering Data, 2006. **51**(4): p. 1458-1463. [A3.115] Arce, A., et al., *Measurement and Prediction of Isobaric Vapour-Liquid Equilibrium Data of the System Ethanol plus Methanol plus 2-Methoxy-2-Methylpropane*. Fluid Phase Equilibria, 1998. **146**(1-2): p. 139-153.

[A3.116] Kolbe, B. and J. Gmehling, *Thermodynamic Properties of Ethanol* + Water .1. Vapor-Liquid-Equilibria Measurements from 90-Degrees-C to 150-Degrees-C by the Static Method. Fluid Phase Equilibria, 1985. **23**(2-3): p. 213-226.

[A3.117] Kurihara, K., M. Nakamichi, and K. Kojima, *Isobaric Vapor-Liquid-Equilibria for Methanol+Ethanol+Water and the 3 Constituent Binary-Systems*. Journal of Chemical and Engineering Data, 1993. **38**(3): p. 446-449.

[A3.118] Aldrich, E.W. and D.W. Querfeld, *Freezing and Boiling Points of the Ternary System Ethanol-Methanol-Water*. Industrial and Engineering Chemistry, 1931. **23**: p. 708-711.

[A3.119] Arce, A., J. MartinezAgeitos, and A. Soto, *VLE for Water plus Ethanol plus 1-Octanol Mixtures. Experimental Measurements and Correlations.* Fluid Phase Equilibria, 1996. **122**(1-2): p. 117-129.

[A3.120] Balcazarortiz, A.M., et al., *Excess Thermodynamic Functions for Ternary-Systems .5. Total-Pressure Data and GE for 1,4-Dioxane-Ethanol-Water at 50-Degrees-C.* Journal of Chemical and Engineering Data, 1979. **24**(2): p. 133-136.

[A3.121] Bazaev, A.R., et al., (P, v, T, x) Measurements of $\{(1-x)H(2)O+xC(2)H(5)OH\}$ Mixtures in the Near-Critical and Supercritical Regions. Journal of Chemical Thermodynamics, 2007. **39**(3): p. 385-411.

[A3.122] Chaudhry, M.M., H.C. Vanness, and M.M. Abbott, *Excess Thermodynamic Functions for Ternary-Systems .6. Total-Pressure Data and GE for Acetone-Ethanol-Water at 50-Degrees-C.* Journal of Chemical and Engineering Data, 1980. **25**(3): p. 254-257.

[A3.123] Christensen, S.P., *Measurement of Dilute Mixture Vapor-Liquid Equilibrium Data for Aqueous Solutions of Methanol and Ethanol with a Recirculating Still.* Fluid Phase Equilibria, 1998. **150**: p. 763-773.

[A3.124] Dalager, P., *Vapor-Liquid Equilibria of Binary Systems of Water with Methanol and Ethanol at Extreme Dilution of Alcohols*. Journal of Chemical and Engineering Data, 1969. **14**(3): p. 298-&.

[A3.125] Davila, S.G. and R.S.F. Silva, *Isothermal Vapor-Liquid Equilibrium Data by Total Pressure Method - Systems Acetaldehyde-Ethanol, Acetaldehyde-Water, and Ethanol-Water.* Journal of Chemical and Engineering Data, 1970. **15**(3): p. 421-&.

[A3.126] Gonzalez, C. and H.C. Vanness, *Excess Thermodynamic Functions for Ternary-Systems .9*. *Total-Pressure Data and GE for Water Ethylene-Glycol Ethanol at 50-Degrees-C.* Journal of Chemical and Engineering Data, 1983. **28**(4): p. 410-412.

[A3.127] Griswold, J., J.D. Haney, and V.A. Klein, *Ethanol-Water System - Vapor-Liquid Properties at High Pressures*. Industrial and Engineering Chemistry, 1943. **35**: p. 701-704.

[A3.128] Herraiz, J., S.B. Shen, and A. Coronas, *Vapor-Liquid Equilibria for Methanol plus Poly(Ethylene Glycol) 250 Dimethyl Ether*. Journal of Chemical and Engineering Data, 1998. **43**(2): p. 191-195.

[A3.129] Horizoe, H., et al., *Phase-Equilibrium Study for the Separation of Ethanol Water Solution using Subcritical and Supercritical Hydrocarbon Solvent-Extraction*. Fluid Phase Equilibria, 1993. **84**: p. 297-320.

[A3.130] Iwakabe, K. and H. Kosuge, *Isobaric Vapor-Liquid-Liquid Equilibria with a newly Developed Still*. Fluid Phase Equilibria, 2001. **192**(1-2): p. 171-186.

[A3.131] Jones, C.A., E.M. Schoenborn, and A.P. Colburn, *Equilibrium Still for Miscible Liquids - Data on Ethylene Dichloride-Toluene and Ethanol-Water*. Industrial and Engineering Chemistry, 1943. **35**: p. 666-672.

[A3.132] Kurihara, K., et al., *Isothermal Vapor-Liquid-Equilibria for Methanol plus Ethanol plus Water*, *Methanol plus Water*, *and Ethanol plus Water*. Journal of Chemical and Engineering Data, 1995. **40**(3): p. 679-684.

[A3.133] Niesen, V., et al., An Apparatus for Vapor-Liquid-Equilibrium at Elevated-Temperatures and Pressures and Selected Results for the Water Ethanol and Methanol Ethanol Systems. Fluid Phase Equilibria, 1986. **31**(3): p. 283-298.

[A3.134] Ochi, K. and K. Kojima, A Measurement of Vapor-Liquid-Equilibria at Extreme Dilution. Journal of Chemical Engineering of Japan, 1987. **20**(1): p. 6-10.

[A3.135] Othmer, D.F., et al., Composition of Vapors from Boiling Binary Solutions - Recirculation-Type Still and Equilibria under Pressure for Ethyl Alcohol-Water System. Industrial and Engineering Chemistry, 1951. **43**(3): p. 707-711.

[A3.136] Paul, R.N., *Study of Liquid-Vapor-Equilibrium in Improved Equilibrium Still*. Journal of Chemical and Engineering Data, 1976. **21**(2): p. 165-169.

[A3.137] Pemberton, R.C. and C.J. Mash, *Thermodynamic Properties of Aqueous non-Electrolyte Mixtures .2. Vapor-Pressures and Excess Gibbs Energies for Water+Ethanol at 303.15-K to 363.15-K Determined by an Accurate Static Method.* Journal of Chemical Thermodynamics, 1978. **10**(9): p. 867-888.

[A3.138] Rarey, J.R. and J. Gmehling, *Computer-Operated Differential Static Apparatus for the Measurement of Vapor-Liquid-Equilibrium Data.* Fluid Phase Equilibria, 1993. **83**: p. 279-287.

[A3.139] Rieder, R.M. and A.R. Thompson, *Vapor-Liquid Equilibria Measured by a Gillespie Still - Ethyl Alcohol Water System*. Industrial and Engineering Chemistry, 1949. **41**(12): p. 2905-2908.

[A3.140] Takiguchi, Y., O. Osada, and M. Uematsu, *Thermodynamic Properties of* {x C(2)H(5)OH+(1-x)H2O} *in the Temperature Range from 320 K to 420 K at Pressures up to 200 MPa.* Journal of Chemical Thermodynamics, 1996. **28**(12): p. 1375-1385.

[A3.141] Vu, D.T., et al., *Vapor-Liquid Equilibria in the Systems Ethyl Lactate plus Ethanol and Ethyl Lactate plus Water*. Journal of Chemical and Engineering Data, 2006. **51**(4): p. 1220-1225.

[A3.142] Wilson, S.R., et al., *Excess Thermodynamic Functions for Ternary-Systems .4. Total-Pressure Data and GE for Acetonitrile-Ethanol-Water at 50-Degrees-C.* Journal of Chemical and Engineering Data, 1979. **24**(2): p. 130-132.

[A3.143] Yamamoto, H., et al., *Vapor-Liquid-Equilibria for Methanol plus Ethanol plus Calcium-Chloride, plus Ammonium Iodide, and plus Sodium-Iodide at 298.15 K.* Journal of Chemical and Engineering Data, 1995. **40**(2): p. 472-477.

[A3.144] Yang, B.L. and H.J. Wang, *Vapor-Liquid Equilibrium for Mixtures of Water, Alcohols, and Ethers.* Journal of Chemical and Engineering Data, 2002. **47**(5): p. 1324-1329.

[A3.145] Zielkiewicz, J. and A. Konitz, *Vapor-Liquid-Equilibrium in Ternary-System N,N-Dimethyl-Formamide* + *Water* + *Ethanol at 313.15-K*. Fluid Phase Equilibria, 1991. **63**(1-2): p. 129-139.

APPENDIX A.4. BINARY SYSTEMS CONTAINING N-PROPANOL

Components	References	Data rejected	Temperature range [K]	Pressure range [MPa]
Methane	[A4.1]		313 - 333	1 – 10
Ethane	[A4.2], [A4.3], [A4.4], [A4.5], [A4.4]	[A4.3], [A4.5]	313 - 349	0.1 – 9.5
Propane	[A4.5], [A4.6]		318 - 393	0.45 - 4
<i>n</i> -Butane	[A4.7], [A4.8], [A4.9],		283 - 523	0.02 - 5
<i>n</i> -Pentane	[A4.10], [A4.11]		313 - 513	0.007 - 5
<i>n-</i> Hexane	[A4.12], [A4.13], [A4.14], [A4.15], [A4.16], [A4.17], [A4.18], [A4.19]		298 - 369	0.003 - 0.15
<i>n-</i> Heptane	[A4.20], [A4.21], [A4.22], [A4.23], [A4.24], [A4.25], [A4.26], [A4.16], [A4.27], [A4.28], [A4.29], [A4.30]		278 – 523	0.002 – 4
<i>n</i> -Octane	[A4.27], [A4.31], [A4.32]		313 - 400	0.004 - 0.1
<i>n</i> -Nonane	[A4.33]		298	0.002 - 0.003
<i>n</i> -Decane	[A4.34], [A4.35]		363 - 366	0.05 - 0.07
<i>i</i> -Butane	[A4.36], [A4.9]		318 - 364	0.01 – 2
Cyclohexane	[A4.14], [A4.37], [A4.38], [A4.39], [A4.40], [A4.41]		298 - 370	0.003 - 0.1
Methyl- cyclohexane	[A4.42], [A4.43], [A4.44]		333 - 374	0.03 - 0.1

Table A.4: Sources of vapour-liquid and liquid-liquid equilibria data for binary systems with n-propanol

Table A.4 (to be continued): Sources of vapour-liquid and liquid-liquid equilibria data for binary systems with n-propanol

Components	References	Data rejected	Temperature range [K]	Pressure range [MPa]
	[A4.45], [A4.46],			
	[A4.47], [A4.48],			
	[A4.12], [A4.20],			
Benzene	[A4.14], [A4.37],		298 - 370	0.003 - 0.1
	[A4.49], [A4.39],			
	[A4.40], [A4.50],			
	[A4.51]			
Toluene	[A4.49], [A4.39]		298 - 313	0.003 - 0.01
Ethylbenzene	[A4.52]		369 - 407	0.1
o-Xylene	[A4.39]		298	0.0009 - 0.003
<i>m</i> -Xylene	[A4.39]		298	0.001 - 0.003
	[A4.39], [A4.53],			
<i>p</i> -Xylene	[A4.49], [A4.54],		298 - 494	0.001 - 3
	[A4.55]			
	[A4.3], [A4.56],			
Carbon dioxide	[A4.57], [A4.58],		298 - 427	0.5 - 16
	[A4.59]			
Nitrogen	[A4.60], [A4.61]		298 - 398	0.003 – 10
Hydrogen	[A4.62], [A4.63]		291 - 514	1 – 10
	[A4.64], [A4.34],			
	[A4.65], [A4.66],			
Water	[A4.67], [A4.68],	[A4.66]	273 - 373	0.0007 - 0.1
	[A4.69], [A4.70],			
	[A4.71], [A4.72]			
Methanol	[A4.73], [A4.74],		333 - 370	0.02 - 0.1
111000000	[A4.75]		555 510	0.02 0.1
Ethanol	[A4.76], [A4.28],		298 - 313	0.003 - 0.02
Ethanoi	[A4.77]		270 313	0.005 - 0.02

REFERENCES

[A4.1] Suzuki, K., et al., Isothermal Vapor-Liquid Equilibrium Data for Binary Systems at High Pressures: Carbon Dioxide-Methanol, Carbon Dioxide-Ethanol, Carbon Dioxide-1-Propanol, Methanol-Ethanol, Methane-1-Propanol, Ethane-Ethanol, and Ethane-1-Propanol Systems. J. Chem. Eng. Data, 1990. **35**: p. 63-66.

[A4.2] Lam, D.H., A. Jangkamolkulchai, and K.D. Luks, *Liquid Liquid Vapor-Phase Equilibrium Behavior of Certain Binary Ethane* + *n*-*Alkanol Mixtures*. Fluid Phase Equilibria, 1990. **59**(3): p. 263-277.

[A4.3] Suzuki, K. and H. Sue, Isothermal Vapor-Liquid-Equilibrium Data for Binary-Systems at High-Pressures - Carbon-Dioxide Methanol, Carbon-Dioxide Ethanol, Carbon Dioxide-1-Propanol, Methane Ethanol, Methane-1-Propanol, Ethane Ethanol, and Ethane-1-Propanol Systems. Journal of Chemical and Engineering Data, 1990. **35**(1): p. 63-66.

[A4.4] Kodama, D., H. Tanaka, and M. Kato, *High Pressure Phase Equilibrium for Ethane+1-Propanol at 314.15 K.* Journal of Chemical and Engineering Data, 2001. **46**(5): p. 1280-1282.

[A4.5] Jimenez-Gallegos, R., et al., *Experimental Determination and Correlation of Phase Equilibria for the Ethane+1-Propanol and Propane+1-Propanol Systems*. Journal of Chemical and Engineering Data, 2006. **51**(5): p. 1629-1633.

[A4.6] Muhlbauer, A.L. and J.D. Raal, *High-Pressure Vapor-Liquid-Equilibria in the Propane-1-Propanol System.* AIChE Journal, 1993. **39**(4): p. 677-688.

[A4.7] Miyano, Y. and W. Hayduk, *Solubility of Butane in Several Polar and Nonpolar-Solvents and in an Acetone Butanol Solvent Solution*. Journal of Chemical and Engineering Data, 1986. **31**(1): p. 77-80.

[A4.8] Deak, A., A.I. Victorov, and T.W. Deloos, *High-Pressure VLE in Alkanol plus Alkane Mixtures -Experimental Results for n-Butane plus Ethanol, plus 1-Propanol, plus 1-Butanol Systems and Calculations with 3 EOS Methods.* Fluid Phase Equilibria, 1995. **107**(2): p. 277-301.

[A4.9] Pasanen, M., et al., Vapor-Liquid Equilibrium for 1-Propanol plus 1-Butene, plus Cis-2-Butene, plus 2-Methyl-Propene, plus Trans-2-Butene, plus N-Butane, and plus 2-Methyl-Propane. Journal of Chemical and Engineering Data, 2004. **49**(6): p. 1628-1634.

[A4.10] Rice, P., A. Elnikheli, and A.S. Teja, *Isothermal Vapor-Liquid-Equilibrium Data for the System Normal-Pentane Normal-Propanol.* Fluid Phase Equilibria, 1990. **56**: p. 303-312.

[A4.11] Jung, S., M.S. Shin, and H. Kim, *Vapor-Liquid Equilbria for the n-Pentane plus 1-Propanol and n-Pentane plus 2-Methyl-1-Propanol Systems near the Critical Region*. Journal of Chemical and Engineering Data, 2006. **51**(2): p. 656-659.

[A4.12] Prabhu, P.S. and M. Van Winkle, *Effect of Polar Components on Relative Volatility of the Binary System n-Hexane-Benzene*. J. Chem. Eng. Data, 1963. **8**(2): p. 210-214.

[A4.13] Brown, I., W. Fock, and F. Smith, *The Thermodynamic Properties of Solutions of Normal and Branched Alcohols in Benzene and n-Hexane*. J. Chem. Thermodynamics, 1969. **1**(3): p. 273-291.

[A4.14] Hwang, S.C. and R.L. Robinson, *Vapor-Liquid-Equilibria at 25-Degrees-C for 9 Alcohol-Hydrocarbon Binary-Systems.* Journal of Chemical and Engineering Data, 1977. **22**(3): p. 319-325.

[A4.15] Maciel, M.R.W. and A.Z. Francesconi, *Excess Gibbs Free-Energies of (Normal-Hexane + Propan-1-ol) at 338.15 and 348.15-K and of (Normal-Hexane + Propan-2-ol) at 323.15-K, 338.15-K, and 348.15-K.* Journal of Chemical Thermodynamics, 1988. **20**(5): p. 539-544.

[A4.16] Zielkiewicz, J., (*Vapor + Liquid*) Equilibria in (*Propan-1-ol + Normal-Hexane + Normal-Heptane*) at the Temperature 313.15-K. Journal of Chemical Thermodynamics, 1991. **23**(6): p. 605-612.

[A4.17] Alonso, C., et al., Vapor-Liquid Equilibrium of Octane-Enhancing Additives in Gasolines - 5. Total Pressure Data and GE for Binary and Ternary Mixtures containing 1,1-Dimethylpropyl Methyl Ether (TAME), 1-Propanol and n-Hexane at 313.15 K. Fluid Phase Equilibria, 2003. **212**(1-2): p. 81-95.

[A4.18] Prasad, T.E.V., et al., *Boiling Temperature Measurements on the Binary Mixtures of n-Hexane with some Aliphatic Alcohols.* Physics and Chemistry of Liquids, 2003. **41**(1): p. 39-43.

[A4.19] Alonso-Tristan, C., et al., *Phase Equilibrium Properties of Binary and Ternary Mixtures containing 1,1-Dimethylethyl Methyl Ether, 1-Propanol, and Hexane at T=313.15 K.* Journal of Chemical and Engineering Data, 2006. **51**(6): p. 2121-2125.

[A4.20] Fu, S.J. and B.C.Y. Lu, *Binary Vapour-Liquid Equilibria*. Journal of Applied Chemistry, 1966. **16**(11): p. 324-+.

[A4.21] Gurukul, S.M.K. and B.N. Raju, *Isobaric Vapor-Liquid Equilibria of 1-Propanol-n-Heptane System*. Journal of Chemical and Engineering Data, 1966. **11**(4): p. 501-&.

[A4.22] Lee, L.L. and W.A. Scheller, *Isothermal Vapor-Liquid Equilibrium Data for Systems Heptane-1-Propanol at 75 Degrees C and Decane-1-Butanol at 100 Degrees C.* Journal of Chemical and Engineering Data, 1967. **12**(4): p. 497-&.

[A4.23] Van Ness, H.C., et al., *Thermodynamic Excess Properties of Three Alcohol-Hydrocarbon Systems*. J. Chem. Eng. Data, 1967. **12**(2): p. 217-227.

[A4.24] Sayegh, S.G., J.H. Vera, and G.A. Ratcliff, *Vapor-Liquid-Equilibria for the Ternary-System Normal-Heptane-Normal-Propanol-L-Chlorobutane and its Constituent Binaries at 298.15K.* Canadian Journal of Chemical Engineering, 1979. **57**(4): p. 513-519.

[A4.25] Sipowska, J. and S. Wieczorek, *Vapor-Pressures and Excess Gibbs Free-Energies of (Propan-1-ol + n-Heptane) between 278.164 and 303.147K.* Journal of Chemical Thermodynamics, 1980. **12**(5): p. 459-464.

[A4.26] Zawisza, A. and J. Vejrosta, *High-Pressure Liquid-Vapor Equilibria, Critical State, and P(V,T,x) up to 573.15-K and 5.066-MPa for (Heptane+Propan-1-ol).* Journal of Chemical Thermodynamics, 1982. **14**(3): p. 239-249.

[A4.27] Zielkiewicz, J., (*Vapour+Liquid*) Equilibria in (*Propan-1-ol+Heptane+Octane*) at the *Temperature 313.15-K*. Journal of Chemical Thermodynamics, 1992. **24**(5): p. 455-462.

[A4.28] Pradhan, A.G., V.R. Bhethanabotla, and S.W. Campbell, *Vapor-Liquid-Equilibrium Data for Ethanol-n-Heptane 1-Propanol and Ethanol-n-Heptane-2-Propanol and their Interpretation by a Simple Association Model*. Fluid Phase Equilibria, 1993. **84**: p. 183-206.

[A4.29] Keller, M., S. Schnabel, and A. Heintz, *Thermodynamics of the Ternary Mixture Propan-1-ol plus Tetrahydrofuran plus n-Heptane at 298.15 K - Experimental Results and ERAS Model-Calculations of G(E), H-E and V-E.* Fluid Phase Equilibria, 1995. **110**(1-2): p. 231-265.

[A4.30] Olson, J.D., *Thermodynamics of Hydrogen-Bonding Mixtures .2. G*(*E*), *H-E*, and *S-E of 1-Propanal plus n-Heptane*. International Journal of Thermophysics, 1995. **16**(1): p. 215-226.

[A4.31] Hiaki, T., et al., *Vapor-Liquid-Equilibria of 1-Propanol or 2-Propanol with Octane at 101.3-kPa*. Journal of Chemical and Engineering Data, 1995. **40**(1): p. 274-276.

[A4.32] Hiaki, T., et al., *Vapor-Liquid-Equilibria of Ethanol plus Octane at 343.15-K and 1-Propanol plus Octane at 358.15-K.* Journal of Chemical and Engineering Data, 1995. **40**(1): p. 271-273.

[A4.33] Heintz, A., E. Dolch, and R.N. Lichtenthaler, *New Experimental VLE-Data for Alkanol Alkane Mixtures and their Description by an Extended Real Association (ERAS) Model.* Fluid Phase Equilibria, 1986. **27**: p. 61-79.

[A4.34] Ratcliff, G.A. and K.C. Chao, *Prediction of Thermodynamic Properties of Polar Mixtures by a Group Solution Model*. Canadian Journal of Chemical Engineering, 1969. **47**(2): p. 148-&.

[A4.35] Weidlich, U. and J. Gmehling, *Extension of UNIFAC by Headspace Gas-Chromatography*. Journal of Chemical and Engineering Data, 1985. **30**(1): p. 95-101.

[A4.36] Zabaloy, M.S., et al., *Isothermal Vapor-Liquid-Equilibrium Data for the Binaries Isobutane-Ethanol, Isobutane-1-Propanol, and Propane-Ethanol.* Journal of Chemical and Engineering Data, 1994. **39**(2): p. 214-218.

[A4.37] Hiaki, T., K. Tochigi, and K. Kojima, *Measurement of Vapor-Liquid-Equilibria and Determination of Azeotropic Point*. Fluid Phase Equilibria, 1986. **26**(1): p. 83-102.

[A4.38] Lenka, M., O. Persson, and P. Rasmussen, A Modified Dvorak-Boublik (Vapour+Liquid) Recirculating Still with Continuous Analysis of the Compositions of Phases. Journal of Chemical Thermodynamics, 1991. 23(9): p. 851-858.

[A4.39] Gupta, V., et al., *Molar Excess Gibbs Free Energy of 1-Propanol or 2-Propanol plus Aromatic Hydrocarbons at 298.15 K in Terms of an Association Model with a Flory Contribution Term.* Thermochimica Acta, 1996. **277**: p. 187-198.

[A4.40] Kurihara, K., M. Uchiyama, and K. Kojima, *Isothermal Vapor-Liquid Equilibria for Benzene plus Cyclohexane plus 1-Propanol and for Three Constituent Binary Systems*. Journal of Chemical and Engineering Data, 1997. **42**(1): p. 149-154.

[A4.41] Rao, V.N.K., D.R. Swami, and M.N. Rao, *Vapor-Liquid Equilibria of Benzene-Normal-Hexane and Benzene-Cyclohexane Systems*. AIChE Journal, 1957. **3**(2): p. 191-197.

[A4.42] Raju, B.N. and D.P. Rao, *Isobaric Vapor-Liquid Equilibrium Data for Systems 1-Propanol-Methylcyclohexane and Methylcyclohexane-1-Butanol.* Journal of Chemical and Engineering Data, 1969. **14**(3): p. 283-&.

[A4.43] Nagata, I., *Isothermal Vapor Liquid Equilibria for Binary-Mixtures of Methylcyclohexane with Alcohols*. Thermochimica Acta, 1989. **144**(1): p. 95-107.

[A4.44] Loras, S., J.B. Monton, and F. Espana, *Vapor-Liquid Equilibria for the Binary Systems of Methylcyclohexane with 1-Propanol, 2-Propanol, 1-Butanol, and 2-Butanol at 101.3 kPa.* Journal of Chemical and Engineering Data, 1997. **42**(5): p. 914-918.

[A4.45] Lee, S.C., Partial Pressure Isotherms. II. Journal of Physical Chemistry, 1931. 35(12): p. 3558-3582.

[A4.46] Britton, E.C., H.S. Nutting, and L.H. Horsley, *Vapor-Liquid Equilibrium Diagrams of Alcohol-Ketone Azeotropes as a Function of Pressure*. Analytical Chemistry, 1947. **19**(8): p. 601-602.

[A4.47] Wehe, A.H. and J. Coates, Vapor-Liquid Equilibrium Relations Predicted by Thermodynamic Examination of Activity Coefficients. AIChE Journal, 1955. 1(2): p. 241-246.

[A4.48] Brown, I. and F. Smith, *Liquid-Vapour Equilibria .9. The Systems Normal-Propanol+Benzene and Normal-Butanol+Benzene at 45-Degrees-C.* Australian Journal of Chemistry, 1959. **12**(3): p. 407-412.

[A4.49] Oracz, P. and G. Kolasinska, *Vapor-Liquid-Equilibria .3. Total Vapor-Pressure Measurements* for Binary-Mixtures of Methanol, Ethanol, 1-Propanol and 1-Butanol with Benzene, Toluene and para-Xylene at 313.15-K. Fluid Phase Equilibria, 1987. **35**(1-3): p. 253-278.

[A4.50] Rhodes, J.M., et al., *Total Pressure Measurements for Benzene with 1-Propanol, 2-Propanol, 1-Pentanol, 3-Pentanol, and 2-Methyl-2-Butanol at 313.15 K.* Fluid Phase Equilibria, 2001. **179**(1-2): p. 217-229.

[A4.51] Villamanan, R.M., et al., *Total Pressure and Excess Gibbs Energy for the Ternary Mixture Di-Isopropyl Ether plus 1-Propanol plus Benzene and its corresponding Binary Systems at 313.15 K.* Fluid Phase Equilibria, 2006. **239**(2): p. 183-187.

[A4.52] Prasad, T.E.V., et al., *Phase Equilibria in the Binary Mixtures formed by Ethylbenzene with Some Aliphatic Alcohols at 95.8kPa.* Physics and Chemistry of Liquids, 2005. **43**(1): p. 59-63.

[A4.53] Gallant, R.W., *Physical Properties of Hydrocarbons .15. C5-C8 Alkanes.* Hydrocarbon Processing, 1967. **46**(7): p. 121-&.

[A4.54] Chen, A.Q., G.J. Urbanus, and K.C. Chao, *A New Vapor-Liquid-Equilibrium Cell and VLE Data for Mixtures of 1-Propanol plus p-Xylene*. Fluid Phase Equilibria, 1994. **94**: p. 281-288.

[A4.55] Prasad, T.E.V., et al., Bubble-Temperature Measurements on p-Xylene with Methanol, Propan-1ol, and Butan-1-ol at 95.1 kPa. Journal of Chemical and Engineering Data, 1998. **43**(4): p. 555-557.

[A4.56] Vandana, V. and A.S. Teja, *Vapor-Liquid-Equilibria in the Carbon-Dioxide plus 1-Propanol System.* Journal of Chemical and Engineering Data, 1995. **40**(2): p. 459-461.

[A4.57] Yeo, S.D., et al., *Critical Properties of Carbon Dioxide plus Methanol, plus Ethanol,*+1-*Propanol, and*+1-*Butanol.* Journal of Chemical and Engineering Data, 2000. **45**(5): p. 932-935.

[A4.58] Laursen, T. and S.I. Andersen, *VLE and VLLE Measurements of Dimethyl Ether Containing Systems*. 2. Journal of Chemical and Engineering Data, 2003. **48**(5): p. 1085-1087.

[A4.59] Elizalde-Solis, O., L.A. Galicia-Luna, and L.E. Camacho-Camacho, *High-Pressure Vapor-Liquid Equilibria for CO*₂ *plus Alkanol Systems and Densities of n-Dodecane and n-Tridecane*. Fluid Phase Equilibria, 2007. **259**(1): p. 23-32.

[A4.60] Fischer, K. and M. Wilken, *Experimental Determination of Oxygen and Nitrogen Solubility in Organic Solvents up to 10 MPa at Temperatures between 298 K and 398 K.* Journal of Chemical Thermodynamics, 2001. **33**(10): p. 1285-1308.

[A4.61] Vosmansky, J. and V. Dohnal, *Gas Solubility Measurements with an Apparatus of the Ben-Naim-Baer Type*. Fluid Phase Equilibria, 1987. **33**(1-2): p. 137-155.

[A4.62] Wainwright, M.S., et al., *Solubility of Hydrogen in Alcohols and Esters*. Journal of Chemical and Engineering Data, 1987. **32**(1): p. 22-24.

[A4.63] d'Angelo, J.V.H. and A.Z. Francesconi, *Gas-Liquid Solubility of Hydrogen in n-Alcohols (* $l \le n \le 4$ *) at Pressures from 3.6 MPa to 10 MPa and Temperatures from 298.15 K to 525.15 K.* Journal of Chemical and Engineering Data, 2001. **46**(3): p. 671-674.

[A4.64] Butler, J.A.V., D.W. Thomson, and W.H. Maclennan, *The Free Energy of the Normal Aliphatic Alcohols in Aqueous Solution - Part I The Partial Vapour Pressures of Aqueous Solutions of Methyl, n-Propyl, and n-Butyl Alcohols - Part II The Solubilities of some Normal Aliphatic Alcohols in Water - Part III The Theory of Binary Solutions, and its Application to Aqueous-Alcoholic Solutions.* Journal of the Chemical Society, 1933: p. 674-686.

[A4.65] Dawe, R.A., D.M.T. Newsham, and S.B. Ng, *Vapor-Liquid Equilibria in Mixtures of Water, n-Propanol, and n-Butanol.* Journal of Chemical and Engineering Data, 1973. **18**(1): p. 44-49.

[A4.66] Munday, E.B., J.C. Mullins, and D.D. Edie, *Vapor-Pressure Data for Toluene*, 1-Pentanol, 1-Butanol, Water, and 1-Propanol and for the Water and 1-Propanol System from 273.15-K to 323.15-K. Journal of Chemical and Engineering Data, 1980. **25**(3): p. 191-194.

[A4.67] Patinoleal, H. and P.M. Reilly, *Statistical Estimation of Parameters in Vapor-Liquid-Equilibrium*. AIChE Journal, 1982. **28**(4): p. 580-587.

[A4.68] Zielkiewicz, J. and A. Konitz, (*Vapour+Liquid*) Equilibria of (*N*,*N*-Dimethylformamide+Water+Propan-1-ol) at the Temperature 313.15-K. Journal of Chemical Thermodynamics, 1991. **23**(1): p. 59-65.

[A4.69] Gabaldon, C., P. Marzal, and J.B. Monton, *Isobaric Vapor-Liquid Equilibria of the Water plus 1-Propanol System at 30, 60, and 100 kPa.* Journal of Chemical and Engineering Data, 1996. **41**(5): p. 1176-1180.

[A4.70] Iliuta, M.C., F.C. Thyrion, and O.M. Landauer, *Effect of Calcium Chloride on the Isobaric Vapor-Liquid Equilibrium of 1-Propanol plus Water*. Journal of Chemical and Engineering Data, 1996. **41**(3): p. 402-408.

[A4.71] Vercher, E., F.J. Rojo, and A. Martinez-Andreu, *Isobaric Vapor-Liquid Equilibria for 1-Propanol plus Water plus Calcium Nitrate*. Journal of Chemical and Engineering Data, 1999. **44**(6): p. 1216-1221.

[A4.72] Letcher, T.M. and P.M. Siswana, *Liquid Liquid Equilibria for Mixtures of an Alkanol plus Water plus a Methyl-Substituted Benzene at 25-Degrees-C.* Fluid Phase Equilibria, 1992. **74**: p. 203-217.

[A4.73] Hill, W.D. and M. Vanwinkle, *Vapor-Liquid Equilibria in Methanol Binary Systems - Methanol-Propanol, Methanol-Butanol, and Methanol-Pentanol.* Industrial and Engineering Chemistry, 1952. **44**(1): p. 205-208.

[A4.74] Berro, C., R. Deyrieux, and A. Peneloux, *Ebulliometer for Rapid and Precise Measurements of Vapor-Liquid-Equilibrium - Methanol-1 Propanol Binary-System at 60,02 DegreesC.* Journal De Chimie Physique Et De Physico-Chimie Biologique, 1975. **72**(10): p. 1118-1123.

[A4.75] Gultekin, N., Vapor-Liquid-Equilibria at 1-atm for Ternary and Quaternary Systems Composed of Acetone, Methanol, 2-Propanol, and 1-Propanol. Journal of Chemical and Engineering Data, 1990. **35**(2): p. 132-136.

[A4.76] Parks, G.S. and J.R. Schwenck, *Some Physical-Chemical Properties of Mixtures of Ethyl and n-Propyl Alcohols.* Journal of Physical Chemistry, 1924. **28**: p. 720-729.

[A4.77] Zielkiewicz, J., (*Vapor plus Liquid*) Equilibria in (Heptane plus Ethanol plus Propan-1-ol) at the *Temperature 313.15-K.* Journal of Chemical Thermodynamics, 1993. **25**(9): p. 1077-1082.

APPENDIX A.5. BINARY SYSTEMS CONTAINING N-BUTANOL

Components	References	Data rejected	Temperature range [K]	Pressure range [MPa]
Ethane	[A5.1], [A5.2],	[A5.2]	298 - 314	0.0002 - 5.5
	[A5.3], [A5.1]			
<i>n</i> -Butane	[A5.4], [A5.5],		283 - 521	0.04 - 5
	[A5.6], [A5.7]			
<i>n</i> -Pentane	[A5.8], [A5.9]		303 - 513	0.001 - 4
	[A5.10], [A5.11],			
<i>n</i> -Hexane	[A5.12], [A5.13],		283 - 389	0.0003 - 0.1
	[A5.14], [A5.15]			
	[A5.16], [A5.17],			
<i>n</i> -Heptane	[A5.18], [A5.19],		303 - 434	0.001 - 0.5
<i>n</i> -meptane	[A5.20], [A5.21],		505 -5-	0.001 0.5
	[A5.22], [A5.23]			
-	[A5.24], [A5.25],			
<i>n</i> -Octane	[A5.26], [A5.27],		283 - 400	0.0004 - 0.1
	[A5.28]			
<i>n</i> -Nonane	[A5.11], [A5.29]		323 - 371	0.005 - 0.05
	[A5.30], [A5.24],		250 200	0.005 0.00
<i>n</i> -Decane	[A5.31]		358 - 388	0.005 - 0.09
<i>i</i> -Butane	[A5.4]		298 - 323	0.1
Cyclohexane	[A5.32], [A5.33],		318 - 389	0.003 - 0.2
Cyclonexane	[A5.19], [A5.34]		510-507	0.005 - 0.2
Methylcyclohexane	[A5.35], [A5.36],		333 - 391	0.01 - 0.1
, iem, iej cionexulte	[A5.37], [A5.38]		000 071	0.01 0.1
Ethylene	[A5.39]		264 - 343	0.1
Propylene	[A5.40]		298 - 343	0.2 - 2

Table A.5: Sources of vapour-liquid and liquid-liquid equilibria data for binary systems with n-butanol

Appendix A.5. Binary Systems Containing n-Butanol

Table A.5 (to be continued): Sources of vapour-liquid and liquid-liquid equilibria data for binary systems with n-butanol

Components	References	Data rejected	Temperature range [K]	Pressure range [MPa]
Benzene	[A5.41], [A5.42], [A5.43], [A5.44], [A5.45], [A5.46], [A5.47], [A5.48], [A5.49]		298 – 425	0.0008 – 0.3
Toluene	[A5.50], [A5.51], [A5.36], [A5.45], [A5.52], [A5.48]		308 - 391	0.003 - 0.1
Ethylbenzene	[A5.53], [A5.54]		337 - 407	0.01 – 0.1
o-Xylene	[A5.48]		308.2	0.001 - 0.003
<i>m</i> -Xylene	[A5.55], [A5.48]		308 - 408.0	0.002 - 0.1
<i>p</i> -Xylene	[A5.56], [A5.45], [A5.57], [A5.48]		308 - 412	0.002 - 0.1
Carbon dioxide	[A5.58], [A5.59], [A5.60], [A5.61], [A5.62], [A5.63], [A5.64], [A5.65], [A5.66], [A5.67], [A5.68]		293 - 430	0.1 – 17
Hydrogen	[A5.69], [A5.70]		291 - 525	1.5 – 9
Hydrogen sulphide	[A5.71]		263 - 333	0.1

Appendix A.5. Binary Systems Containing n-Butanol

Table A.5 (to be continued): Sources of vapour-liquid and liquid-liquid equilibria data for binary systems with n-butanol

Components	References	Data rejected	Temperature range [K]	Pressure range [MPa
	[A5.72], [A5.73],			
	[A5.74], [A5.75],			
	[A5.76], [A5.77],			
	[A5.78], [A5.79],			
	[A5.19], [A5.80],			
	[A5.81], [A5.82],			
	[A5.83], [A5.84],	[A5.72],		
	[A5.85], [A5.86],	[A5.73],		
	[A5.87], [A5.88],	[A5.74],		
	[A5.89], [A5.90],	[A5.75],		
	[A5.91], [A5.92],	[A5.76],		
Water	[A5.93], [A5.94],	[A5.77],	255 - 401	0.0009 - 24
	[A5.95], [A5.96],	[A5.78],		
	[A5.97], [A5.98],	[A5.79],		
	[A5.99], [A5.100],	[A5.19],		
	[A5.101], [A5.102],	[A5.81],		
	[A5.103], [A5.104],	[A5.83]		
	[A5.105], [A5.106],			
	[A5.107], [A5.108],			
	[A5.109], [A5.110],			
	[A5.111], [A5.112],			
	[A5.113], [A5.114],			
	[A5.84]			
Methanol	[A5.115], [A5.116],		298 - 559	0.0009 – 7
memanor	[A5.117], [A5.118]		<u> </u>	0.0009 - 1
Ethanol	[A5.119], [A5.120],		308 - 391	0.1
Ethanoi	[A5.121], [A5.28]		500 571	0.1
<i>n</i> -Propanol	[A5.122]		337 - 374	0.02 - 0.1
<i>i</i> -Propanol	[A5.123]		325 - 385	0.03 - 0.1

REFERENCES

[A5.1] Kodama, D., et al., *High Pressure Phase Equilibrium Properties for Ethane+1-Butanol System at 313.15 K.* Fluid Phase Equilibria, 2002. **201**(2): p. 401-407.

[A5.2] Lam, D.H., A. Jangkamolkulchai, and K.D. Luks, *Liquid Liquid Vapor-Phase Equilibrium Behavior of certain Binary Ethane* + n-Alkanol Mixtures. Fluid Phase Equilibria, 1990. **59**(3): p. 263-277.
[A5.3] Boyer, F.L. and L.J. Bircher, *The Solubility of Nitrogen, Argon, Methane, Ethylene and Ethane in Normal Primary Alcohols*. Journal of Physical Chemistry, 1960. **64**(9): p. 1330-1331.

[A5.4] Blais, C. and W. Hayduk, *Solubility of Butane and Isobutane in Butanol, Chlorobenzene, and Carbon-Tetrachloride*. Journal of Chemical and Engineering Data, 1983. **28**(2): p. 181-183.

[A5.5] Miyano, Y. and W. Hayduk, *Solubility of Butane in Several Polar and Nonpolar-Solvents and in an Acetone Butanol Solvent Solution*. Journal of Chemical and Engineering Data, 1986. **31**(1): p. 77-80.

[A5.6] Deak, A., A.I. Victorov, and T.W. Deloos, *High-Pressure VLE in Alkanol plus Alkane Mixtures - Experimental Results for n-Butane plus Ethanol, plus 1-Propanol, plus 1-Butanol Systems and Calculations with 3 EOS Methods.* Fluid Phase Equilibria, 1995. **107**(2): p. 277-301.

[A5.7] Dell'Era, C., et al., *Vapour-Liquid Equilibrium for the Systems Butane plus Methanol*, +2-*Propanol*, +1-*Butanol*, +2-*Butanol*, +2-*Methyl*-2-*Propanol at 364.5 K*. Fluid Phase Equilibria, 2007. **254**(1-2): p. 49-59.

[A5.8] Kim, Y., W. Bae, and H. Kim, *Isothermal Vapor-Liquid Equilibria for the n-Pentane+1-Butanol* and *n-Pentane+2-Butanol Systems near the Critical Region of the Mixtures*. Journal of Chemical and Engineering Data, 2005. **50**(5): p. 1520-1524.

[A5.9] Ronc, M. and G.R. Ratcliff, *Measurement of Vapor-Liquid-Equilibria using a Semi-Continuous Total Pressure Static Equilibrium Still*. Canadian Journal of Chemical Engineering, 1976. **54**(4): p. 326-332.

[A5.10] Berro, C., M. Rogalski, and A. Peneloux, *Excess Gibbs Energies and Excess Volumes of 1-Butanol Normal-Hexane and 2-Methyl-1-Propanol Normal-Hexane Binary-Systems*. Journal of Chemical and Engineering Data, 1982. **27**(3): p. 352-355.

[A5.11] Heintz, A., E. Dolch, and R.N. Lichtenthaler, *New Experimental VLE-Data for Alkanol Alkane Mixtures and their Description by an Extended Real Association (ERAS) Model.* Fluid Phase Equilibria, 1986. **27**: p. 61-79.

[A5.12] Maciel, M.R.W. and A.Z. Francesconi, *Vapor-Liquid Phase-Equilibrium Measurements for the n-Hexane-1-Butanol System at 323.15-K, 338.15-K and 348.15-K*. Fluid Phase Equilibria, 1989. **50**(1-2): p. 201-208.

[A5.13] Gracia, M., et al., Vapor-Pressures of (Butan-1-ol+Hexane) at Temperatures between 283.10-K and 323.12-K. Journal of Chemical Thermodynamics, 1992. 24(5): p. 463-471.

[A5.14] Rodriguez, V., et al., *Vapor-Pressures of Binary-Mixtures of Hexane+1-Butanol+2-Butanol+2-Methyl-1-Propanol, or+2-Methyl-2-Propanol at 298.15-K.* Journal of Chemical and Engineering Data, 1993. **38**(3): p. 350-352.

[A5.15] Prasad, T.E.V., et al., *Boiling Temperature Measurements on the Binary Mixtures of n-Hexane with some Aliphatic Alcohols.* Physics and Chemistry of Liquids, 2003. **41**(1): p. 39-43.

[A5.16] Smyth, C.P. and E.W. Engel, *Molecular Orientation and the Partial Vapor Pressures of Binary Liquid Mixtures. II. Systems containing an Alcohol.* Journal of the American Chemical Society, 1929. **51**: p. 2660-2670.

[A5.17] Vijayara.Sv, Deshpand.Pk, and N.R. Kuloor, *Isobaric Vapor-Liquid Equilibrium of n-Heptane-n-Butanol System*. Journal of Chemical and Engineering Data, 1966. **11**(2): p. 147-&.

[A5.18] Vijayara.Sv, Deshpand.Pk, and N.R. Kuloor, *Vapor-Liquid Equilibrium Data for System n-Heptance-n-Butyl Alcohol at Medium Pressures*. Journal of Chemical and Engineering Data, 1967. **12**(1): p. 13-&.

[A5.19] Zong, Z.L., X.H. Yang, and X.Y. Zheng, *Determination and Correlation of Vapor-Liquid-Equilibria of Alcohol-Solutions*. Journal of Chemical Engineering of Japan, 1983. **16**(1): p. 1-6.

[A5.20] Berro, C. and A. Peneloux, *Excess Gibbs Energies and Excess Volumes of 1-Butanol n-Heptane and 2-Methyl-1-Propanol n-Heptane Binary-Systems*. Journal of Chemical and Engineering Data, 1984. **29**(2): p. 206-210.

[A5.21] Zielkiewicz, J., (Vapor plus Liquid) Equilibria in (Heptane plus Propan-2-ol or Butan-1-ol or 2-Methylpropan-1-ol or 2-Methylpropan-2-ol or Pentan-1-ol) at the Temperature 313.15-K. Journal of Chemical Thermodynamics, 1994. **26**(9): p. 919-923.

[A5.22] Powell, J.R., et al., *Prediction of Anthracene Solubility in Alcohol plus Alkane Solvent Mixtures using Binary Alcohol plus Alkane VLE Data. Comparison of Kretschmer-Wiebe and Mobile Order Models.* Fluid Phase Equilibria, 1997. **134**(1-2): p. 185-200.

[A5.23] Prasad, T.E.V., et al., *Boiling Temperature Measurements on the Binary Mixtures of n-Heptane with some Aliphatic Alcohols.* Journal of Chemical and Engineering Data, 2001. **46**(5): p. 1266-1268.

[A5.24] Gierycz, P., J. Gregorowicz, and S. Malanowski, *Vapor-Pressures and Excess Gibbs Energies of* (*Butan-1-ol* + *n-Octane or n-Decane*) at 373.15-K and 383.15-K. Journal of Chemical Thermodynamics, 1988. **20**(4): p. 385-388.

[A5.25] Gracia, M., et al., *Vapor-Pressures of* (*xC4H9OH*+(*1-x*)*C8H18*)(*I*) at Temperatures between 283.16-K and 323.18-K. Journal of Chemical Thermodynamics, 1992. **24**(8): p. 843-849.

[A5.26] Hiaki, T., et al., *Isobaric Vapor-Liquid Equilibria of Octane plus 1-Butanol, plus 2-Butanol, and plus 2-Methyl-2-Propanol at 101.3 kPa.* Journal of Chemical and Engineering Data, 1996. **41**(5): p. 1087-1090.

[A5.27] Hiaki, T., et al., Isothermal Vapor-Liquid Equilibria of Octane with 1-Butanol, 2-Butanol, or 2-Methyl-2-Propanol. Fluid Phase Equilibria, 1998. **144**(1-2): p. 145-155.

(28] Hull, A., et al., Vapor-Liquid Equilibrium of Binary Mixtures. 1. Ethanol plus 1-Butanol, Ethanol plus Octane, 1-Butanol plus Octane. Journal of Chemical and Engineering Data, 2006. **51**(6): p. 1996-2001.

[A5.29] Ahmad, S., R. Giesen, and K. Lucas, *Vapor-Liquid Equilibrium Studies for Systems containing n-Butylisocyanate at Temperatures between 323.15 K and 371.15*. Journal of Chemical and Engineering Data, 2004. **49**(4): p. 826-831.

[A5.30] Lee, L.L. and W.A. Scheller, *Isothermal Vapor-Liquid Equilibrium Data for Systems Heptane-1-Propanol at 75 Degrees C and Decane-1-Butanol at 100 Degrees C.* Journal of Chemical and Engineering Data, 1967. **12**(4): p. 497-&.

[A5.31] Bernatova, S., J. Linek, and I. Wichterle, *Vapor-Liquid-Equilibrium in the Butyl Alcohol - n-Decane System at 85, 100 and 115-Degrees-C.* Fluid Phase Equilibria, 1992. **74**: p. 127-132.

[A5.32] Ramalho, R.S. and J. Delmas, *Isothermal and Isobaric Vapor-Liquid Equilibrium Data and Excess Free Energies by Total Pressure Method - Systems - 2,2,4-Trimethylpentane-Toluene Cyclohexane-1-Butanol and Ethanol-n-Heptane*. Journal of Chemical and Engineering Data, 1968. **13**(2): p. 161-&.

[A5.33] French, H.T., *Thermodynamic Functions for the Systems 1-Butanol, 2-Butanol, and Tert-Butanol* + *Cyclohexane.* Journal of Solution Chemistry, 1983. **12**(12): p. 869-887.

[A5.34] Prasad, T.E.V., et al., *Boiling Temperature Measurements on the Binary Mixtures of Cyclohexane with some Alcohols and Chlorohydrocarbons.* Journal of Chemical and Engineering Data, 2001. **46**(2): p. 414-416.

[A5.35] Raju, B.N. and D.P. Rao, *Isobaric Vapor-Liquid Equilibrium Data for Systems 1-Propanol-Methylcyclohexane and Methylcyclohexane-1-Butanol.* Journal of Chemical and Engineering Data, 1969. **14**(3): p. 283-&.

[A5.36] Seethara.V, et al., *Vapour-Liquid Equilibria for Systems - Methylcyclohexane-n-Butanol and Toluene-n-Butanol*. Journal of Applied Chemistry, 1969. **19**(9): p. 258-+.

[A5.37] Nagata, I., Isothermal Vapor Liquid Equilibria for Binary-Mixtures of Methylcyclohexane with Alcohols. Thermochimica Acta, 1989. **144**(1): p. 95-107.

[A5.38] Loras, S., J.B. Monton, and F. Espana, *Vapor-Liquid Equilibria for the Binary Systems of Methylcyclohexane with 1-Propanol, 2-Propanol, 1-Butanol, and 2-Butanol at 101.3 kPa.* Journal of Chemical and Engineering Data, 1997. **42**(5): p. 914-918.

[A5.39] Sahgal, A., H.M. La, and W. Hayduk, *Solubility of Ethylene in Several Polar and Nonpolar-Solvents*. Canadian Journal of Chemical Engineering, 1978. **56**(3): p. 354-357.

[A5.40] Hayduk, W., H. Asatani, and Y. Miyano, A High-Pressure Solubility Apparatus for Gases of High Solubility. Canadian Journal of Chemical Engineering, 1991. **69**(5): p. 1193-1199.

[A5.41] Allen, B.B., S.P. Lingo, and W.A. Felsing, *Total and Partial Pressures of Binary Solutions of the Butyl Alcohols in Benzene at 25 Degrees C.* Journal of Physical Chemistry, 1939. **43**(4): p. 425-430.

[A5.42] Brown, I. and F. Smith, *Liquid-Vapour Equilibria .9. The Systems Normal-Propanol+Benzene and Normal-Butanol+Benzene at 45-Degrees-C.* Australian Journal of Chemistry, 1959. **12**(3): p. 407-412.

[A5.43] Mann, R.S., L.W. Shemilt, and M. Waldichuck, *Vapor-Liquid Equilibria at Atmospheric Pressure. II. 1-Butanol-Benzene System.* J. Chem. Eng. Data, 1963. **8**(4): p. 502-504.

[A5.44] Yerazunis, S., J.D. Plowright, and F.M. Smola, *Vapor-Liquid Equilibrium Determination by a New Apparatus*. AIChE Journal, 1964. **10**(5): p. 660-665.

[A5.45] Oracz, P. and G. Kolasinska, *Vapor-Liquid-Equilibria .3. Total Vapor-Pressure Measurements for Binary-Mixtures of Methanol, Ethanol, 1-Propanol and 1-Butanol with Benzene, Toluene and para-Xylene at 313.15-K.* Fluid Phase Equilibria, 1987. **35**(1-3): p. 253-278.

[A5.46] Rodriguez, V., et al., *Excess Molar Volumes and Vapor-Pressures of (Benzene + each of Several Isomers of Butanol)*. Journal of Chemical Thermodynamics, 1993. **25**(5): p. 679-685.

[A5.47] Chen, G.H., et al., *Phase-Equilibria at Superatmospheric Pressures for Systems containing Halohydrocarbon, Aromatic Hydrocarbon, and Alcohol.* Journal of Chemical and Engineering Data, 1995. **40**(2): p. 361-366.

[A5.48] Maken, S., et al., (*Vapour plus Liquid*) Equilibria of (1-Butanol + Benzene, or Toluene, or o-, or *m-*, or *p-Xylene*) at *T*=308.15 K. Journal of Chemical Thermodynamics, 2004. **36**(4): p. 309-315.

[A5.49] Villamanan, R.M., et al., *Phase Equilibrium Properties of Binary and Ternary Systems containing Di-Isopropyl Ether plus 1-Butanol plus Benzene at 313.15 K.* Journal of Chemical Thermodynamics, 2006. **38**(5): p. 547-553.

[A5.50] Litkenhous, E.E., J.D. Van Arsdale, and I.W. Hutchison, *The Physical Properties of the Ternary System Butyl Alcohol-Ethyl Acetate-Toluene*. Journal of Physical Chemistry, 1940. **44**(3): p. 377-388.

[A5.51] Mann, R.S. and L.W. Shemilt, *Vapor-Liquid Equilibria at Atmospheric Pressure. I. 1-Butanol-Toluene System. J. Chem. Eng. Data*, 1963. **8**(2): p. 189-190.

[A5.52] Darwish, N.A. and A.A. AlKhateib, *Isobaric Vapor-Liquid Equilibria of the System Toluene plus n-Butanol at 94.0, 70.5, and 56.4 kPa.* Fluid Phase Equilibria, 1997. **132**(1-2): p. 215-223.

[A5.53] Ellis, S.R.M. and M. Razavipour, *Vapour Liquid Equilibria at Reduced Pressures - Normal-Butanol Ethyl Benzene - Aniline Para-Cymene*. Chemical Engineering Science, 1959. **11**(2): p. 99-107.

[A5.54] Prasad, T.E.V., et al., *Phase Equilibria in the Binary Mixtures formed by Ethylbenzene with some Aliphatic Alcohols at 95.8kPa.* Physics and Chemistry of Liquids, 2005. **43**(1): p. 59-63.

[A5.55] Prasad, T.E.V., et al., *Boiling Temperature Measurements on the Binary Mixtures of m-Xylene with some Aliphatic Alcohols.* Physics and Chemistry of Liquids, 2002. **40**(3): p. 221-224.

[A5.56] Gallant, R.W., *Physical Properties of Hydrocarbons .15. C5-C8 Alkanes.* Hydrocarbon Processing, 1967. **46**(7): p. 121-&.

[A5.57] Prasad, T.E.V., et al., *Bubble-Temperature Measurements on p-Xylene with Methanol, Propan-1-ol, and Butan-1-ol at 95.1 kPa.* Journal of Chemical and Engineering Data, 1998. **43**(4): p. 555-557.

[A5.58] Jennings, D.W., R.J. Lee, and A.S. Teja, *Vapor-Liquid-Equilibria in the Carbon-Dioxide* + *Ethanol and Carbon-Dioxide* + *1-Butanol Systems*. Journal of Chemical and Engineering Data, 1991. **36**(3): p. 303-307.

[A5.59] Chang, C.M.J., Volume Expansion Coefficients and Activity-Coefficients of High-Pressure Carbon-Dioxide Dissolution in Organic Liquids at 298-K. Journal of Chemical Engineering of Japan, 1992. **25**(2): p. 164-170.

[A5.60] Chang, C.M.J., *The Solubility of Carbon-Dioxide in Organic-Solvents at Elevated Pressures*. Fluid Phase Equilibria, 1992. **74**: p. 235-242.

[A5.61] Ishihara, K., et al., *Vapor-Liquid Equilibrium for Carbon Dioxide plus 1-Butanol at High Pressure*. Journal of Chemical and Engineering Data, 1996. **41**(2): p. 324-325.

[A5.62] Hiaki, T., et al., *Vapor-Liquid Equilibria for Supercritical Carbon Dioxide plus Butanol Systems at 313.2 K.* Journal of Supercritical Fluids, 1998. **13**(1-3): p. 23-27.

[A5.63] Yeo, S.D., et al., *Critical Properties of Carbon Dioxide plus Methanol, plus Ethanol,*+1-*Propanol, and*+1-*Butanol.* Journal of Chemical and Engineering Data, 2000. **45**(5): p. 932-935.

[A5.64] Silva-Oliver, G. and L.A. Galicia-Luna, Vapor-Liquid Equilibria near Critical Point and Critical Points for the CO_2+1 -Butanol and CO_2+2 -Butanol Systems at Temperatures from 324 to 432 K. Fluid Phase Equilibria, 2001. **182**(1-2): p. 145-156.

[A5.65] Chen, H.I., H.Y. Chang, and P.H. Chen, *High-Pressure Phase Equilibria of Carbon Dioxide plus 1-Butanol, and Carbon Dioxide plus Water plus 1-Butanol Systems.* Journal of Chemical and Engineering Data, 2002. **47**(4): p. 776-780.

[A5.66] Secuianu, C., V. Feroiu, and D. Geana, *High-Pressure Vapor-Liquid Equilibria in the System Carbon Dioxide plus 1-Butanol at Temperatures from (293.15 to 324.15) K.* Journal of Chemical and Engineering Data, 2004. **49**(6): p. 1635-1638.

[A5.67] Ghaziaskar, H.S., A. Daneshfar, and M. Rezayat, *The Co-Solubility of 2-Ethylhexanoic Acid aAnd some Liquid Alcohols in Supercritical Carbon Dioxide*. Fluid Phase Equilibria, 2005. **238**(1): p. 106-111.

[A5.68] Elizalde-Solis, O., L.A. Galicia-Luna, and L.E. Camacho-Camacho, *High-Pressure Vapor-Liquid Equilibria for CO*₂ *plus Alkanol Systems and Densities of n-Dodecane and n-Tridecane*. Fluid Phase Equilibria, 2007. **259**(1): p. 23-32.

[A5.69] Wainwright, M.S., et al., *Solubility of Hydrogen in Alcohols and Esters*. Journal of Chemical and Engineering Data, 1987. **32**(1): p. 22-24.

[A5.70] d'Angelo, J.V.H. and A.Z. Francesconi, *Gas-Liquid Solubility of Hydrogen in n-Alcohols (* $l \le n \le 4$ *) at Pressures from 3.6 MPa to 10 MPa and Temperatures from 298.15 K to 525.15 K.* Journal of Chemical and Engineering Data, 2001. **46**(3): p. 671-674.

[A5.71] Short, I., A. Sahgal, and W. Hayduk, *Solubility of Ammonia and Hydrogen-Sulfide in Several Polar-Solvents*. Journal of Chemical and Engineering Data, 1983. **28**(1): p. 63-66.

[A5.72] Stockhardt, J.S. and C.M. Hull, *Vapor-Liquid Equilibria and Boiling-Point Composition Relations for Systems n-Butanol-Water and Isobutanol-Water*. Industrial and Engineering Chemistry, 1931. **23**: p. 1438-1440.

[A5.73] Ernst, R.C., E.E. Litkenhous, and J.W. Spanyer, *The Physical Properties or the Ternary System Acetone - n-Butyl Alcohol-Water*. Journal of Physical Chemistry, 1932. **36**(3): p. 842-854.

[A5.74] Butler, J.A.V., D.W. Thomson, and W.H. Maclennan, *The Free Energy of the Normal Aliphatic Alcoholsin Aqueous Solution - Part I The Partial Vapour Pressures of Aqueous Solutions of Methyl, n-Propyl, and n-Butyl Alcohols - Part II The Solubilities of some Normal Aliphatic Alcohols in Water - Part II The Theory of Binary Solutions, and its Application to Aqueous-Alcoholic Solutions.* Journal of the Chemical Society, 1933: p. 674-686.

[A5.75] Smith, T.E. and R.F. Bonner, *Vapor-Liquid Equilibrium Still for Partially Miscible Liquids*. Industrial and Engineering Chemistry, 1949. **41**(12): p. 2867-2871.

[A5.76] Ellis, S.R.M. and R.D. Garbett, *A New Equilibrium Still for the Study of Partially Miscible Systems*. Industrial and Engineering Chemistry, 1960. **52**(5): p. 385-388.

[A5.77] Orr, V. and J. Coates, *Versatile Vapor-Liquid Equilibrium Still*. Industrial and Engineering Chemistry, 1960. **52**(1): p. 27-30.

[A5.78] Kato, M., H. Konishi, and M. Hirata, New Apparatus for Isobaric Dew and Bubble Point Method - Methanol-Water, Ethyl Acetate-Ethanol, Water 1 Butanol, and Acetate-Water Systems. Journal of Chemical and Engineering Data, 1970. **15**(3): p. 435-&.

[A5.79] Newsham, D.M.T. and N. Vahdat, Prediction of Vapor-Liquid-Liquid Equilibria from Liquid-Liquid Equilibria .1. Experimental Results for Systems Methanol-Water-Normal-Butanol, Ethanol-Water-Normal-Butanol and Normal-Propanol-Water-Normal-Butanol. Chemical Engineering Journal and the Biochemical Engineering Journal, 1977. **13**(1): p. 27-31.

[A5.80] Ochi, K. and K. Kojima, A Measurement of Vapor-Liquid-Equilibria at Extreme Dilution. Journal of Chemical Engineering of Japan, 1987. **20**(1): p. 6-10.

[A5.81] Fischer, K. and J. Gmehling, *P-x and Gamma-Infinity Data for the Different Binary Butanol-Water Systems at 50-Degrees-C.* Journal of Chemical and Engineering Data, 1994. **39**(2): p. 309-315.

[A5.82] Iwakabe, K. and H. Kosuge, *Isobaric Vapor-Liquid-Liquid Equilibria with a newly Developed Still.* Fluid Phase Equilibria, 2001. **192**(1-2): p. 171-186.

[A5.83] Gu, F.Y., L.H. Wang, and Z.L. Wu, *Vapor-Liquid and Liquid-Liquid Equilibrium for Octane plus Maleic Anhydride System.* Journal of Chemical and Engineering Data, 2002. **47**(4): p. 643-647.

[A5.84] Lladosa, E., et al., *Phase Equilibrium for the Esterification Reaction of Acetic Acid plus Butan-1*ol at 101.3 kPa. Journal of Chemical and Engineering Data, 2008. **53**(1): p. 108-115. [A5.85] Hill, A.E. and W.M. Malisoff, *The Mutual Solubility of Liquids III The Mutual Solubility o Phenol and Water IV The Mutual Solubility of Normal Butyl Alcohol and Water*. Journal of the American Chemical Society, 1926. **48**(1): p. 918-927.

[A5.86] Jones, D.C., *The Systems n-Butyl- Alcohol-Water and N-Butyl Alcohol-Acetone-Water*. Journal of the Chemical Society, 1929: p. 799-813.

[A5.87] Muller, A.J., L.I. Pugsley, and J.B. Ferguson, *The System Normal Butyl Alcohol-Methyl Alcohol-Water*. Journal of Physical Chemistry, 1931. **35**(5): p. 1314-1327.

[A5.88] Reber, L.A., W.M. McNabb, and W.W. Lucasse, *The Effect of Salts on the Mutual Miscibility of Normal Butyl Alcohol and Water*. Journal of Physical Chemistry, 1942. **46**(4): p. 500-515.

[A5.89] Othmer, D.F., et al., *Liquid-Liquid Extraction Data - Systems used in Butadiene Manufacture from Butylene Glycol.* Industrial and Engineering Chemistry, 1945. **37**(9): p. 890-894.

[A5.90] Hansen, R.S., Y. Fu, and F.E. Bartell, *Multimolecular Adsorption from Binary Liquid Solutions*. Journal of Physical and Colloid Chemistry, 1949. **53**(6): p. 769-785.

[A5.91] Donahue, D.J. and F.E. Bartell, *The Boundary Tension at Water Organic Liquid Interfaces*. Journal of Physical Chemistry, 1952. **56**(4): p. 480-489.

[A5.92] Jones, J.H. and J.F. McCants, *Ternary Solubility Data - 1-Butanol-Methyl 1-Butyl Ketone-Water*, *1-Butyraldehyde-Ethyl Acetate-Water*, *1-Hexane-Methyl Ethyl Ketone-Water*. Industrial and Engineering Chemistry, 1954. **46**(9): p. 1956-1958.

[A5.93] Hayashi, M. and T. Sasaki, *Measurement of Solubilities of Sparingly Soluble Liquids in Water* and Aqueous Detergent Solution using Non-Ionic Surfactant. Bulletin of the Chemical Society of Japan, 1956. **29**(8): p. 857-859.

[A5.94] Kinoshita, K., H. Ishikawa, and K. Shinoda, *Solubility of Alcohols in Water Determined by the Surface Tension Measurements*. Bulletin of the Chemical Society of Japan, 1958. **31**(9): p. 1081-1082.

[A5.95] Meeussen, E. and P. Huyskens, *Etude De La Structure Du Butanol=N En Solution Par Les Coefficients De Partage.* Journal De Chimie Physique, 1966. **63**(6): p. 845-&.

[A5.96] Muralimo.S and P.B. Rao, *Ternary Liquid Equilibria of Water-Phosphoric Acid-1-Butanol Butyl Acetate or Methyl Ethyl Ketone Systems at 35 Degrees C.* Journal of Chemical and Engineering Data, 1967. **12**(4): p. 494-&.

[A5.97] Aoki, Y. and T. Moriyoshi, *Mutual Solubility of Normal-Butanol* + Water under High-Pressures. Journal of Chemical Thermodynamics, 1978. **10**(12): p. 1173-1179.

[A5.98] Bevia, F.R. and D.P. Rico, *Quaternary Liquid Liquid Equilibria - Experimental-Determination* and Correlation of Equilibrium Data .2. Systems Water Acetone-1-Propanol-1-Butanol and Water Acetone-1-Propanol-2-Butanone. Fluid Phase Equilibria, 1983. **10**(1): p. 95-114.

[A5.99] Marongiu, B., et al., *Thermodynamic Properties of Aqueous Non-Electrolyte Mixtures - Alkanols* + *Water-Systems*. Journal of Molecular Liquids, 1984. **28**(4): p. 229-247.

[A5.100] Ruiz, F., et al., *Temperature Influence on the Ternary-System 1-Butanol Butanone Water*. Journal of Chemical and Engineering Data, 1984. **29**(2): p. 143-146.

[A5.101] Stephenson, R. and J. Stuart, *Mutual Binary Solubilities - Water Alcohols and Water Esters*. Journal of Chemical and Engineering Data, 1986. **31**(1): p. 56-70.

[A5.102] Nakayama, T., et al., *High-Pressure Ternary Liquid Liquid Equilibria for the Systems of Water, Alcohol (1-Propanol, 1-Butanol and 1-Pentanol) and 1,1-Difluoroethane at 323.2-K.* Journal of Chemical Engineering of Japan, 1988. **21**(2): p. 129-134.

[A5.103] Letcher, T.M., J.D. Sewry, and D. Naran, *Phase-Equilibria for Mixtures of Ethylether* + *Water* + *an Alcohol at 25-Degrees-C*. Fluid Phase Equilibria, 1989. **49**: p. 187-193.

[A5.104] Ochi, K., M. Tada, and K. Kojima, *Measurement and Correlation of Liquid-Liquid Equilibria* up to Critical Solution Temperature. Fluid Phase Equilibria, 1990. **56**: p. 341-359.

[A5.105] Greve, A. and M.R. Kula, *Phase-Diagrams of new Aqueous Phase Systems composed of Aliphatic-Alcohols, Salts and Water.* Fluid Phase Equilibria, 1991. **62**(1-2): p. 53-63.

[A5.106] Letcher, T.M., S. Ravindran, and S.E. Radloff, *Liquid Liquid Equilibria for Mixtures of an* Alkanol + Methyl Tert-Butyl Ether + Water at 25-Degrees-C. Fluid Phase Equilibria, 1991. **69**: p. 251-260.

[A5.107] Letcher, T.M. and P.M. Siswana, *Liquid Liquid Equilibria for Mixtures of an Alkanol plus Water plus a Methyl-Substituted Benzene at 25-Degrees-C.* Fluid Phase Equilibria, 1992. **74**: p. 203-217.

[A5.108] Becker, P.J. and G.M. Schneider, (*Liquid plus Liquid) and (Liquid plus Liquid plus Gas) Phase-Equilibria in (an Alkan-1-ol plus Water) from (Butan-1-ol plus Water) to (Octadecan-1-ol plus Water) at Pressures ip to 200 MPa and Temperatures up to 650-K. Journal of Chemical Thermodynamics, 1993.* **25**(6): p. 795-800.

[A5.109] Sharma, S., et al., *Liquid-Liquid Equilibria for 2,3-Butanediol plus Water plus Organic-Solvents at 303.15-K.* Journal of Chemical and Engineering Data, 1994. **39**(4): p. 823-826.

[A5.110] Tan, T.C. and S. Aravinth, *Liquid-Liquid Equilibria of Water/Acetic Acid/1-Butanol System -Effects of Sodium (Potassium) Chloride and Correlations.* Fluid Phase Equilibria, 1999. **163**(2): p. 243-257.

[A5.111] Lintomen, L., et al., *Liquid-Liquid Equilibrium of the Water plus Citric Acid plus Short Chain Alcohol plus Tricaprylin System at 298.15 K.* Journal of Chemical and Engineering Data, 2001. **46**(3): p. 546-550.

[A5.112] Naicker, P.K., S.I. Sandler, and S. Reifsnyder, *Measurement of the Liquid-Liquid Equilibria for Mixtures of Water plus Sodium Hydroxide plus an Alkanol or Dimethyl Ether using Near-Infrared Spectroscopy*. Journal of Chemical and Engineering Data, 2002. **47**(2): p. 191-194.

[A5.113] Rehak, K., P. Vonka, and J. Dreiseitlova, *Revision of the Volumetric Method for Measurements of Liquid-Liquid Equilibria in Binary Systems*. Fluid Phase Equilibria, 2005. **230**(1-2): p. 109-120.

[A5.114] Chen, J.-T. and Y.-M. Lin, *Liquid-Liquid Equilibria of Water+1-Butanol+Methyl Methacrylate* or Butyl Methacrylate or Isobutyl Methacrylate at 288.15 K and 318.15 K. Fluid Phase Equilibria, 2007. **259**(2): p. 189-194.

[A5.115] Hill, W.D. and M. Vanwinkle, *Vapor-Liquid Equilibria in Methanol Binary Systems - Methanol-Propanol, Methanol-Butanol, and Methanol-Pentanol.* Industrial and Engineering Chemistry, 1952. **44**(1): p. 205-208.

[A5.116] Kay, W.B. and W.E. Donham, *Liquid-Vapour Equilibria in the Iso-Butanol-Normal-Butanol, Methanol-Normal-Butanol and Diethyl Ether-Normal-Butanol Systems.* Chemical Engineering Science, 1955. **4**(1): p. 1-16.

[A5.117] Polak, J., et al., *Molar Excess Enthalpies, Volumes, and Gibbs Free Energies of Methanol-Isomeric Butanol Systems at 25 Degrees C.* Canadian Journal of Chemistry, 1970. **48**(16): p. 2457-&.

[A5.118] Arce, A., et al., *Phase Equilibria Involved in Extractive Distillation of 2-Methoxy-2-Methylpropane plus Methanol using 1-Butanol as Entrainer*. Fluid Phase Equilibria, 2000. **171**(1-2): p. 207-218.

[A5.119] Brunjes, A.S. and M.J.P. Bogart, Vapor-Liquid Equilibria for Commercially Important Systems of Organic Solvents - The Binary Systems Ethanol-n-Butanol, Acetone-Water and Isopropanol-Water. Industrial and Engineering Chemistry, 1943. **35**: p. 255-260.

[A5.120] Hellwig, L.R. and M. Vanwinkle, *Vapor-Liquid Equilibria for Ethyl Alcohol Binary Systems*. Industrial and Engineering Chemistry, 1953. **45**(3): p. 624-629.

[A5.121] Arce, A., E. Rodil, and A. Soto, *Extractive Distillation of 2-Methoxy-2-Methylpropane plus Ethanol using 1-Butanol as Entrainer: Equilibria and Simulation*. Canadian Journal of Chemical Engineering, 1999. **77**(6): p. 1135-1140.

[A5.122] Wang, C.M., et al., *Isothermal and Isobaric Vapor plus Liquid Equilibria of N,N-Dimethylfonmamide plus n-Propanol plus n-Butanol.* Fluid Phase Equilibria, 2001. **189**(1-2): p. 119-127.

[A5.123] Zhu, L.H., et al., *Isothermal and Isobaric (Vapour plus Liquid) Equilibria of (N,N-Dimethylformamide+2-Propanol+1-Butanol)*. Journal of Chemical Thermodynamics, 2001. **33**(11): p. 1535-1543.

APPENDIX A.6. BINARY SYSTEMS CONTAINING N-PENTANOL

Table A.6: Sources of vapour-liquid and liquid-liquid equilibria data for binary systemswith n-pentanol

Components	References	Data rejected	Temperature range [K]	Pressure range [MPa]
<i>n</i> -Pentane	[A6.1]		303	0.0004 - 0.08
<i>n</i> -Hexane	[A6.1], [A6.2], [A6.3], [A6.4]		298 - 343	0.0003 - 0.1
<i>n</i> -Heptane	[A6.5], [A6.6], [A6.7], [A6.8]		313 - 417	0.0009 - 0.1
<i>n</i> -Nonane	[A6.9]		410 - 424	0.1
Cyclohexane	[A6.10], [A6.4]		315 - 436	0.03 - 0.04
Ethylene	[A6.11]		343 - 373	2.5 – 16
Benzene	[A6.12]		313	0.0009 - 0.03
Toluene	[A6.13]		303 -390	0.0006 - 0.1
Ethylbenzene	[A6.14]		397 - 407	0.1
<i>p</i> -Xylene	[A6.15]		404 - 412	0.1
Carbon dioxide	[A6.16], [A6.17], [A6.18]		283 - 427	2 – 19
Water	[A6.19], [A6.20], [A6.21], [A6.22], [A6.23], [A6.24], [A6.25], [A6.26], [A6.27], [A6.28], [A6.29], [A6.30], [A6.31], [A6.32], [A6.33], [A6.34], [A6.35], [A6.36], [A6.37], [A6.38], [A6.39], [A6.40]	[A6.19]	273 - 463	0.1 – 90
Methanol	[A6.41], [A6.42], [A6.43]		313 - 410	0.0009 - 0.1

Appendix A.6. Binary Systems Containing n-Pentanol

Table A.6: Sources of vapour-liquid and liquid-liquid equilibria data for binary systems with n-pentanol

Components	References	Data rejected	Temperature range [K]	Pressure range [MPa]
Ethanol	[A6.44], [A6.5]		334 - 417	0.05 - 0.15
n-Propanol	[A6.45], [A6.46], [A6.47]		313 - 411	0.0009 - 0.1
<i>i</i> -Propanol	[A6.45]		313	0.0009 - 0.01

REFERENCES

[A6.1] Ronc, M. and G.R. Ratcliff, *Measurement of Vapor-Liquid-Equilibria using a Semi-Continuous Total Pressure Static Equilibrium Still*. Canadian Journal of Chemical Engineering, 1976. **54**(4): p. 326-332.

[A6.2] Byer, S.M., R.E. Gibbs, and H.C. Vanness, *Vapor-Liquid Equilibrium .2. Correlations from P-x Data for 15 Systems*. AIChE Journal, 1973. **19**(2): p. 245-251.

[A6.3] Sayegh, S.G. and G.A. Ratcliff, *Excess Gibbs Energies of Binary-Systems of Isopentanol and Normal-Pentanol with Hexane Isomers at 25 Degreesc - Measurement and Prediction by Analytical Group Solution Model.* Journal of Chemical and Engineering Data, 1976. **21**(1): p. 71-74.

[A6.4] Ovejero, G., et al., Isobaric Vapor-Liquid Equilibrium for the Binary Systems 1-Pentanol plus Cyclohexane and 1-Pentanol plus n-Hexane at Low Alcohol Compositions. Journal of Chemical and Engineering Data, 2007. **52**(5): p. 1984-1987.

[A6.5] Tai, T.B., R.S. Ramalho, and Kaliagui.S, *Application of Wilsons Equation to Determination of Vapor-Liquid Equilibrium Data and Heats of Mixing for Non-Ideal Solutions*. Canadian Journal of Chemical Engineering, 1972. **50**(6): p. 771-776.

[A6.6] Machova, I., J. Linek, and I. Wichterle, *Vapor-Liquid-Equilibria in the Heptane-1-Pentanol and Heptane-3-Methyl-1-Butanol Systems at 75-Degrees-C, 85-Degrees-C and 95-Degrees-C.* Fluid Phase Equilibria, 1988. **41**(3): p. 257-267.

[A6.7] Zielkiewicz, J., (Vapor plus Liquid) Equilibria in (Heptane plus Propan-2-ol or Butan-1-ol or 2-Methylpropan-1-ol or 2-Methylpropan-2-ol or Pentan-1-ol) at the Temperature 313.15-K. Journal of Chemical Thermodynamics, 1994. **26**(9): p. 919-923.

[A6.8] Rhodes, J.M., V.R. Bhethanabotla, and S.W. Campbell, *Total Vapor Pressure Measurements for Heptane plus 1-Pentanol, plus 2-Pentanol, plus 3-Pentanol, plus 2-Methyl-1-Butanol, plus 2-Methyl-2-Butanol, plus 3-Methyl-1-Butanol, and plus 3-Methyl-2-Butanol at 313.15 K.* Journal of Chemical and Engineering Data, 1997. **42**(4): p. 731-734.

[A6.9] Kirss, H., M. Kuus, and E. Siimer, *Isobaric Vapor-Liquid Equilibria of the Ternary System Dibutyl Ether+1-Pentanol plus Nonane*. Journal of Chemical and Engineering Data, 2006. **51**(5): p. 1887-1891.

[A6.10] Minh, D.C. and M. Ruel, *Total Pressure Method - Binary-Systems Cyclohexane-n-Pentanol, Cyclohexane-n-Heptanol, and Cyclohexane-n-Octanol.* Journal of Chemical and Engineering Data, 1973. **18**(1): p. 41-44.

[A6.11] Staby, A. and J.M. Mollerup, *Measurement of Solubilities of 1-Pentanol in Supercritical Ethene*. J. Supercrit. Fluids, 1991. **4**(4): p. 233-237.

[A6.12] Rhodes, J.M., et al., *Total Pressure Measurements for Benzene with 1-Propanol, 2-Propanol, 1-Pentanol, 3-Pentanol, and 2-Methyl-2-Butanol at 313.15 K.* Fluid Phase Equilibria, 2001. **179**(1-2): p. 217-229.

[A6.13] Sadler, L.Y., D.W. Luff, and M.D. McKinley, *Vapor-Liquid Equilibrium for System Toluene-n Amyl Alcohol.* Journal of Chemical and Engineering Data, 1971. **16**(4): p. 446-&.

[A6.14] Prasad, T.E.V., et al., Bubble Temperature Measurements on Seven Binary Mixtures formed by Ethylbenzene at 94.7 kPa. Journal of Chemical Thermodynamics, 2005. **37**(8): p. 758-761.

[A6.15] Gallant, R.W., *Physical Properties Of Hydrocarbons .15. C5-C8 Alkanes.* Hydrocarbon Processing, 1967. **46**(7): p. 121-&.

[A6.16] Jennings, D.W., et al., *Vapor-Liquid-Equilibria for Carbon-Dioxide plus 1-Pentanol.* Journal of Chemical and Engineering Data, 1992. **37**(3): p. 337-338.

[A6.17] Staby, A. and J. Mollerup, *Measurement of Mutual Solubilities of 1-Pentanol and Supercritical Carbon-Dioxide*. Journal of Supercritical Fluids, 1993. **6**(1): p. 15-19.

[A6.18] Silva-Oliver, G., L.A. Galicia-Luna, and S.I. Sandler, *Vapor-liquid Equilibria and Critical Points* for the Carbon Dioxide+1-Pentanol and Carbon Dioxide+2-Pentanol Systems at Temperatures from 332 to 432 K. Fluid Phase Equilibria, 2002. **200**(1): p. 161-172.

[A6.19] Marshall, A., *The Vapour Pressures of Binary Mixtures. Part 1. The Possible Types of Vapour Pressure Curves.* Journal of the Chemical Society, 1906. **89**: p. 1350-1386.

[A6.20] Ginnings, P.M. and R. Webb, *Aqueous Solubilities of some Isomeric Hexanols*. Journal of the American Chemical Society, 1938. **60**: p. 1388-1389.

[A6.21] Laddha, G.S. and J.M. Smith, *The Systems - Glycol-Normal-Amyl Alcohol Water and Glycol-Normal-Hexyl Alcohol Water*. Industrial and Engineering Chemistry, 1948. **40**(3): p. 494-496.

[A6.22] Hansen, R.S., Y. Fu, and F.E. Bartell, *Multimolecular Adsorption from Binary Liquid Solutions*. Journal of Physical and Colloid Chemistry, 1949. **53**(6): p. 769-785.

[A6.23] Donahue, D.J. and F.E. Bartell, *The Boundary Tension at Water Organic Liquid Interfaces*. Journal of Physical Chemistry, 1952. **56**(4): p. 480-489.

[A6.24] Crittenden, E.D. and A.N. Hixson, *Extraction of Hydrogen Chloride from Aqueous Solutions*. Industrial and Engineering Chemistry, 1954. **46**(2): p. 265-274.

[A6.25] Hyde, A.J., D.M. Langbridge, and A.S.C. Lawrence, *Soap* + *Water* + *Amphiphile Systems*. Discussions of the Faraday Society, 1954(18): p. 239-&.

[A6.26] Kinoshita, K., H. Ishikawa, and K. Shinoda, *Solubility of Alcohols in Water determined by the Surface Tension Measurements*. Bulletin of the Chemical Society of Japan, 1958. **31**(9): p. 1081-1082.

[A6.27] Ratouis, M. and M. Dode, Activites Thermodynamiques d'Alcools Aliphatiques dans l'Eau et Le Liquide de Ringer .I. Alcools Aliphatiques Peu Solubles dans l'Eau. Bulletin De La Societe Chimique De France, 1965(11): p. 3318-&.

[A6.28] Marongiu, B., et al., *Thermodynamic Properties of Aqueous Non-Electrolyte Mixtures - Alkanols* + *Water-Systems*. Journal of Molecular Liquids, 1984. **28**(4): p. 229-247.

[A6.29] Stephenson, R., J. Stuart, and M. Tabak, *Mutual Solubility of Water and Aliphatic-Alcohols*. Journal of Chemical and Engineering Data, 1984. **29**(3): p. 287-290.

[A6.30] Nakayama, T., et al., *High-Pressure Ternary Liquid Liquid Equilibria for the Systems of Water, Alcohol (1-Propanol, 1-Butanol and 1-Pentanol) and 1,1-Difluoroethane at 323.2-K.* Journal of Chemical Engineering of Japan, 1988. **21**(2): p. 129-134.

[A6.31] Duarte, M.M.L., et al., *Equilibrium Diagrams at 19-Degrees-C of Water Malic Acid 2-Methyl-1-Propanol, Water Malic Acid-1-Pentanol, and Water Malic Acid 3-Methyl-1-Butanol Ternary-Systems.* Journal of Chemical and Engineering Data, 1989. **34**(1): p. 43-45.

[A6.32] Faizal, M., et al., *Equilibrium Diagrams at 25-Degrees-C of Water Oxalic-Acid 2-Methyl-1-Propanol, Water Oxalic-Acid 1-Pentanol, and Water Oxalic-Acid 3-Methyl-1-Butanol Ternary-Systems.* Journal of Chemical and Engineering Data, 1990. **35**(3): p. 352-354.

[A6.33] Sayar, A.A., *Liquid Liquid Equilibria of some Water* + 2-*Propanol* + *Solvent Ternaries*. Journal of Chemical and Engineering Data, 1991. **36**(1): p. 61-65.

[A6.34] Becker, P.J. and G.M. Schneider, (*Liquid plus Liquid) and (Liquid plus Liquid plus Gas) Phase-Equilibria in (an Alkan-1-ol plus Water) from (Butan-1-ol plus Water) to (Octadecan-1-ol plus Water) at Pressures up to 200 MPa and Temperatures up to 650-K. Journal of Chemical Thermodynamics, 1993.* **25**(6): p. 795-800.

[A6.35] Barnes, N., M.G. deDoz, and H.N. Solimo, *Aqueous Phase Diagrams containing Oxalic Acid at 303.15 K.* Fluid Phase Equilibria, 1997. **134**(1-2): p. 201-211.

[A6.36] Fernandez-Torres, M.J., et al., *The Influence of the Temperature on the Liquid-Liquid Equilibrium of the Ternary System 1-Pentanol-Ethanol-Water*. Fluid Phase Equilibria, 1999. **164**(2): p. 267-273.

[A6.37] Pai, Y.H. and L.J. Chen, Liquid-Liquid Equilibria of Two Binary Systems: Water plus 1-Pentanol and Water plus 2-Methyl-2-Butanol and Two Ternary Systems: Water plus 1-Pentanol plus 2-Butyloxyethanol and Water plus 2-Methyl-2-Butanol plus 2-Butyloxyethanol. Fluid Phase Equilibria, 1999. **155**(1): p. 95-105.

[A6.38] Naicker, P.K., S.I. Sandler, and S. Reifsnyder, *Measurement of the Liquid-Liquid Equilibria for Mixtures of Water plus Sodium Hydroxide plus an Alkanol or Dimethyl Ether using Near-Infrared Spectroscopy*. Journal of Chemical and Engineering Data, 2002. **47**(2): p. 191-194.

[A6.39] Resa, J.M., et al., *Liquid-Liquid Equilibrium Diagrams of Ethanol plus Water plus (Ethyl Acetate or 1-Pentanol) at Several Temperatures*. Journal of Chemical and Engineering Data, 2006. **51**(4): p. 1300-1305.

[A6.40] Fernandez, M.J., et al., *Influence of the Temperature on the Liquid-Liquid Equilibrium of the Ternary System 1-Pentanol plus 1-Propanol plus Water.* Journal of Chemical and Engineering Data, 2000. **45**(6): p. 1053-1054.

[A6.41] Hill, W.D. and M. Vanwinkle, *Vapor-Liquid Equilibria in Methanol Binary Systems - Methanol-Propanol, Methanol-Butanol, and Methanol-Pentanol.* Industrial and Engineering Chemistry, 1952. **44**(1): p. 205-208.

[A6.42] Wisniak, J. and A. Tamir, Association Effects in the Methanol-1-Pentanol System. Journal of Chemical and Engineering Data, 1988. **33**(4): p. 432-434.

[A6.43] Barton, D.P., V.R. Bhethanabotla, and S.W. Campbell, *Binary Total Pressure Measurements for Methanol with 1-Pentanol, 2-Pentanol, 3-Pentanol, 2-Methyl-1-Butanol, 2-Methyl-2-Butanol, 3-Methyl-1-Butanol, and 3-Methyl-2-Butanol at 313.15 K.* Journal of Chemical and Engineering Data, 1996. **41**(5): p. 1138-1140.

[A6.44] Hellwig, L.R. and M. Vanwinkle, *Vapor-Liquid Equilibria for Ethyl Alcohol Binary Systems*. Industrial and Engineering Chemistry, 1953. **45**(3): p. 624-629.

[A6.45] Mara, K., V.R. Bhethanabotla, and S.W. Campbell, *Total Pressure Measurements for 1-Propanol plus 1-Pentanol, 1-Propanol plus 2-Pentanol, 2-Propanol plus 1-Pentanol, and 2-Propanol plus 2-Pentanol at 313.15 K.* Fluid Phase Equilibria, 1997. **127**(1-2): p. 147-153.

[A6.46] Asensi, J.C., et al., Isobaric Vapour-Liquid Equilibria Data for the Binary System 1-Propanol+1-Pentanol and Isobaric Vapour-Liquid-Liquid Equilibria Data for the Ternary System Water+1-Propanol+1-Pentanol at 101.3 kPa. Fluid Phase Equilibria, 2002. **200**(2): p. 287-293.

[A6.47] Lladosa, E., et al., Vapor-Liquid Equilibria in the Ternary System Dipropyl Ether plus 1-Propanol plus 1-Pentanol and the Binary Systems Dipropyl Ether plus 1-Pentanol, 1-Propanol plus 1-Pentanol at 101.3 kPa. Fluid Phase Equilibria, 2006. **247**(1-2): p. 175-181.

APPENDIX A.7. BINARY SYSTEMS CONTAINING N-HEXANOL

Components	References	Data rejected	Temperature range [K]	Pressure range [MPa]
<i>n</i> -Hexane	[A7.1], [A7.2], [A7.3]		293 - 422	6.10 ⁻⁵ – 0.1
<i>n</i> -Heptane	[A7.1]		372 - 428	0.1
<i>p</i> -xylene	[A7.4]		411 - 429	0.1
Carbon dioxide	[A7.5], [A7.6], [A7.7], [A7.5]	[A7.5]	218 - 433	0.5 – 20
Water	[A7.8], [A7.9], [A7.10], [A7.11], [A7.12], [A7.13], [A7.14], [A7.15], [A7.16], [A7.17], [A7.18], [A7.19], [A7.20], [A7.21], [A7.22], [A7.23], [A7.24]		273 - 493	0.1

Table A.7: Sources of vapour-liquid and liquid-liquid equilibria data for binary systems with n-hexanol

REFERENCES

[A7.1] Rao, P.R., Chiranji.C, and C.J. Dasarao, *Vapour-Liquid Equilibria Systems - Hexane-Hexylalcohol and Heptane-Hexylalcohol.* Journal of Applied Chemistry, 1968. **18**(6): p. 166-+.

[A7.2] Wieczorek, S.A. and J. Stecki, *Vapor-Pressures and Thermodynamic Properties of Hexan-1-ol* + *Normal-Hexane between 298.230 and 342.824 K.* Journal of Chemical Thermodynamics, 1978. **10**(2): p. 177-186.

[A7.3] Wolff, H. and A. Shadiakhy, *The Vapor-Pressure Behavior and Association of Mixtures of 1-Hexanol and Normal-Hexane between 293-K and 373-K*. Fluid Phase Equilibria, 1981. **7**(3-4): p. 309-325.

[A7.4] Gallant, R.W., *Physical Properties Of Hydrocarbons .15. C5-C8 Alkanes.* Hydrocarbon Processing, 1967. **46**(7): p. 121-&.

[A7.5] Lam, D.H., A. Jangkamolkulchai, and K.D. Luks, *Liquid Liquid Vapor-Phase Equilibrium Behavior of certain Binary Carbon Dioxide+n-Alkanol Mixtures.* Fluid Phase Equilibria, 1990. **60**(1-2): p. 131-141.

[A7.6] Elizalde-Solis, O., et al., *Vapor-Liquid Equilibria and Critical Points of the CO*₂+1-Hexanol and CO_2 +1-Heptanol Systems. Fluid Phase Equilibria, 2003. **210**(2): p. 215-227.

[A7.7] Seredynska, D., et al., *High-Pressure Vapor-Liquid Equilibria for CO*₂ plus Hexanal at (323.15, 353.15, and 383.15) K. Journal of Chemical and Engineering Data, 2007. **52**(6): p. 2284-2287.

[A7.8] Ochi, K. and K. Kojima, *A Measurement of Vapor-Liquid-Equilibria at Extreme Dilution*. Journal of Chemical Engineering of Japan, 1987. **20**(1): p. 6-10.

[A7.9] Laddha, G.S. and J.M. Smith, *The Systems - Glycol-Normal-Amyl Alcohol Water and Glycol-Normal-Hexyl Alcohol Water*. Industrial and Engineering Chemistry, 1948. **40**(3): p. 494-496.

[A7.10] Donahue, D.J. and F.E. Bartell, *The Boundary Tension at Water Organic Liquid Interfaces*. Journal of Physical Chemistry, 1952. **56**(4): p. 480-489.

[A7.11] Crittenden, E.D. and A.N. Hixson, *Extraction of Hydrogen Chloride from Aqueous Solutions*. Industrial and Engineering Chemistry, 1954. **46**(2): p. 265-274.

[A7.12] Kinoshita, K., H. Ishikawa, and K. Shinoda, *Solubility of Alcohols in Water determined by the Surface Tension Measurements*. Bulletin of the Chemical Society of Japan, 1958. **31**(9): p. 1081-1082.

[A7.13] Ratouis, M. and M. Dode, Activites Thermodynamiques d'Alcools Aliphatiques dans l'Eau et le Liquide de Ringer .I. Alcools Aliphatiques peu Solubles dans l'Eau. Bulletin De La Societe Chimique De France, 1965(11): p. 3318-&.

[A7.14] Scher, J. and D.W. Rogers, *Ternary Phase Diagrams for Systems Pyridine, Water, and some C6 Hydrocarbons.* Journal of Chemical and Engineering Data, 1972. **17**(2): p. 226-&.

[A7.15] Hill, D.J.T. and L.R. White, *Enthalpies of Solution of Hexan-1-ol and Heptan-1-ol in Water*. Australian Journal of Chemistry, 1974. **27**(9): p. 1905-1916.

[A7.16] Stephenson, R., J. Stuart, and M. Tabak, *Mutual Solubility of Water and Aliphatic-Alcohols*. Journal of Chemical and Engineering Data, 1984. **29**(3): p. 287-290.

[A7.17] Marco, J.M., M.I. Galan, and J. Costa, *Liquid Liquid Equilibria for the Quaternary System Water Phosphoric-Acid 1-Hexanol Cyclohexanone at 25-Degrees-C.* Journal of Chemical and Engineering Data, 1988. **33**(2): p. 211-214.

[A7.18] Fahim, M.A., S.A. AlMuhtaseb, and I.M. AlNashef, *Liquid-Liquid Equilibria of the Ternary System Water plus Acetic Acid plus 1-Hexanol.* Journal of Chemical and Engineering Data, 1997. **42**(1): p. 183-186.

[A7.19] Lin, H.M., et al., *Liquid-Liquid Equilibria for Ternary Mixtures of Water plus Ethanol with 1-Hexanol, Butyl Propionate, or Ethyl Caproate.* Journal of Chemical and Engineering Data, 2003. **48**(3): p. 587-590.

[A7.20] Senol, A., Phase Equilibria for Ternary Liquid Systems of (Water plus Carboxylic Acid or Alcohol plus 1-Hexanol) at T=293.15 K: Modelling Considerations. Journal of Chemical Thermodynamics, 2004. **36**(11): p. 1007-1014.

[A7.21] Senol, A., *Liquid-Liquid Equilibria for the Ternary Systems of (Water plus Tetrahydrofuran plus Polar Solvent) at 298.15 K.* Journal of Chemical and Engineering Data, 2004. **49**(6): p. 1827-1832.

[A7.22] Ashour, I., Liquid-Liquid Equilibrium of MTBE plus Ethanol plus Water and MTBE plus 1-Hexanol plus Water over the Temperature Range of 288.15 to 308.15 K. Journal of Chemical and Engineering Data, 2005. **50**(1): p. 113-118.

[A7.23] Schmitt, M. and H. Hasse, *Phase Equilibria for Hexyl Acetate Reactive Distillation*. Journal of Chemical and Engineering Data, 2005. **50**(5): p. 1677-1683.

[A7.24] Chen, J.-T. and M.-C. Chen, Liquid-Liquid Equilibria for the Quaternary Systems of Water plus N-Methyl-2-Pyrrolidone plus 1-Hexanol plus NaCl, plus KCl, or plus KAc. Journal of Chemical and Engineering Data, 2008. **53**(1): p. 217-222.

APPENDIX A.8. BINARY SYSTEMS CONTAINING N-HEPTANOL

Table A.8: Sources of vapour-liquid and liquid-liquid equilibria data for binary systemswith n-heptanol

Components	References	Temperature range [K]	Pressure range [MPa]	
Methane	[A8.1]	298	0.1	
Ethane	[A8.1]	298	0.1	
<i>n</i> -Decane	[A8.2]	342 - 439	0.003 - 0.1	
Toluene	[A8.3]	384 - 447	0.1	
Cyclohexane	[A8.4]	318 – 476	0.03 – 0.4	
Ethylene	[A8.1]	298	0.1	
Carbon dioxide	[A8.5]	375 - 432	4.0 – 21	
Water	[A8.6], [A8.7], [A8.8], [A8.9], [A8.10], [A8.11]	273 - 363	0.1	

REFERENCES

[A8.1] Boyer, F.L. and L.J. Bircher, *The Solubility of Nitrogen, Argon, Methane, Ethylene and Ethane in Normal Primary Alcohols.* Journal of Physical Chemistry, 1960. **64**(9): p. 1330-1331.

[A8.2] Cova, D.R. and R.K. Rains, *Vapor-Liquid-Equilibria in Hydrocarbon-Alcohol Systems Decane-1-Heptanol and Decane-2-Methyl-1-Hexanol.* Journal of Chemical and Engineering Data, 1974. **19**(3): p. 251-253.

[A8.3] Khanna, A., Mukherje.A, and Mukhopad.M, *Isobaric Vapor-Liquid-Equilibria of Hydrocarbon-Alcohol Systems*. Indian Journal of Technology, 1974. **12**(6): p. 239-242.

[A8.4] Minh, D.C. and M. Ruel, *Total Pressure Method - Binary-Systems Cyclohexane-n-Pentanol, Cyclohexane-n-Heptanol, and Cyclohexane-n-Octanol.* Journal of Chemical and Engineering Data, 1973. **18**(1): p. 41-44.

[A8.5] Elizalde-Solis, O., et al., *Vapor-Liquid Equilibria and Critical Points of the CO*₂+1-Hexanol and CO_2 +1-Heptanol Systems. Fluid Phase Equilibria, 2003. **210**(2): p. 215-227.

[A8.6] Donahue, D.J. and F.E. Bartell, *The Boundary Tension at Water Organic Liquid Interfaces*. Journal of Physical Chemistry, 1952. **56**(4): p. 480-489.

[A8.7] Kinoshita, K., H. Ishikawa, and K. Shinoda, *Solubility of Alcohols in Water determined by the Surface Tension Measurements*. Bulletin of the Chemical Society of Japan, 1958. **31**(9): p. 1081-1082.

[A8.8] Ratouis, M. and M. Dode, Activites Thermodynamiques d'Alcools Aliphatiques dans l'Eau et le Liquide de Ringer .I. Alcools Aliphatiques peu Solubles dans l'Eau. Bulletin De La Societe Chimique De France, 1965(11): p. 3318-&.

[A8.9] Hill, D.J.T. and L.R. White, *Enthalpies of Solution of Hexan-1-ol and Heptan-1-ol in Water*. Australian Journal of Chemistry, 1974. **27**(9): p. 1905-1916.

[A8.10] Stephenson, R., J. Stuart, and M. Tabak, *Mutual Solubility of Water and Aliphatic-Alcohols*. Journal of Chemical and Engineering Data, 1984. **29**(3): p. 287-290.

[A8.11] Darwish, N.A., et al., *Liquid-Liquid Equilibrium for the System Water plus Acetic Acid+1-Heptanol at 278.1, 293.1, 303.1 and 313.1 K.* Fluid Phase Equilibria, 2002. **200**(2): p. 277-285.

APPENDIX A.9. BINARY SYSTEMS CONTAINING N-OCTANOL

Table A.9: Sources of vapour-liquid and liquid-liquid equilibria data for binary systems
with n-octanol

Components	References	Data rejected	Temperature range [K]	Pressure range [MPa]
Ethane	[A9.1], [A9.2]		289 - 338	2 – 11
<i>n</i> -Hexane	[A9.3]		313	0.009 - 0.04
<i>n</i> -Heptane	[A9.4]		293	5.10-4 - 0.005
<i>n</i> -Octane	[A9.5]		373 - 383	0.003 - 0.06
<i>n</i> -Decane	[A9.6]		243 - 383	0.003 - 0.1
Cyclohexane	[A9.7]		321 - 485	0.03 - 0.4
Ethylene	[A9.2]		318 - 338	3 – 18
Carbon dioxide	[A9.2], [A9.8], [A9.9], [A9.10], [A9.11]	[A9.2], [A9.8]	250 - 453	1 – 19
Nitrogen	[A9.12], [A9.13]		273 – 453	1 – 10
Hydrogen	[A9.12], [A9.14]		273 - 318	0.7 - 8.5
Water	[A9.15], [A9.16], [A9.17], [A9.18], [A9.19], [A9.20], [A9.21], [A9.22], [A9.23], [A9.24], [A9.25]		283 - 559	0.1 – 10
Methanol	[A9.26]		338 - 468	0.1
Ethanol	[A9.26]		352 - 468	0.1
<i>n</i> -Hexanol	[A9.27]		356 - 391	0.004 - 0.01

REFERENCES

[A9.1] Lam, D.H., A. Jangkamolkulchai, and K.D. Luks, *Liquid Liquid Vapor-Phase Equilibrium Behavior of certain Binary Ethane* + *n*-Alkanol Mixtures. Fluid Phase Equilibria, 1990. **59**(3): p. 263-277. [A9.2] Weng, W.L. and M.J. Lee, *Phase-Equilibrium Measurements for the Binary-Mixtures of 1-Octanol plus CO*₂, C_2H_6 and C_2H_4 . Fluid Phase Equilibria, 1992. **73**(1-2): p. 117-127.

[A9.3] Heintz, A., E. Dolch, and R.N. Lichtenthaler, *New Experimental VLE-Data for Alkanol Alkane Mixtures and their Description by an Extended Real Association (ERAS) Model.* Fluid Phase Equilibria, 1986. **27**: p. 61-79.

[A9.4] Geiseler, G., et al., *Thermodynamic Studies of Mixed Systems of Position-Isomeric n-Alkane Derivatives that contain Hydroxy Groups and n-Heptane.* Zeitschrift Fur Physikalische Chemie-Frankfurt, 1967. **56**(5-6): p. 288-&.

[A9.5] Plesnar, Z., P. Gierycz, and A. Bylicki, *Vapor Liquid Equilibrium and Solid Liquid Equilibrium in the System formed by 1-Octanol and Normal-Octane*. Thermochimica Acta, 1988. **128**: p. 93-98.

[A9.6] Plesnar, Z., et al., Vapor Liquid Equilibrium and Solid Solid Equilibrium in the System formed by Octan-1-ol and n-Decane - Measurement and Calculation. Thermochimica Acta, 1989. **150**(1): p. 101-109.

[A9.7] Minh, D.C. and M. Ruel, *Total Pressure Method - Binary-Systems Cyclohexane-n-Pentanol, Cyclohexane-n-Heptanol, and Cyclohexane-n-Octanol.* Journal of Chemical and Engineering Data, 1973. **18**(1): p. 41-44.

[A9.8] Lam, D.H., A. Jangkamolkulchai, and K.D. Luks, *Liquid Liquid Vapor-Phase Equilibrium Behavior of certain Binary Carbon Dioxide+n-Alkanol Mixtures*. Fluid Phase Equilibria, 1990. **60**(1-2): p. 131-141.

[A9.9] Lee, M.J. and J.T. Chen, *Vapor-Liquid-Equilibrium for Carbon-Dioxide Alcohol Systems*. Fluid Phase Equilibria, 1994. **92**: p. 215-231.

[A9.10] Weng, W.L., J.T. Chen, and M.J. Lee, *High-Pressure Vapor-Liquid-Equilibria for Mixtures containing a Supercritical-Fluid.* Industrial & Engineering Chemistry Research, 1994. **33**(8): p. 1955-1961.

[A9.11] Feng, L.C., et al., *Vapor-Liquid Equilibria of Carbon Dioxide with Ethyl Benzoate, Diethyl Succinate and Isoamyl Acetate Binary Mixtures at Elevated Pressures.* Journal of Supercritical Fluids, 2001. **21**(2): p. 111-121.

[A9.12] Lu, X.Y., Z.L. Wu, and Y.J. Hou, *Solubilities of N-2, H-2, Ar in 1-Octanol at High-Pressure*. Fluid Phase Equilibria, 1994. **92**: p. 139-148.

[A9.13] Weng, W.L. and M.J. Lee, *Vapor-Liquid Equilibria for Nitrogen with 2-Methyl-1-Pentanol, 1-Octanol, or 1-Decanol Binary Systems.* Fluid Phase Equilibria, 1996. **122**(1-2): p. 243-253.

[A9.14] Kim, K.J., et al., *Solubility of Hydrogen in Octane, 1-Octanol, and Squalane*. Journal of Chemical and Engineering Data, 1997. **42**(1): p. 214-215.

[A9.15] Sobotka, H. and D. Glick, *Lipolytic Enzymes I. Studies on the Mechanism of Lipolytic Enzyme Actions*. Journal of Biological Chemistry, 1934. **105**(1): p. 199-219.

[A9.16] McBain, J.W. and P.H. Richards, *Solubilization of Insoluble Organic Liquids by Detergents*. Industrial and Engineering Chemistry, 1946. **38**(6): p. 642-646.

[A9.17] Crittenden, E.D. and A.N. Hixson, *Extraction of Hydrogen Chloride from Aqueous Solutions*. Industrial and Engineering Chemistry, 1954. **46**(2): p. 265-274.

[A9.18] Kinoshita, K., H. Ishikawa, and K. Shinoda, *Solubility of Alcohols in Water determined by the Surface Tension Measurements*. Bulletin of the Chemical Society of Japan, 1958. **31**(9): p. 1081-1082.

[A9.19] Janado, M., et al., *Peculiar Effects of Alkali Thiocyanates on the Activity-Coefficients of Aromatic-Hydrocarbons in Water*. Journal of Solution Chemistry, 1983. **12**(10): p. 741-754.

[A9.20] Stephenson, R. and J. Stuart, *Mutual Binary Solubilities - Water Alcohols and Water Esters*. Journal of Chemical and Engineering Data, 1986. **31**(1): p. 56-70.

[A9.21] Sanemasa, I., et al., *The Solubility of Benzene-Hydrocarbon Binary-Mixtures in Water*. Bulletin of the Chemical Society of Japan, 1987. **60**(2): p. 517-523.

[A9.22] Becker, P.J. and G.M. Schneider, (Liquid plus Liquid) and (Liquid plus Liquid plus Gas) Phase-Equilibria in (an Alkan-1-ol plus Water) from (Butan-1-ol plus Water) to (Octadecan-1-ol plus Water) at Pressures up to 200 MPa and Temperatures up to 650-K. Journal of Chemical Thermodynamics, 1993. **25**(6): p. 795-800.

[A9.23] Arce, A., et al., *Liquid-Liquid Equilibria of Water plus Methanol plus 1-Octanol plus Water plus Ethanol plus 1-Octanol at Various Temperatures*. Journal of Chemical and Engineering Data, 1994. **39**(2): p. 378-380.

[A9.24] Dallos, A. and J. Liszi, (Liquid Plus Liquid) Equilibria of (Octan-1-ol plus Water) at Temperatures from 288.15 K to 323.15 K. Journal of Chemical Thermodynamics, 1995. 27(4): p. 447-448.

[A9.25] Brown, J.S., et al., *Liquid-Liquid Equilibria for Binary Mixtures of Water plus Acetophenone*, *plus 1-Octanol, plus Anisole, and plus Toluene from 370 K to 550 K.* Journal of Chemical and Engineering Data, 2000. **45**(5): p. 846-850.

[A9.26] Arce, A., et al., *Isobaric Vapor-Liquid-Equilibria of Methanol plus 1-Octanol and Ethanol plus 1-Octanol Mixtures.* Journal of Chemical and Engineering Data, 1995. **40**(4): p. 1011-1014.

[A9.27] Rose, A. and W.R. Supina, Vapor Pressure and Vapor-Liquid Equilibrium Data for Methyl Esters of the Common Saturated Normal Fatty Acids. J. Chem. Eng. Data, 1961. 6(2): p. 173-179.

APPENDIX A.10. BINARY SYSTEMS CONTAINING N-NONANOL

Table A.10: Sources	s of vapour-liquid	l and liquid-liquid	equilibria	data for binary
systems with n-nonar	ol			

Components	References	Data rejected	Temperature range [K]	Pressure range [MPa]
<i>m</i> -Xylene	[A10.1]		415 - 452	0.1
<i>p</i> -Xylene	[A10.1]		414 - 451	0.1
Carbon dioxide	[A10.2]		303	11 – 34
Water	[A10.3], [A10.4]		273 - 363	0.1

REFERENCES

[A10.1] Ju, C.C., et al., *Vapor-Liquid Equilibrium - meta-Xylene and para-Xylene in Different Solvents*. Industrial and Engineering Chemistry, 1954. **46**(4): p. 754-761.

[A10.2] Pfohl, O., A. Pagel, and G. Brunner, *Phase Equilibria in Systems containing o-Cresol, p-Cresol, Carbon Dioxide, and Ethanol at 323.15-473.15 K and 10-35 MPa.* Fluid Phase Equilibria, 1999. **157**(1): p. 53-79.

[A10.3] Kinoshita, K., H. Ishikawa, and K. Shinoda, *Solubility of Alcohols in Water determined by the Surface Tension Measurements*. Bulletin of the Chemical Society of Japan, 1958. **31**(9): p. 1081-1082.

[A10.4] Stephenson, R. and J. Stuart, *Mutual Binary Solubilities - Water Alcohols and Water Esters*. Journal of Chemical and Engineering Data, 1986. **31**(1): p. 56-70.

APPENDIX A.11. BINARY SYSTEMS CONTAINING N-DECANOL

Table A.11: Sources of ve	apour-liquid	and	liquid-liquid	equilibria	data fe	or	binary
systems with n-decanol							

Components	References	Data rejected	Temperature range [K]	Pressure range [MPa]
Ethane	[A11.1], [A11.2], [A11.3]	[A11.1], [A11.2]	275 - 307	2.5 - 5
Propane	[A11.4]		378 - 408	4 – 7
<i>n</i> -Hexane	[A11.5]		283 - 333	0.003 - 0.07
Carbon dioxide	[A11.6], [A11.7], [A11.8], [A11.9]	[A11.6]	271 - 453	1 – 19
Nitrogen	[A11.10]		333 - 453	1 – 10
Water	[A11.11], [A11.12], [A11.13], [A11.14], [A11.15]		292 - 590	0.1 – 90
Methanol	[A11.16]		293 - 323	$2.10^{-6} - 0.06$
Ethanol	[A11.16]		293 - 323	$2.10^{-6} - 0.03$
<i>n-</i> Propanol	[A11.17]		293 - 323	$2.10^{-6} - 0.01$
2-Propanol	[A11.18]		293 - 323	$2.10^{-6} - 0.02$

REFERENCES

[A11.1] Lam, D.H., A. Jangkamolkulchai, and K.D. Luks, *Liquid Liquid Vapor-Phase Equilibrium Behavior of certain Binary Ethane* + n-Alkanol Mixtures. Fluid Phase Equilibria, 1990. **59**(3): p. 263-277.
[A11.2] Patton, C.L. and K.D. Luks, *Multiphase Equilibrium Behavior of the Mixture Ethane plus 1-Decanol plus n-Docosane*. Fluid Phase Equilibria, 1993. **85**: p. 181-190.

[A11.3] Lam, D.H. and K.D. Luks, *Multiphase Equilibrium Behavior of the Mixture Ethane* + *Methanol* + *1-Decanol.* Journal of Chemical and Engineering Data, 1991. **36**(3): p. 307-311.

[A11.4] Schwarz, C.E. and J.H. Knoetze, *Phase Equilibria of High Molecular Mass 1-Alcohols in Supercritical Propane*. Fluid Phase Equilibria, 2007. **258**(1): p. 51-57.

[A11.5] Wieczorek, S.A., Vapor-Pressures and Thermodynamic Properties of Decan-1-oi + N-Hexane between 283.160-K and 333.151-K. Journal of Chemical Thermodynamics, 1979. **11**(3): p. 239-245.

[A11.6] Lam, D.H., A. Jangkamolkulchai, and K.D. Luks, *Liquid Liquid Vapor-Phase Equilibrium Behavior of certain Binary Carbon Dioxide+n-Alkanol Mixtures.* Fluid Phase Equilibria, 1990. **60**(1-2): p. 131-141.

[A11.7] Lee, M.J. and J.T. Chen, *Vapor-Liquid-Equilibrium for Carbon-Dioxide Alcohol Systems*. Fluid Phase Equilibria, 1994. **92**: p. 215-231.

[A11.8] Weng, W.L., J.T. Chen, and M.J. Lee, *High-Pressure Vapor-Liquid-Equilibria for Mixtures containing a Supercritical-Fluid.* Industrial & Engineering Chemistry Research, 1994. **33**(8): p. 1955-1961.

[A11.9] Ghaziaskar, H.S., A. Daneshfar, and M. Rezayat, *The Co-Solubility of 2-Ethylhexanoic Acid and some Liquid Alcohols in Supercritical Carbon Dioxide*. Fluid Phase Equilibria, 2005. **238**(1): p. 106-111.

[A11.10] Weng, W.L. and M.J. Lee, *Vapor-Liquid Equilibria for Nitrogen with 2-Methyl-1-Pentanol, 1-Octanol, or 1-Decanol Binary Systems.* Fluid Phase Equilibria, 1996. **122**(1-2): p. 243-253.

[A11.11] Stearns, R.S., et al., *Solubilization by Solutions of Long-Chain Colloidal Electrolytes*. Journal of Chemical Physics, 1947. **15**(7): p. 496-507.

[A11.12] Addison, C.C. and S.K. Hutchinson, *The Properties of Freshly formed Surfaces .11. Factors Influencing Surface Activity and Adsorption Rates in Aqueous Decyl Alcohol Solutions.* Journal of the Chemical Society, 1949(DEC): p. 3387-3395.

[A11.13] Kinoshita, K., H. Ishikawa, and K. Shinoda, *Solubility of Alcohols in Water determined by the Surface Tension Measurements*. Bulletin of the Chemical Society of Japan, 1958. **31**(9): p. 1081-1082.

[A11.14] Stephenson, R. and J. Stuart, *Mutual Binary Solubilities - Water Alcohols and Water Esters*. Journal of Chemical and Engineering Data, 1986. **31**(1): p. 56-70.

[A11.15] Becker, P.J. and G.M. Schneider, (*Liquid plus Liquid) and (Liquid plus Liquid plus Gas) Phase-Equilibria in (an Alkan-1-ol plus Water) from (Butan-1-ol plus Water) to (Octadecan-1-ol plus Water) at Pressures up to 200 MPa and Temperatures up to 650-K.* Journal of Chemical Thermodynamics, 1993. **25**(6): p. 795-800.

[A11.16] Singh, J. and G.C. Benson, *Measurement of Vapor Pressure of Methanol-n-Decanol and Ethanol-n-Decanol Mixtures*. Canadian Journal of Chemistry, 1968. **46**(8): p. 1249-&.

[A11.17] Singh, J. and G.C. Benson, *Vapor-Liquid Equilibrium Studies on n-Propanol-n-Decanol Mixtures*. Canadian Journal of Chemistry, 1968. **46**(12): p. 2065-&.

[A11.18] Singh, J., H.D. Pflug, and G.C. Benson, *Excess Thermodynamic Properties of Isopropanol-n-Decanol Mixtures*. Canadian Journal of Chemistry, 1969. **47**(4): p. 543-&.

APPENDIX A.12. BINARY SYSTEMS CONTAINING 2-PROPANOL

Components	ents References Data rejected		Temperature range [K]	Pressure range [MPa]
Ethane	[A12.1]		308 - 313	2-5
Propane	[A12.2], [A12.3]		273 - 353	0.001 – 3
<i>n</i> -Butane	[A12.2], [A12.4], [A12.5]		298 - 365	0.01 – 1
<i>n</i> -Hexane	[A12.6], [A12.7], [A12.8], [A12.9], [A12.10], [A12.11], [A12.12]		303 - 503	0.008 – 5
<i>n-</i> Heptane	[A12.13], [A12.14], [A12.7], [A12.15], [A12.16], [A12.17], [A12.18], [A12.19], [A12.20], [A12.21]		298 - 523	0.008 – 5
<i>n</i> -Octane	[A12.22], [A12.23], [A12.24]		338 - 400	0.02 - 0.1
<i>n</i> -Decane	[A12.25]		363	0.1
<i>i</i> -Butane	[A12.2], [A12.26], [A12.27]		298 - 390	0.01 – 3
Cyclohexane	[A12.28], [A12.29], [A12.30], [A12.31], [A12.32], [A12.33], [A12.34],		298 - 350	0.006 – 0.1
Methyl- cyclohexane	[A12.29], [A12.31], [A12.35]		323 - 374	0.03 - 0.1
Ethylene	[A12.36], [A12.37]		273 - 323	0.1 – 5
Propylene	[A12.3], [A12.38]		298 - 370	0.2 - 4

Table A.12: Sources of vapour-liquid and liquid-liquid equilibria data for binary systems with 2-propanol

Appendix A.12. Binary Systems Containing 2-Propanol

Table A.12 (to be continued): Sources of vapour-liquid and liquid-liquid equilibria data for binary systems with 2-propanol

Components	References	Data rejected	Temperature range [K]	Pressure range [MPa]	
	[A12.39], [A12.40],				
Benzene	[A12.29], [A12.31],		298 - 355	0.006 - 0.1	
Denzene	[A12.41], [A12.42],		298 - 333	0.000 - 0.1	
	[A12.43], [A12.44]				
Toluene	[A12.45], [A12.46],		298 - 377	0.004 - 0.1	
Toluelle	[A12.43]		278 - 377	0.004 - 0.1	
Ethylbenzene	[A12.47], [A12.48]		354 - 409	0.1	
<i>m</i> -Xylene	[A12.43]		298	0.001 - 0.006	
o-Xylene	[A12.43]		298	9.10 ⁻⁴ - 0.006	
<i>p</i> -Xylene	[A12.43], [A12.47]		298 - 412	0.001 - 0.1	
	[A12.49], [A12.50],				
	[A12.51], [A12.52],				
Carbon dioxide	[A12.53], [A12.54],		293 - 444	0.7 - 14	
	[A12.55], [A12.56],				
	[A12.57]				
Nitrogen	[A12.58]		333 - 393	2-10	
	[A12.59], [A12.60],				
	[A12.61], [A12.62],				
	[A12.30], [A12.63],				
	[A12.64], [A12.65],				
	[A12.66], [A12.67],				
Watan	[A12.68], [A12.41],	[1 1 2 6 1]	288 - 584	0.01 – 12	
Water	[A12.69], [A12.70],	[A12.61]	200 - 304	0.01 - 12	
	[A12.71], [A12.72],				
	[A12.73], [A12.74],				
	[A12.75], [A12.76],				
	[A12.77], [A12.78],				
	[A12.79], [A12.80]				
	[A12.81], [A12.82],				
Methanol	[A12.83], [A12.84],		328 - 356	0.03 - 0.1	
	[A12.85]				

Appendix A.12. Binary Systems Containing 2-Propanol

Table A.12 (to be continued): Sources of vapour-liquid and liquid-liquid equilibria data for binary systems with 2-propanol

Components	References	Data rejected	Temperature range [K]	Pressure range [MPa]
Ethanol	[A12.81], [A12.86], [A12.17], [A12.87]		303 - 356	0.008 - 0.1
n-Propanol	[A12.81], [A12.88], [A12.89], [A12.90], [A12.91], [A12.92]		298 - 371	0.003 - 0.1

REFERENCES

[A12.1] Kodama, D., et al., *High-Pressure Phase Equilibrium for Ethane+2-Propanol at 308.15 K and 313.15 K.* Journal of Chemical and Engineering Data, 2002. **47**(4): p. 916-918.

[A12.2] Kretschmer, C.B. and R. Wiebe, *Solubility of Gaseous Paraffins in Methanol and Isopropyl Alcohol.* Journal of the American Chemical Society, 1952. **74**(5): p. 1276-1277.

[A12.3] Zabaloy, M.S., et al., *Isothermal Vapor-Liquid-Equilibrium Data for the Binaries Propane 2-Propanol and Propylene 2-Propanol.* Journal of Chemical and Engineering Data, 1993. **38**(1): p. 40-43.

[A12.4] Dell'Era, C., et al., *Vapour-Liquid Equilibrium for the Systems Butane plus Methanol*, +2-*Propanol*, +1-*Butanol*, +2-*Butanol*, +2-*Methyl*-2-*Propanol at 364.5 K*. Fluid Phase Equilibria, 2007. **254**(1-2): p. 49-59.

[A12.5] Moilanen, P., et al., Vapor-Liquid Equilibrium for Butane pus Methanol, plus Ethanol, plus 2-Propanol, plus 2-Butanol, and plus 2-Methyl-2-Propanol (TBA) at 323 K. Journal of Chemical and Engineering Data, 2008. **53**(1): p. 83-88.

[A12.6] Rotter, J.M. and H.N. Knickle, *Isobaric Vapor-Liquid-Equilibrium Data for System Normal-Hexane-2-Propanol.* Journal of Chemical and Engineering Data, 1977. **22**(3): p. 246-248.

[A12.7] Barraza, R. and J. Edwards, *Thermodynamics of the Isopropanol-Normal-Hexane and Isopropanol-Normal-Heptane Systems .3. Gas-Liquid Equilibrium.* Monatshefte Fur Chemie, 1981. **112**(8-9): p. 925-933.

[A12.8] Berro, C., E. Neau, and M. Rogalski, *Vapor-Liquid-Equilibrium of the Systems 1-Propanol-2,2,4-Trimethylpentane and 2-Propanol-Normal-Hexane*. Fluid Phase Equilibria, 1981. **7**(1): p. 41-54.

[A12.9] Maciel, M.R.W. and A.Z. Francesconi, *Excess Gibbs Free-Energies of (Normal-Hexane + Propan-1-ol) at 338.15 and 348.15-K and of (Normal-Hexane + Propan-2-ol) at 323.15-K, 338.15-K, and 348.15-K.* Journal of Chemical Thermodynamics, 1988. **20**(5): p. 539-544.

[A12.10] Wisniak, J. and A. Akunis, *Isobaric Vapor-Liquid-Equilibria in the Binary-System Hexane plus* 2-*Propanol.* Journal of Chemical and Engineering Data, 1995. **40**(4): p. 920-923.

[A12.11] Prasad, T.E.V., et al., *Boiling Temperature Measurements on the Binary Mixtures of n-Hexane with some Aliphatic Alcohols.* Physics and Chemistry of Liquids, 2003. **41**(1): p. 39-43.

[A12.12] Seo, J., J. Lee, and H. Kim, *Measurement and Correlation of Vapor-Liquid Equilibria for the 2-Propanol plus n-Hexane System near the Critical Region.* Journal of Chemical and Engineering Data, 2003. **48**(4): p. 856-859.

[A12.13] Vanness, H.C., et al., *Thermodynamic Excess Properties of 3 Alcohol-Hydrocarbon Systems*. Journal of Chemical and Engineering Data, 1967. **12**(2): p. 217-&.

[A12.14] Wisniak, J., A. Apelblat, and A. Tamir, *Vapor-Liquid-Equilibrium in the System 2-Propanol-Heptane*. Journal of Chemical and Engineering Data, 1980. **25**(2): p. 113-115.

[A12.15] Sabarathinam, P.L. and A.N. Andiappan, *Prediction of Isobaric Vapor-Liquid-Equilibrium Data from P-Tert-Chi-Data - Effect of Alcohols on the Separation of Benzene-Normal-Heptane Mixtures.* Indian Journal of Technology, 1985. **23**(3): p. 104-108.

[A12.16] Heintz, A., E. Dolch, and R.N. Lichtenthaler, *New Experimental VLE-Data for Alkanol Alkane Mixtures and their Description by an Extended Real Association (ERAS) Model.* Fluid Phase Equilibria, 1986. **27**: p. 61-79.

[A12.17] Pradhan, A.G., V.R. Bhethanabotla, and S.W. Campbell, *Vapor-Liquid-Equilibrium Data for Ethanol-n-Heptane 1-Propanol and Ethanol-n-Heptane-2-Propanol and their Interpretation by a Simple Association ModeL*. Fluid Phase Equilibria, 1993. **84**: p. 183-206.

[A12.18] Zielkiewicz, J., (Vapor plus Liquid) Equilibria in (Heptane plus Propan-2-ol or Butan-1-ol or 2-Methylpropan-1-ol or 2-Methylpropan-2-ol or Pentan-1-ol) at the Temperature 313.15-K. Journal of Chemical Thermodynamics, 1994. **26**(9): p. 919-923.

[A12.19] Prasad, T.E.V., et al., *Boiling Temperature Measurements on the Binary Mixtures of n-Heptane with some Aliphatic Alcohols.* Journal of Chemical and Engineering Data, 2001. **46**(5): p. 1266-1268.

[A12.20] Chamorro, C.R., et al., *Isothermal V.L.E. and Excess Molar Gibbs Energy of Binary and Ternary Mixtures containing Diisopropyl Ether, n-Heptane and Isopropanol at T=313.15 K.* Journal of Chemical Thermodynamics, 2002. **34**(1): p. 13-28.

[A12.21] Oh, B.C., et al., *Isothermal Vapor-Liquid Equilibria for the 2-Propanol plus n-Heptane System near the Critical Region*. Journal of Chemical and Engineering Data, 2004. **49**(2): p. 221-223.

[A12.22] Prabhu, P.S. and M. Van Winkle, *Effect of Polar Components on Relative Volatility of the Binary System: Normal Octane-Ethylcyclohexane*. J. Chem. Eng. Data, 1963. **8**(1): p. 14-20.

[A12.23] Hiaki, T., et al., *Vapor-Liquid-Equilibria of 1-Propanol or 2-Propanol with Octane at 101.3kPA*. Journal of Chemical and Engineering Data, 1995. **40**(1): p. 274-276.

[A12.24] Hiaki, T., T. Tsuji, and M. Hongo, *Isothermal Vapor-Liquid Equilibria for 2-Propanol plus Octane and 2-Propanol plus 2,2,4-Trimethylpentane at 348.15 K.* Fluid Phase Equilibria, 1996. **125**(1-2): p. 79-87.

[A12.25] Ratcliff, G.A. and K.C. Chao, *Prediction of Thermodynamic Properties of Polar Mixtures by a Group Solution Model*. Canadian Journal of Chemical Engineering, 1969. **47**(2): p. 148-&.

[A12.26] Zabaloy, M.S., et al., *Vapor-Liquid-Equilibria in Ternary Mixtures of Water Alcohol Nonpolar Gases*. Fluid Phase Equilibria, 1993. **83**: p. 159-166.

[A12.27] Ouni, T., et al., *Vapour-Liquid Equilibrium for the 2-Methylpropane plus Methanol, +Ethanol,* +2-*Propanol,* +2-*Butanol and* +2-*Methyl-2-Propanol Systems at 313.15 K.* Fluid Phase Equilibria, 2005. **232**(1-2): p. 90-99.

[A12.28] Yuan, K.S. and B.C.-Y. Lu, Vapor-Liquid Equilibria. Part 1. System Carbon Tetrachloride-Cyclohexane-Propanol-2 at Atmospheric Pressure. J. Chem. Eng. Data, 1963. **8**(4): p. 549-559.

[A12.29] Nagata, I., *Vapor-Liquid Equilibrium Data*. Journal of Chemical and Engineering Data, 1965. **10**(2): p. 106-&.

[A12.30] Verhoeye, L.A., *System Cyclohexane-2-Propanol-Water*. Journal of Chemical and Engineering Data, 1968. **13**(4): p. 462-&.

[A12.31] Nagata, I., T. Ohta, and Y. Uchiyama, *Excess Gibbs Free-Energies for Binary-Systems Isopropanol with Benzene, Cyclohexane, Methylcyclohexane.* Journal of Chemical and Engineering Data, 1973. **18**(1): p. 54-59.

[A12.32] Haase, R. and W. Tillmann, *Mixing Properties of the Liquid-System 2-Propanol+Cyclohexane*. Zeitschrift Fur Physikalische Chemie-International Journal of Research in Physical Chemistry & Chemical Physics, 1995. **189**: p. 81-88.

[A12.33] Gupta, V., et al., *Molar Excess Free Energy of Mixing of 1-Propanol or 2-Propanol with Cyclohexane at 298.15 and 308.15 K in Terms of Association Model with a Flory Contribution Term.* Fluid Phase Equilibria, 1996. **120**(1-2): p. 195-203.

[A12.34] Gao, Z.H., et al., *Determination of Vapor-Liquid Equilibrium at Far-Subatmospheric Pressures by using Headspace Chromatography*. Fluid Phase Equilibria, 1996. **126**(1): p. 135-144.

[A12.35] Loras, S., J.B. Monton, and F. Espana, *Vapor-Liquid Equilibria for the Binary Systems of Methylcyclohexane with 1-Propanol, 2-Propanol, 1-Butanol, and 2-Butanol at 101.3 kPa.* Journal of Chemical and Engineering Data, 1997. **42**(5): p. 914-918.

[A12.36] Kodama, D., et al., *High-Pressure Phase Equilibrium for Ethylene plus 2-Propanol at 283.65 K.* Journal of Chemical and Engineering Data, 2005. **50**(6): p. 1902-1904.

[A12.37] Sahgal, A., H.M. La, and W. Hayduk, *Solubility of Ethylene in Several Polar and Nonpolar-Solvents*. Canadian Journal of Chemical Engineering, 1978. **56**(3): p. 354-357.

[A12.38] Horstmann, S., et al., *Isothermal Vapor-Liquid Equilibrium and Excess Enthalpy Data for the Binary Systems Diethyl Ether plus Ethyl Tert-Butyl Ether, 1-Pentene plus Methyl Acetate, and Propene plus 2-Propanol.* Journal of Chemical and Engineering Data, 1999. **44**(3): p. 383-387.

[A12.39] Olsen, A.L. and E.R. Washburn, *The Vapor Pressure of Binary Solutions of Isopropyl Alcohol and Benzene at 25 Degrees C.* Journal of Physical Chemistry, 1937. **41**(3): p. 457-462.

[A12.40] Brown, I., W. Fock, and F. Smith, *Thermodynamic Properties of Alcohol Solutions .2. Ethanol and Isopropanol Systems.* Australian Journal of Chemistry, 1956. **9**(3): p. 364-372.

[A12.41] Rajendran, M., S. Renganarayanan, and D. Srinivasan, *Salt Effect in Phase-Equilibria - Effect of Dissolved Inorganic Salts on the Liquid Liquid Equilibria of Benzene-2-Propanol-Water System and the Vapor-Liquid-Equilibria of its Constituent Binaries.* Fluid Phase Equilibria, 1989. **50**(1-2): p. 133-164.

[A12.42] Hiaki, T., et al., *Computer-Aided Measurement of Vapor-Liquid-Equilibrium in a Still*. Canadian Journal of Chemical Engineering, 1994. **72**(1): p. 142-147.

[A12.43] Gupta, V., et al., Molar Excess Gibbs Free Energy of 1-Propanol or 2-Propanol plus Aromatic Hydrocarbons at 298.15 K in Terms of an Association Model with a Flory Contribution Term. Thermochimica Acta, 1996. **277**: p. 187-198.

[A12.44] Rhodes, J.M., et al., *Total Pressure Measurements for Benzene with 1-Propanol, 2-Propanol, 1-Pentanol, 3-Pentanol, and 2-Methyl-2-Butanol at 313.15 K.* Fluid Phase Equilibria, 2001. **179**(1-2): p. 217-229.

[A12.45] Ashcroft, S.J., A.D. Clayton, and R.B. Shearn, *Isothermal Vapor-Liquid-Equilibria for the Systems Toluene-Normal-Heptane, Toluene-Propan-2-ol, Toluene-Sulfolane, and Propan-2-ol-Sulfolane.* Journal of Chemical and Engineering Data, 1979. **24**(3): p. 195-199.

[A12.46] Rao, Y.V.C. and R. Basu, *Vapor Liquid Equilibria for the 2-Propanol Toluene System at 760-Torr And 550-Torr.* Journal of Chemical and Engineering Data, 1985. **30**(3): p. 361-363.

[A12.47] Kumar, B. and K.S.N. Raju, *Vapor-Liquid-Equilibrium Data for Systems 2-Propanol-Ethylbenzene and 2-Propanol-p-Xylene*. Indian Journal of Technology, 1976. **14**(11): p. 537-540.

[A12.48] Prasad, T.E.V., et al., *Phase Equilibria in the Binary Mixtures formed by Ethylbenzene with some Aliphatic Alcohols at 95.8kPa.* Physics and Chemistry of Liquids, 2005. **43**(1): p. 59-63.

[A12.49] Radosz, M., *Vapor-Liquid-Equilibrium for 2-Propanol and Carbon-Dioxide*. Journal of Chemical and Engineering Data, 1986. **31**(1): p. 43-45.

[A12.50] Yaginuma, R., et al., *Densities of Carbon Dioxide plus 2-Propanol at 313.15 K and Pressures to 9.8 MPa*. Journal of Chemical and Engineering Data, 1997. **42**(4): p. 814-816.

[A12.51] Bamberger, A. and G. Maurer, *High-Pressure (Vapour plus Liquid) Equilibria in (Carbon Dioxide plus Acetone or 2-Propanol) at Temperatures from 293 K to 333 K.* Journal of Chemical Thermodynamics, 2000. **32**(5): p. 685-700.

[A12.52] Galicia-Luna, L.A., A. Ortega-Rodriguez, and D. Richon, *New Apparatus for the Fast Determination of High-Pressure Vapor-Liquid Equilibria of Mixtures and of Accurate Critical Pressures.* Journal of Chemical and Engineering Data, 2000. **45**(2): p. 265-271.

[A12.53] Secuianu, C., V. Feroiu, and D. Geana, *High-Pressure Vapor-Liquid Equilibria in the System Carbon Dioxide and 2-Propanol at Temperatures from 293.25 K to 323.15 K.* Journal of Chemical and Engineering Data, 2003. **48**(6): p. 1384-1386.

[A12.54] Lazzaroni, M.J., et al., *High-Pressure Vapor-Liquid Equilbria of some Carbon Dioxide plus Organic Binary Systems*. Journal of Chemical and Engineering Data, 2005. **50**(1): p. 60-65.

[A12.55] Elizalde-Solis, O., L.A. Galicia-Luna, and L.E. Camacho-Camacho, *High-Pressure Vapor-Liquid Equilibria for CO*₂ plus Alkanol Systems and Densities of n-Dodecane and n-Tridecane. Fluid Phase Equilibria, 2007. **259**(1): p. 23-32.

[A12.56] Khalil, W., C. Coquelet, and D. Richon, *High-Pressure Vapor-Liquid Equilibria, Liquid Densities, and Excess Molar Volumes for the Carbon Dioxide+2-Propanol System from (308.10 to 348.00) K.* Journal of Chemical and Engineering Data, 2007. **52**(5): p. 2032-2040.

[A12.57] Lim, J.S., Y.G. Jung, and K.-P. Yoo, *High-Pressure Vapor-Liquid Equilibria for the Binary Mixtures of Carbon Dioxide plus Isopropanol (IPA)*. Journal of Chemical and Engineering Data, 2007. **52**(6): p. 2405-2408.

[A12.58] Weng, W.L., et al., Vapor-Liquid Equilibria for Nitrogen with 2-Propanol, 2-Butanol, or 2-Pentanol Binary Systems. Fluid Phase Equilibria, 2006. 239(2): p. 200-205.

[A12.59] Lebo, R.B., *Properties of Mixtures of Isopropyl Alcohol and Water*. Journal of the American Chemical Society, 1921. **43**: p. 1005-1011.

[A12.60] Brunjes, A.S. and M.J.P. Bogart, Vapor-Liquid Equilibria for Commercially Important Systems of Organic Solvents - The Binary Systems Ethanol-n-Butanol, Acetone-Water and Isopropanol-Water. Industrial and Engineering Chemistry, 1943. **35**: p. 255-260.

[A12.61] Wilson, A. and E.L. Simons, *Vapor-Liquid Equilibria - 2-Propanol - Water System*. Industrial and Engineering Chemistry, 1952. **44**(9): p. 2214-2219.

[A12.62] Barr-David, F. and B.F. Dodge, *Vapor-Liquid Equilibrium at High Pressures. The Systems Ethanol-Water and 2-Propanol-Water.* J. Chem. Eng. Data, 1959. **4**(2): p. 107-121.

[A12.63] Kojima, K., K. Ochi, and Y. Nakazawa, *Relationship Between Liquid Activity Coefficient and Composition for Ternary Systems*. International Chemical Engineering, 1969. **9**(2): p. 342-&.

[A12.64] Verhoeye, L. and E. Lauwers, *Vapor-Liquid Equilibrium of the System 2-Propanol-Water-1,2,3-Propanetriol at 760 mm. of Hg. J. Chem. Eng. Data, 1969.* **14**(3): p. 306-309.

[A12.65] Verhoeye, L.A., *Remarks on Determination of Wilson Constants in Correlation of Vapour-Liquid Equilibrium Data.* Chemical Engineering Science, 1970. **25**(12): p. 1903-&. [A12.66] Ramalho, R.S. and J.F. Drolet, *Vapor-Liquid Equilibrium Data for Ternary System Acetone-2-Propanol-Water and corresponding Binaries from Total Pressure Measurements.* Journal of Chemical and Engineering Data, 1971. **16**(1): p. 12-&.

[A12.67] Verhoeye, L. and H.D. Schepper, *Vapor-Liquid Equilibria of Binary, Ternary and Quaternary Systems formed by Acetone, Methanol, Propan-2-ol, and Water.* Journal of Applied Chemistry and Biotechnology, 1973. **23**(8): p. 607-619.

[A12.68] Wu, H.S., D. Hagewiesche, and S.I. Sandler, *Vapor Liquid Equilibria of 2-Propanol+Water+N,N-Dimethyl Formamide*. Fluid Phase Equilibria, 1988. **43**(1): p. 77-89.

[A12.69] Rajendran, M., S. Renganarayanan, and D. Srinivasan, Salt Effect in Phase-Equilibria and Heat of Mixing - Effect of Dissolved Inorganic Salts on the Liquid Liquid Equilibria of Ethyl-Acetate 2-Propanol Water-System and the Vapor-Liquid-Equilibria and Heat of Mixing of its Constituent Binaries. Fluid Phase Equilibria, 1991. **70**(1): p. 65-106.

[A12.70] Marzal, P., J.B. Monton, and M.A. Rodrigo, *Isobaric Vapor-Liquid Equilibria of the Water plus* 2-*Propanol System at 30, 60, and 100 kPa*. Journal of Chemical and Engineering Data, 1996. **41**(3): p. 608-611.

[A12.71] Khalfaoui, B., A.H. Meniai, and R. Borja, *Thermodynamic Properties of Water plus Normal Alcohols and Vapor-Liquid Equilibria for Binary Systems of Methanol or 2-Propanol with Water*. Fluid Phase Equilibria, 1997. **127**(1-2): p. 181-190.

[A12.72] Gu, F.Y. and Y.J. Hou, *Salt Effects on the Isobaric Vapor-Liquid Equilibrium for Four Binary Systems.* Journal of Chemical and Engineering Data, 2000. **45**(3): p. 467-470.

[A12.73] Arce, A., et al., (*Vapour plus Liquid*) Equilibrium of (*DIPE plus IPA plus Water*) at 101.32 kPa. Journal of Chemical Thermodynamics, 2003. **35**(6): p. 871-884.

[A12.74] Bermejo, M.D., et al., Bubble Points of the Systems Isopropanol-Water, Isopropanol-Water-Sodium Acetate and Isopropanol-Water-Sodium Oleate at High Pressure. Fluid Phase Equilibria, 2006. 244(1): p. 78-85.

[A12.75] Sevgili, L.M. and A. Senol, *Isobaric (Vapour plus Liquid) Equilibrium for (2-Propanol plus Water plus Ammonium Thiocyanate): Fitting the Data by an Empirical Equation.* Journal of Chemical Thermodynamics, 2006. **38**(12): p. 1539-1545.

[A12.76] Shimoyama, Y., et al., *Measurement and Correlation of Vapor-Liquid Equilibria for Water+2-Propanol, Water+2-Butanol, and Water+2-Pentanol Systems at High Temperatures and Pressures.* Journal of Chemical and Engineering Data, 2006. **51**(1): p. 51-55.

[A12.77] Li, Q., et al., Isobaric Vapor-Liquid Equilibrium for Isopropanol plus Water plus 1-Ethyl-3-Methylimidazolium Tetrafluoroborate. Journal of Chemical and Engineering Data, 2008. **53**(1): p. 275-279.

[A12.78] Verhoeye, L.A., *System 2-Isopropoxypropane-2-Propanol-Water*. Journal of Chemical and Engineering Data, 1970. **15**(2): p. 222-&.

[A12.79] Letcher, T.M. and P.M. Siswana, *Liquid Liquid Equilibria for Mixtures of an Alkanol plus Water plus a Methyl-Substituted Benzene at 25-Degrees-C.* Fluid Phase Equilibria, 1992. **74**: p. 203-217.

[A12.80] Atik, Z. and M. Chaou, Solubilities and Phase Equilibria for Ternary Solutions of Alpha, Alpha, Alpha-Trifluorotoluene, Water, and 2-Propanol at Three Temperatures and Pressure of 101.2 kPa. Journal of Chemical and Engineering Data, 2007. **52**(3): p. 932-935.

[A12.81] Ballard, L.H. and M. Vanwinkle, *Vapor-Liquid Equilibria at 760 mm Pressure - 2-Propanol-Methanol, 2-Propanol-Ethyl Alcohol, 2-Propanol-Propanol, and 2-Propanol-2-Butyl Alcohol Systems.* Industrial and Engineering Chemistry, 1952. **44**(10): p. 2450-2453.

[A12.82] Freshwat.Dc and K.A. Pike, *Vapor-Liquid Equilibrium Data for Systems of Acetone-Methanol-Isopropanol.* Journal of Chemical and Engineering Data, 1967. **12**(2): p. 179-&.

[A12.83] Gultekin, N., Vapor-Liquid-Equilibria at 1-atm for Binary and Ternary-Systems composed of Benzene, Toluene, and Meta-Xylene. Journal of Chemical and Engineering Data, 1990. **35**(2): p. 130-132.

[A12.84] Lenka, M., O. Persson, and P. Rasmussen, A Modified Dvorak-Boublik (Vapour+Liquid) Recirculating Still with Continuous Analysis of the Compositions of Phases. Journal of Chemical Thermodynamics, 1991. 23(9): p. 851-858.

[A12.85] Zhang, G., B.L. Weeks, and J. Wei, *Vapor-Liquid Equilibria Data for Methanol plus 2-Propanol plus 2-Methyl-2-Butanol and Constituent Binary Systems at 101.3 kPa*. Journal of Chemical and Engineering Data, 2007. **52**(3): p. 878-883.

[A12.86] Zielkiewicz, J., P. Oracz, and S. Warycha, *Total Vapor-Pressure Measurements and Excess Gibbs Energies for the Binary-Systems Methanol* + *Ethanol, Ethanol* + 2-*Propanol, Benzene* + *Cyclohexane, Benzene* + *Carbon-Tetrachloride and Benzene* + *Ethanol at 303.15-K and 313.15-K.* Fluid Phase Equilibria, 1990. **58**(1-2): p. 191-209.

[A12.87] Li, J.D., C.X. Chen, and J. Wang, Vapor-Liquid Equilibrium Data and their Correlation for Binary Systems consisting of Ethanol, 2-Propanol, 1,2-Ethanediol and Methyl Benzoate. Fluid Phase Equilibria, 2000. **169**(1): p. 75-84.

[A12.88] Polak, J., et al., *Molar Excess Enthalpies, Volumes, and Gibbs Free Energies of Methanol-Isomeric Butanol Systems at 25 Degrees C.* Canadian Journal of Chemistry, 1970. **48**(16): p. 2457-&.

[A12.89] Gultekin, N., Vapor Liquid Equilibria for Binary and Ternary-Systems Composed of Acetone, 2-Propanol, and 1-Propanol. Journal of Chemical and Engineering Data, 1989. **34**(2): p. 168-171.

[A12.90] Hongo, M., et al., (Vapor plus Liquid) Equilibria of (Propan-2-ol plus Propan-1-ol) and of (Propan-2-ol plus Propan-1-ol plus Calcium-Chloride) at the Temperature 298.15-K. Journal of Chemical Thermodynamics, 1992. **24**(6): p. 649-651.

[A12.91] Gabaldon, C., et al., *Isobaric Vapor-Liquid Equilibria for Binary and Ternary Systems Composed of Water, 1-Propanol, and 2-Propanol at 100 kPa.* Journal of Chemical and Engineering Data, 1996. **41**(6): p. 1379-1382.

[A12.92] Yamamoto, H. and J. Shibata, *Vapor-Liquid Equilibrium of Propan-2-ol plus Propan-1-ol plus Sodium Iodide at 298.15 K.* Journal of Chemical and Engineering Data, 1999. **44**(5): p. 1071-1075.

APPENDIX A.13. BINARY SYSTEMS CONTAINING 2-BUTANOL

Table A.13: Sources of vapour-liquid and liquid-liquid equilibria data for binarysystems with 2-butanol

Components	References	Data rejected	Temperature range [K]	Pressure range [MPa]
Methane	[A13.1]		263 - 303	0.1
Ethane	[A13.1]		263 - 303	0.1
<i>n</i> -Propane	[A13.2]		328 - 368	1.0-4
<i>n</i> -Butane	[A13.3], [A13.4]		323 - 365	0.01 – 1
<i>n</i> -Pentane	[A13.5], [A13.6]		303 - 513	0.003 - 4
<i>n</i> -Hexane	[A13.7], [A13.8], [A13.9], [A13.10], [A13.11], [A13.12]		298 - 371	0.002 - 0.2
<i>n</i> -Heptane	[A13.13], [A13.14], [A13.15], [A13.16], [A13.17]		303 - 372	0.003 - 0.1
<i>n</i> -Octane	[A13.18], [A13.19]		358 - 400	0.03 - 0.1
<i>i</i> -Butane	[A13.20]		313	0.006 - 0.5
Cyclohexane	[A13.21], [A13.15], [A13.8], [A13.22], [A13.23]		318 - 373	0.008 - 0.1
Methyl- cyclohexane	[A13.24], [A13.25]		333 - 374	0.02 - 0.1
Ethylene	[A13.1]		263 - 303	0.1
Propylene	[A13.2]		333 - 368	1-4
Benzene	[A13.26], [A13.27], [A13.28], [A13.29], [A13.30]		298 - 318	0.002 - 0.03

Table A.13 (to be continued): Sources of vapour-liquid and liquid-liquid equilibria data for binary systems with 2-butanol

Components	References	Data rejected	Temperature range [K]	Pressure range [MPa]
Toluene	[A13.29]		308	0.006 - 0.01
Ethylbenzene	[A13.31]		370 - 407	0.01
<i>m</i> -Xylene	[A13.32], [A13.33], [A13.29]		308 - 409	0.002 - 0.1
o-Xylene	[A13.29]		308	0.002 - 0.006
<i>p</i> -Xylene	[A13.29], [A13.32]		308 - 408	0.003 - 0.09
Carbon dioxide	[A13.1], [A13.34], [A13.35], [A13.36], [A13.37]		294 - 532	0.1 – 15
Nitrogen	[A13.1], [A13.38]		263 - 393	0.1 – 10
Hydrogen	[A13.1]		263 - 303	0.1
Water	[A13.39], [A13.40], [A13.41], [A13.42], [A13.43], [A13.44], [A13.45], [A13.46], [A13.47], [A13.46], [A13.47], [A13.48], [A13.51], [A13.50], [A13.51], [A13.52], [A13.53], [A13.54], [A13.55], [A13.54], [A13.56], [A13.57], [A13.58], [A13.59]	[A13.40]	214 - 573	2.10 ⁻⁴ - 11
Methanol	[A13.60], [A13.5]		298 - 303	0.002 - 0.02
Ethanol	[A13.61]		352 - 373	0.1
2-Propanol	[A13.62]		356 - 371	0.1
n-Butanol	[A13.63], [A13.64], [A13.65], [A13.15]		313 - 390	0.003 - 0.1

REFERENCES

[A13.1] Pardo, J., et al., Solubility of Gases in Butanols .3. Solubilities of Non-Polar Gases in 2-Butanol from 263.15 to 303.15 K at 101.33 kPa Partial Pressure of Gas. Fluid Phase Equilibria, 1997. **134**(1-2): p. 133-140.

[A13.2] Gros, H.P., M.S. Zabaloy, and E.A. Brignole, *High Pressure Vapour-Liquid Equilibria for Propane+2-Butanol, Propylene+2-Butanol, and Propane+2-Butanol+2-Propanol.* J. Chem. Eng. Data, 1996. **41**(2): p. 335-338.

[A13.3] Dell'Era, C., et al., *Vapour-Liquid Equilibrium for the Systems Butane plus Methanol*, +2-*Propanol*, +1-*Butanol*, +2-*Butanol*, +2-*Methyl*-2-*Propanol at 364.5 K*. Fluid Phase Equilibria, 2007. **254**(1-2): p. 49-59.

[A13.4] Moilanen, P., et al., Vapor-Liquid Equilibrium for Butane plus Methanol, plus Ethanol, plus 2-Propanol, plus 2-Butanol, and plus 2-Methyl-2-Propanol (TBA) at 323 K. Journal of Chemical and Engineering Data, 2008. **53**(1): p. 83-88.

[A13.5] Thomas, S., V.R. Bhethanabotla, and S.W. Campbell, *Total Pressure Measurements for Normal-Pentane Methanol-2-Butanol at 303.15-K.* Journal of Chemical and Engineering Data, 1991. **36**(4): p. 374-378.

[A13.6] Kim, Y., W. Bae, and H. Kim, *Isothermal Vapor-Liquid Equilibria for the n-Pentane+1-Butanol* and *n-Pentane+2-Butanol Systems near the Critical Region of the Mixtures*. Journal of Chemical and Engineering Data, 2005. **50**(5): p. 1520-1524.

[A13.7] Hanson, D.O. and Vanwinkl.M, *Alteration of Relative Volatility of n-Hexane-1-Hexene by Oxygenated and Chlorinated Solvents.* Journal of Chemical and Engineering Data, 1967. **12**(3): p. 319-&. [A13.8] Araujo, M.E., M.R.W. Maciel, and A.Z. Francesconi, *Excess Gibbs Free-Energies of (Hexane plus Butan-2-ol) and of (Cyclohexane plus Butan-2-ol) at the Temperatures (323.15, 338.15, and 348.15)-K.* Journal of Chemical Thermodynamics, 1993. **25**(11): p. 1295-1299.

[A13.9] Rodriguez, V., et al., *Vapor-Pressures of Binary-Mixtures of Hexane+1-Butanol+2-Butanol+2-Methyl-1-Propanol, or+2-Methyl-2-Propanol at 298.15-K.* Journal of Chemical and Engineering Data, 1993. **38**(3): p. 350-352.

[A13.10] Dominguez, M., et al., Isobaric Vapor-Liquid Equilibrium for the Binary Mixtures (2-Butanol plus n-Hexane) and (2-Butanol plus 1-Butylamine) and for the Ternary System (2-Butanol plus n-Hexane plus 1-Butylamine) at 101.3 kPa. Journal of Chemical and Engineering Data, 2002. **47**(3): p. 405-410.

[A13.11] Uusi-Kyyny, P., et al., Vapor Liquid Equilibrium for the Binary Systems 2-Methylpentane+2-Butanol at 329.2 K and N-Hexane+2-Butanol at 329.2 and 363.2 K with a Static Apparatus. Fluid Phase Equilibria, 2002. **201**(2): p. 343-358.

[A13.12] Prasad, T.E.V., et al., *Boiling Temperature Measurements on the Binary Mixtures of n-Hexane with some Aliphatic Alcohols.* Physics and Chemistry of Liquids, 2003. **41**(1): p. 39-43.

[A13.13] Kumar, A. and S.S. Katti, *Excess Free-Energy of Binary-Mixtures of Isomeric Butanols with Normal-Heptane*. Indian Journal of Chemistry Section a-Inorganic Bio-Inorganic Physical Theoretical & Analytical Chemistry, 1980. **19**(8): p. 795-797.

[A13.14] Kumar, A. and S.S. Katti, *Isothermal Vapor-Liquid-Equilibrium of Isomeric Butanols with n-Heptane*. Indian Journal of Technology, 1980. **18**(2): p. 60-63.

[A13.15] Zong, Z.L., X.H. Yang, and X.Y. Zheng, *Determination and Correlation of Vapor-Liquid-Equilibria of Alcohol-Solutions*. Journal of Chemical Engineering of Japan, 1983. **16**(1): p. 1-6.

[A13.16] Powell, J.R., et al., *Prediction of Anthracene Solubility in Alcohol plus Alkane Solvent Mixtures using Binary Alcoholplus Alkane VLE Data. Comparison of Kretschmer-Wiebe and Mobile Order Models.* Fluid Phase Equilibria, 1997. **134**(1-2): p. 185-200.

[A13.17] Prasad, T.E.V., et al., *Boiling Temperature Measurements on the Binary Mixtures of n-Heptane with some Aliphatic Alcohols.* Journal of Chemical and Engineering Data, 2001. **46**(5): p. 1266-1268.

[A13.18] Hiaki, T., et al., *Isobaric Vapor-Liquid Equilibria of Octane plus 1-Butanol, plus 2-Butanol, and plus 2-Methyl-2-Propanol at 101.3 kPa.* Journal of Chemical and Engineering Data, 1996. **41**(5): p. 1087-1090.

[A13.19] Hiaki, T., et al., *Isothermal Vapor-Liquid Equilibria of Octane with 1-Butanol, 2-Butanol, or 2-Methyl-2-Propanol.* Fluid Phase Equilibria, 1998. **144**(1-2): p. 145-155. [A13.20] Ouni, T., et al., *Vapour-Liquid Equilibrium for the 2-Methylpropane plus Methanol,* +*Ethanol,* +2-*Propanol,* +2-*Butanol and* +2-*Methyl-2-Propanol Systems at 313.15 K.* Fluid Phase Equilibria, 2005. **232**(1-2): p. 90-99.

[A13.21] French, H.T., *Thermodynamic Functions for the Systems 1-Butanol, 2-Butanol, and Tert-Butanol + Cyclohexane.* Journal of Solution Chemistry, 1983. **12**(12): p. 869-887.

[A13.22] Feng, L.C., et al., Vapor-Liquid Equilibria of Binary Mixtures 2-Butanol plus Butyl Acetate, Hexane plus Butyl Acetate, and Cyclohexane plus 2-Butanol at 101.3kPa. Journal of Chemical and Engineering Data, 1998. **43**(4): p. 658-661.

[A13.23] Gascon, I., et al., *Isobaric Vapour-Liquid Equilibrium of Ternary Mixtures Cyclohexane (or n-Hexane) plus 1,3-Dioxolane plus 2-Butanol at 40.0 and 101.3 kPa.* Physics and Chemistry of Liquids, 2003. **41**(1): p. 1-13.

[A13.24] Nagata, I., *Isothermal Vapor Liquid Equilibria for Binary-Mixtures of Methylcyclohexane with Alcohols*. Thermochimica Acta, 1989. **144**(1): p. 95-107.

25] Loras, S., J.B. Monton, and F. Espana, *Vapor-Liquid Equilibria for the Binary Systems of Methylcyclohexane with 1-Propanol, 2-Propanol, 1-Butanol, and 2-Butanol at 101.3 kPa.* Journal of Chemical and Engineering Data, 1997. **42**(5): p. 914-918.

[A13.26] Allen, B.B., S.P. Lingo, and W.A. Felsing, *Total and Partial Pressures of Binary Solutions of the Butyl Alcohols in Benzene at 25 Degrees C.* Journal of Physical Chemistry, 1939. **43**(4): p. 425-430.

[A13.27] Brown, I., W. Fock, and F. Smith, *The Thermodynamic Properties of Solutions of Normal and Branched Alcohols in Benzene and n-Hexane*. J. Chem. Thermodynamics, 1969. **1**(3): p. 273-291.

[A13.28] Rodriguez, V., et al., *Excess Molar Volumes and Vapor-Pressures of (Benzene + each of Several Isomers of Butanol)*. Journal of Chemical Thermodynamics, 1993. **25**(5): p. 679-685.

[A13.29] Maken, S., et al., *Vapor-Liquid Equilibria of 2-Butanol + Aromatic Hydrocarbons at 308.15 K*. Physics and Chemistry of Liquids, 2004. **42**(5): p. 447-456.

[A13.30] Villamanan, R.M., et al., *Vapor-Liquid Equilibrium of Binary and Ternary Mixtures Containing Isopropyl Ether, 2-Butanol, and Benzene at T=313.15 K.* Journal of Chemical and Engineering Data, 2006. **51**(1): p. 148-152.

[A13.31] Prasad, T.E.V., et al., *Phase Equilibria in the Binary Mixtures formed by Ethylbenzene with some Aliphatic Alcohols at 95.8kPa*. Physics and Chemistry of Liquids, 2005. **43**(1): p. 59-63.

[A13.32] Chandrashekara, M.N. and D.N. Seshadri, *Vapor-Liquid-Equilibria - Systems 2-Butanol-para-Xylene and 2-Butanol-meta-Xylene*. Journal of Chemical and Engineering Data, 1980. **25**(2): p. 124-127.

[A13.33] Prasad, T.E.V., et al., *Boiling Temperature Measurements on the Binary Mixtures of m-Xylene with some Aliphatic Alcohols.* Physics and Chemistry of Liquids, 2002. **40**(3): p. 221-224.

[A13.34] Stevens, R.M.M., et al., *High-Pressure Vapour-Liquid Equilibria in the Systems Carbon Dioxide plus 2-Butanol, plus 2-Butyl Acetate, plus Vinyl Acetate and Calculations with Three EOS Methods.* Fluid Phase Equilibria, 1997. **138**(1-2): p. 159-178.

[A13.35] Hiaki, T., et al., *Vapor-Liquid Equilibria for Supercritical Carbon Dioxide plus Butanol Systems at 313.2 K.* Journal of Supercritical Fluids, 1998. **13**(1-3): p. 23-27.

[A13.36] Silva-Oliver, G. and L.A. Galicia-Luna, Vapor-Liquid Equilibria near Critical Point and Critical Points for the CO_2+1 -Butanol and CO_2+2 -Butanol Systems at Temperatures from 324 to 432 K. Fluid Phase Equilibria, 2001. **182**(1-2): p. 145-156.

[A13.37] Chen, H.I., P.H. Chen, and H.Y. Chang, *High-Pressure Vapor-Liquid Equilibria for CO*₂ plus 2-Butanol, CO₂ plus Isobutanol, and CO₂ plus Tert-Butanol Systems. Journal of Chemical and Engineering Data, 2003. **48**(6): p. 1407-1412.

[A13.38] Weng, W.L., et al., Vapor-Liquid Equilibria for Nitrogen with 2-Propanol, 2-Butanol, or 2-Pentanol Binary Systems. Fluid Phase Equilibria, 2006. 239(2): p. 200-205.

[A13.39] Boeke, J. and K.H. Hanewald, *Specific Gravity - Composition, Boiling Point - Composition Aand Vapour - Liquid Equilibria Relations for the Systems Methyl Ethyl Ketone - Water and sec. Butanol - Water.* Recueil Des Travaux Chimiques Des Pays-Bas, 1942. **61**: p. 881-887.

[A13.40] Gaube, J., et al., Vapor-Liquid-Equilibria Measurements for some Binary-Mixtures Showing Partial Miscibility. Fluid Phase Equilibria, 1987. **35**(1-3): p. 279-289.

[A13.41] Fischer, K. and J. Gmehling, *P-x and Gamma-Infinity Data for the Different Binary Butanol-Water Systems at 50-Degrees-C.* Journal of Chemical and Engineering Data, 1994. **39**(2): p. 309-315.

[A13.42] Escobedo-Alvarado, G.N. and S.I. Sandler, *Vapor-Liquid Equilibrium of Two Aqueous Systems that Exhibit Liquid-Liquid Phase Separation*. Journal of Chemical and Engineering Data, 1999. **44**(2): p. 319-322.

[A13.43] Iwakabe, K. and H. Kosuge, *Isobaric Vapor-Liquid-Liquid Equilibria with a Newly Developed Still*. Fluid Phase Equilibria, 2001. **192**(1-2): p. 171-186.

[A13.44] Shimoyama, Y., et al., *Measurement and Correlation of Vapor-Liquid Equilibria for Water+2-Propanol, Water+2-Butanol, and Water+2-Pentanol Systems at High Temperatures and Pressures.* Journal of Chemical and Engineering Data, 2006. **51**(1): p. 51-55.

[A13.45] Ratouis, M. and M. Dode, Activites Thermodynamiques d'Alcools Aliphatiques dans l'Eau et le Liquide de Ringer .I. Alcools Aliphatiques peu Solubles dans l'Eau. Bulletin De La Societe Chimique De France, 1965(11): p. 3318-&.

[A13.46] Evans, L.R. and J.S. Lin, Secondary Butyl Alcohol-Toluene-Water Ternary System at 25.0 Degrees C and Composition of Ternary Azeotropes at Various Pressures. Journal of Chemical and Engineering Data, 1968. **13**(1): p. 14-&.

[A13.47] Moriyoshi, T., et al., *Mutual Solubility of 2-Butanol* + *Water under High-Pressure.* Journal of Chemical Thermodynamics, 1975. **7**(6): p. 537-545.

[A13.48] Bozdag, O. and J.A. Lamb, *Dependence of the Mutual Solubilities of (2-Butanol + Water) upon Pressure and Temperature*. Journal of Chemical Thermodynamics, 1983. **15**(2): p. 165-171.

[A13.49] Marongiu, B., et al., *Thermodynamic Properties of Aqueous Non-Electrolyte Mixtures - Alkanols + Water-Systems*. Journal of Molecular Liquids, 1984. **28**(4): p. 229-247.

[A13.50] Stephenson, R. and J. Stuart, *Mutual Binary Solubilities - Water Alcohols and Water Esters*. Journal of Chemical and Engineering Data, 1986. **31**(1): p. 56-70.

[A13.51] Letcher, T.M., J.D. Sewry, and D. Naran, *Phase-Equilibria for Mixtures of Ethylether* + *Water* + *an Alcohol at 25-Degrees-C.* Fluid Phase Equilibria, 1989. **49**: p. 187-193.

[A13.52] Hefter, G.T., A.F.M. Barton, and A. Chand, *Semiautomated Apparatus for the Determination of Liquid Solubilities - Mutual Solubilities of Water and Butan-2-ol.* Journal of the Chemical Society-Faraday Transactions, 1991. **87**(4): p. 591-596.

[A13.53] Letcher, T.M., S. Ravindran, and S. Radloff, *Liquid Liquid Equilibria for Mixtures of an Alkanol + Diisopropyl Ether + Water at 25-Degrees-C.* Fluid Phase Equilibria, 1992. **71**(1-2): p. 177-188.

[A13.54] Letcher, T.M. and P.M. Siswana, *Liquid Liquid Equilibria for Mixtures of an Alkanol plus Water plus a Methyl-Substituted Benzene at 25-Degrees-C.* Fluid Phase Equilibria, 1992. **74**: p. 203-217.

[A13.55] Ochi, K., T. Saito, and K. Kojima, *Measurement and Correlation of Mutual Solubilities in 2-Butanol Plus Water*. Journal of Chemical and Engineering Data, 1996. **41**(2): p. 361-364.

[A13.56] Lintomen, L., et al., *Liquid-Liquid Equilibrium of the Water plus Citric Acid plus Short Chain Alcohol plus Tricaprylin System at 298.15 K.* Journal of Chemical and Engineering Data, 2001. **46**(3): p. 546-550.

[A13.57] Naicker, P.K., S.I. Sandler, and S. Reifsnyder, *Measurement of the Liquid-Liquid Equilibria for Mixtures of Water plus Sodium Hydroxide plus an Alkanol or Dimethyl Ether using Near-Infrared Spectroscopy*. Journal of Chemical and Engineering Data, 2002. **47**(2): p. 191-194.

[A13.58] Shiflett, M.B. and A. Yokozeki, *Vapor-Liquid-Liquid Equilibria of Pentafluoroethane and Ionic Liquid Bmim PF6 Mixtures Studied with the Volumetric Method*. Journal of Physical Chemistry B, 2006. **110**(29): p. 14436-14443.

[A13.59] Chen, J.-T. and H.-Y. Chang, *Liquid-Liquid Equilibria of Water plus 2-Butanol plus (Methyl Methacrylate or Butyl Methacrylate or Isobutyl Methacrylate) at (288.2 and 318.2) K.* Journal of Chemical and Engineering Data, 2007. **52**(5): p. 1950-1954.

[A13.60] Polak, J., et al., *Molar Excess Enthalpies, Volumes, and Gibbs Free Energies of Methanol-Isomeric Butanol Systems at 25 Degrees C.* Canadian Journal of Chemistry, 1970. **48**(16): p. 2457-&.

[A13.61] Hellwig, L.R. and M. Vanwinkle, *Vapor-Liquid Equilibria for Ethyl Alcohol Binary Systems*. Industrial and Engineering Chemistry, 1953. **45**(3): p. 624-629.

[A13.62] Tamir, A. and J. Wisniak, *Vapor-Liquid-Equilibria of Isobutanol-Normal-Butanol and Isopropanol-sec-Butanol Systems*. Journal of Chemical and Engineering Data, 1975. **20**(4): p. 391-392.

[A13.63] Quitzsch, K., et al., Isobaric Liquid-Vapor Equilibrium of Quasi-Ideal Binary Systems of Normal-Butanol-sec-Butanol and Normal Butanol/Tert-Butnanol. Journal Fur Praktische Chemie, 1969. **311**(3): p. 429-&.

[A13.64] Geiseler, G., K. Suhnel, and K. Quitzsch, *Excess Properties of Binary Mixed Systems of Butanol Isomers*. Zeitschrift Fur Physikalische Chemie-Leipzig, 1973. **254**(3-4): p. 261-270.

[A13.65] Wisniak, J. and A. Tamir, *Correlation of Boiling Points of Mixtures*. Chemical Engineering Science, 1976. **31**(8): p. 631-635.

APPENDIX A.14. BINARY SYSTEMS CONTAINING 2-PENTANOL

Table A.14: Sources of vapour-liquid and liquid-liquid equilibria data for binary systems with 2-pentanol

Components	References	Data rejected	Temperature range [K]	Pressure range [MPa]
<i>n</i> -Heptane	[A14.1], [A14.2]		313 - 368	0.002 - 0.1
Carbon dioxide	[A14.3], [A14.4]		313 - 432	1 – 16
Nitrogen	[A14.5]		333 - 393	2-10
Water	[A14.6], [A14.7], [A14.8], [A14.9], [A14.10], [A14.11], [A14.12]		273 - 523	0.01 – 5
Methanol	[A14.13]		313	0.002 - 0.04
n-Propanol	[A14.14]		313	0.002 - 0.007
2-Propanol	[A14.14]		313	0.002 - 0.01

REFERENCES

[A14.1] Wolfova, J., J. Linek, and I. Wichterle, *Vapor-Liquid-Equilibria in the Heptane-2-Pentanol and Heptane-2-Methyl-1-Butanol Systems at 75, 85 and 95-Degrees-C.* Fluid Phase Equilibria, 1991. **64**: p. 281-289.

2] Rhodes, J.M., V.R. Bhethanabotla, and S.W. Campbell, *Total Vapor Pressure Measurements for Heptane plus 1-Pentanol, plus 2-Pentanol, plus 3-Pentanol, plus 2-Methyl-1-Butanol, plus 2-Methyl-2-Butanol, plus 3-Methyl-1-Butanol, and plus 3-Methyl-2-Butanol at 313.15 K.* Journal of Chemical and Engineering Data, 1997. **42**(4): p. 731-734.

[A14.3] Lee, H.S. and H. Lee, *High-Pressure Phase Equilibria for the Carbon Dioxide 2-Pentanol and Carbon Dioxide Water 2-Pentanol Systems*. Fluid Phase Equilibria, 1998. **150**: p. 695-701.

[A14.4] Silva-Oliver, G., L.A. Galicia-Luna, and S.I. Sandler, *Vapor-Liquid Equilibria and Critical Points for the Carbon Dioxide+1-Pentanol and Carbon Dioxide+2-Pentanol Systems at Temperatures from 332 to 432 K.* Fluid Phase Equilibria, 2002. **200**(1): p. 161-172.

[A14.5] Weng, W.L., et al., Vapor-Liquid Equilibria for Nitrogen with 2-Propanol, 2-Butanol, or 2-Pentanol Binary Systems. Fluid Phase Equilibria, 2006. 239(2): p. 200-205.

[A14.6] Zou, M. and J.M. Prausnitz, *Vapor-Liquid and Liquid-Liquid Equilibria in Binary Aqueous Systems*. Journal of Chemical and Engineering Data, 1987. **32**(1): p. 34-37.

[A14.7] Shimoyama, Y., et al., *Measurement and Correlation of Vapor-Liquid Equilibria for Water+2-Propanol, Water+2-Butanol, and Water+2-Pentanol Systems at High Temperatures And Pressures.* Journal of Chemical and Engineering Data, 2006. **51**(1): p. 51-55.

[A14.8] Clough, W.W. and C.O. Johns, *Higher Alcohols from Petroleum Olefins*. Industrial and Engineering Chemistry, 1923. **15**: p. 1030-1032.

[A14.9] Ginnings, P.M. and R. Webb, *Aqueous Solubilities of some Isomeric Hexanols*. Journal of the American Chemical Society, 1938. **60**: p. 1388-1389.

[A14.10] Ratouis, M. and M. Dode, Activites Thermodynamiques d'Alcools Aliphatiques dans l'Eau et le Liquide de Ringer .I. Alcools Aliphatiques peu Solubles dans l'Eau. Bulletin De La Societe Chimique De France, 1965(11): p. 3318-&.

[A14.11] Marongiu, B., et al., *Thermodynamic Properties of Aqueous Non-Electrolyte Mixtures - Alkanols + Water-Systems*. Journal of Molecular Liquids, 1984. **28**(4): p. 229-247.

[A14.12] Stephenson, R., J. Stuart, and M. Tabak, *Mutual Solubility of Water and Aliphatic-Alcohols*. Journal of Chemical and Engineering Data, 1984. **29**(3): p. 287-290.

[A14.13] Barton, D.P., V.R. Bhethanabotla, and S.W. Campbell, *Binary Total Pressure Measurements for Methanol with 1-Pentanol, 2-Pentanol, 3-Pentanol, 2-Methyl-1-Butanol, 2-Methyl-2-Butanol, 3-Methyl-1-Butanol, and 3-Methyl-2-Butanol at 313.15 K.* Journal of Chemical and Engineering Data, 1996. **41**(5): p. 1138-1140.

[A14.14] Mara, K., V.R. Bhethanabotla, and S.W. Campbell, *Total Pressure Measurements for 1-Propanol plus 1-Pentanol, 1-Propanol plus 2-Pentanol, 2-Propanol plus 1-Pentanol, and 2-Propanol plus 2-Pentanol at 313.15 K.* Fluid Phase Equilibria, 1997. **127**(1-2): p. 147-153.

APPENDIX A.15. BINARY SYSTEMS CONTAINING 2-HEXANOL

Table A.15: Sources	of	vapour-liquid	and	liquid-liquid	equilibria	data	for	binary
systems with 2-hexand	ol							

Components	References	Data rejected	Temperature range [K]	Pressure range [MPa]
Nitrogen	[A15.1]		333 - 393	2-10
Water	[A15.2], [A15.3], [A15.4]		273 - 363	0.1

REFERENCES

[A15.1] Weng, W.-L., et al., Vapor-Liquid Equilibria for Nitrogen with 2-Hexanol, 2-Heptanol, or 2-Octanol Binary Systems. Fluid Phase Equilibria, 2006. **248**(2): p. 168-173.

[A15.2] Ginnings, P.M. and R. Webb, *Aqueous Solubilities of some Isomeric Hexanols*. Journal of the American Chemical Society, 1938. **60**: p. 1388-1389.

[A15.3] Ratouis, M. and M. Dode, Activites Thermodynamiques d'Alcools Aliphatiques dans l'Eau et le Liquide de Ringer .I. Alcools Aliphatiques peu Solubles dans l'Eau. Bulletin De La Societe Chimique De France, 1965(11): p. 3318-&.

[A15.4] Stephenson, R., J. Stuart, and M. Tabak, *Mutual Solubility of Water and Aliphatic-Alcohols*. Journal of Chemical and Engineering Data, 1984. **29**(3): p. 287-290.

APPENDIX A.16. BINARY SYSTEMS CONTAINING 2-HEPTANOL

Table A.16: Sources of vapour-liquid and liquid-liquid equilibria data for binary systems with 2-heptanol

Components	References	Data rejected	Temperature range [K]	Pressure range [MPa]
Nitrogen	[A16.1]		333 - 393	2 – 10
Water	[A16.2], [A16.3]		273 - 363	0.1

REFERENCES

[A16.1] Weng, W.-L., et al., Vapor-Liquid Equilibria for Nitrogen with 2-Hexanol, 2-Heptanol, or 2-Octanol Binary Systems. Fluid Phase Equilibria, 2006. **248**(2): p. 168-173.

[A16.2] Ratouis, M. and M. Dode, Activites Thermodynamiques d'Alcools Aliphatiques dans l'Eau et le Liquide de Ringer .I. Alcools Aliphatiques peu Solubles dans l'Eau. Bulletin De La Societe Chimique De France, 1965(11): p. 3318-&.

[A16.3] Stephenson, R., J. Stuart, and M. Tabak, *Mutual Solubility of Water and Aliphatic-Alcohols*. Journal of Chemical and Engineering Data, 1984. **29**(3): p. 287-290.

APPENDIX A.17. BINARY SYSTEMS CONTAINING 2-OCTANOL

Components	References	Data rejected	Temperature range [K]	Pressure range [MPa]
Nitrogen	[A17.1]		333 - 393	2-10
Water	[A17.2], [A17.3], [A17.4]		273 - 363	0.1

Table A.17: Sources of vapour-liquid and liquid-liquid equilibria data for binary systems with 2-octanol

REFERENCES

[A17.1] Weng, W.-L., et al., Vapor-Liquid Equilibria for Nitrogen with 2-Hexanol, 2-Heptanol, or 2-Octanol Binary Systems. Fluid Phase Equilibria, 2006. **248**(2): p. 168-173.

[A17.2] Mitchell, S., A Method for Determining the Solubility of Sparingly Soluble Substances. Journal of the Chemical Society, 1926: p. 1333-1336.

[A17.3] Crittenden, E.D. and A.N. Hixson, *Extraction of Hydrogen Chloride from Aqueous Solutions*. Industrial and Engineering Chemistry, 1954. **46**(2): p. 265-274.

[A17.4] Stephenson, R. and J. Stuart, *Mutual Binary Solubilities - Water Alcohols and Water Esters*. Journal of Chemical and Engineering Data, 1986. **31**(1): p. 56-70.

APPENDIX A.18. BINARY SYSTEMS CONTAINING 3-PENTANOL

Table A.18: Sources	of vapour-liquid	and liquid-liquid	equilibria	data for binary
systems with 3-pentance	ol			

Components	References	Data rejected	Temperature range [K]	Pressure range [MPa]
<i>n</i> -Heptane	[A18.1], [A18.2]		313 - 368	0.003 - 0.1
Benzene	[A18.3]		313	0.003 - 0.02
Carbon dioxide	[A18.4]		313	2-8
Water	[A18.5], [A18.6], [A18.7], [A18.8], [A18.9]		273 - 490	0.1
Methanol	[A18.10]		313	0.003 - 0.04

REFERENCES

[A18.1] Wolfova, J., J. Linek, and I. Wichterle, *Vapor-Liquid-Equilibria in the Heptane - 3-Pentanol and Heptane - 2-Methyl-2-Butanol Systems at Constant Temperature*. Fluid Phase Equilibria, 1990. **54**: p. 69-79.

[A18.2] Rhodes, J.M., V.R. Bhethanabotla, and S.W. Campbell, *Total Vapor Pressure Measurements for Heptane plus 1-Pentanol, plus 2-Pentanol, plus 3-Pentanol, plus 2-Methyl-1-Butanol, plus 2-Methyl-2-Butanol, plus 3-Methyl-1-Butanol, and plus 3-Methyl-2-Butanol at 313.15 K.* Journal of Chemical and Engineering Data, 1997. **42**(4): p. 731-734.

[A18.3] Rhodes, J.M., et al., *Total Pressure Measurements for Benzene with 1-Propanol, 2-Propanol, 1-Pentanol, 3-Pentanol, and 2-Methyl-2-Butanol at 313.15 K.* Fluid Phase Equilibria, 2001. **179**(1-2): p. 217-229.

[A18.4] Lee, H.S., S.Y. Mun, and H. Lee, *High-Pressure Phase Equilibria for the Carbon Dioxide plus 3-Pentanol and Carbon Dioxide plus 3-Pentanol plus Water Systems*. Journal of Chemical and Engineering Data, 1999. **44**(3): p. 524-527.

[A18.5] Ginnings, P.M. and R. Webb, *Aqueous Solubilities of some Isomeric Hexanols*. Journal of the American Chemical Society, 1938. **60**: p. 1388-1389.

[A18.6] Crittenden, E.D. and A.N. Hixson, *Extraction of Hydrogen Chloride from Aqueous Solutions*. Industrial and Engineering Chemistry, 1954. **46**(2): p. 265-274.

[A18.7] Hyde, A.J., D.M. Langbridge, and A.S.C. Lawrence, *Soap* + *Water* + *Amphiphile Systems*. Discussions of the Faraday Society, 1954(18): p. 239-&.

[A18.8] Ratouis, M. and M. Dode, Activites Thermodynamiques d'Alcools Aliphatiques dans l'Eau et le Liquide de Ringer .I. Alcools Aliphatiques peu Solubles dans l'Eau. Bulletin De La Societe Chimique De France, 1965(11): p. 3318-&.

[A18.9] Stephenson, R., J. Stuart, and M. Tabak, *Mutual Solubility of Water and Aliphatic-Alcohols*. Journal of Chemical and Engineering Data, 1984. **29**(3): p. 287-290.

[A18.10] Barton, D.P., V.R. Bhethanabotla, and S.W. Campbell, *Binary Total Pressure Measurements for Methanol with 1-Pentanol, 2-Pentanol, 3-Pentanol, 2-Methyl-1-Butanol, 2-Methyl-2-Butanol, 3-Methyl-1-Butanol, and 3-Methyl-2-Butanol at 313.15 K.* Journal of Chemical and Engineering Data, 1996. **41**(5): p. 1138-1140.

APPENDIX B. CALCULATION OF UNCERTAINTIES ON TEMPERATURE AND PRESSURE

Calculations of the uncertainties on pressure and temperature measurements are similar. They are two sources of uncertainty: the uncertainty linked to the repeatability of measurements and the uncertainty of calibration. It is expressed by Equations (B.1) and (B.2):

$$u(T, K = 2) = 2\sqrt{u_{rep}^2(T) + u_{calib}^2(T)} = \sqrt{u_{rep}^2(T) + u_{ref}^2(T) + u_{corr}^2(T)}$$
(B.1)

$$u(P, K = 2) = 2\sqrt{u_{rep}^2(P) + u_{calib}^2(P)} = \sqrt{u_{rep}^2(P) + u_{ref}^2(P) + u_{corr}^2(P)}$$
(B.2)

where 2 is the coverage factor to better represent the uncertainty on the measurement. With K=2, the confidence is about 95%.

 U_{rep} , u_{ref} and u_{corr} are defined by the same kind of equations for both temperature and pressure. They are expressed below for a physical parameter θ .

B.1. UNCERTAINTY OF MEASUREMENTS REPEATABILITY

The uncertainty of measurements repeatability is defined as (Equation (B.3)):

$$u_{rep}(\theta) = \sqrt{\frac{1}{N(N-1)} \sum_{k=1}^{N} (\theta_k - \bar{\theta})^2}$$

(B.3)

where $\bar{\theta}$ is the average.

B.2. STANDARD UNCERTAINTY

The uncertainty on calibration u_{ref} is a standard uncertainty of type B. The probability of distribution of the physical parameter θ considered follows a rectangular law. The probability of distribution is therefore unvarying in the interval $[3.\theta^{-}; \theta^{+}]$. 2*a* is the interval width. U_{ref} is defined by Equation (B.4).

$$u_{ref}(\theta) = \frac{a}{\sqrt{3}}$$

(B.4)

For the dead weight balance, *a* is equal to 200 mbar and 0.013 °C for the standard platinium probe 25 Ω .

B.3. UNCERTAINTY OF CALIBRATION

The calibration compares the values read and the one given by either the dead weight balance for pressure or the standard platinium probe for temperature. Thus, this correlation corrects the value of the parameter read on the probe. Second order equations have been considered for probes calibration (Equation (B.5)):

$$\theta = a_2 \theta_{read}^2 + a_1 \theta_{read} + a_0$$

(B.5)

The uncertainty of calibration is defined by Equation (B.6):

$$u_{corr}(\theta) = \sqrt{u^{2}(a_{0}) + \theta^{2}_{read}u^{2}(a_{1}) + \theta^{4}_{read}u^{2}(a_{2}) + 2 \begin{bmatrix} \theta_{read}u(a_{0}, a_{1}) + \theta^{2}_{read}u(a_{0}, a_{2}) \\ + \theta^{3}_{read}u(a_{10}, a_{2}) \end{bmatrix}}$$
(B.6)

B.4. UNCERTAINTIES OF TEMPERATURE AND PRESSURE MEASUREMENTS

Tables B.1 and B.2 present the uncertainties of respectively temperature and pressure measured for probes calibration.

Table B.1: Uncertainties of temperature measurements

Temperatures [°C]	u (T _{bottom} , K=2) [°C]	u (T _{upper} , K=2) [°C]
-20.007	0.018	0.019
-15.044	0.017	0.018
-10.040	0.017	0.017
-5.058	0.016	0.016

u (T _{bottom} , K=2) [°C]	u (T _{upper} , K=2) [°C]
0.016	0.016
0.016	0.016
0.016	0.016
0.016	0.017
0.021	0.022
0.018	0.020
0.019	0.022
0.021	0.025
0.024	0.029
	0.016 0.016 0.016 0.016 0.021 0.018 0.019 0.021

 Table B.1 (to be continued): Uncertainties of temperature measurements

Table B.2: Uncertainties of pressure measurements

u (P) [bar]	
0.231	
0.231	
0.231	
0.231	
0.231	
0.231	
0.231	
0.231	
0.231	
0.232	
	0.231 0.231 0.231 0.231 0.231 0.231 0.231 0.231 0.231 0.231

Pressures [bar]	u (P) [bar]
52.002	0.232
57.004	0.232
62.001	0.232
67.001	0.233
72.000	0.233
76.999	0.234
81.996	0.234

Table B.2 (to be continued): Uncertainties of pressure measurements

APPENDIX C. EXPERIMENTAL COMPOSITION OF THE LIQUID AND THE VAPOUR PHASES FOR MIX 2

Temperatures [K]	Pressures [MPa]	Carbon dioxide	Hydrogen sulphide	Metha	ane Ethane	Propane	Cyclopentane	Benzene	Toluene	<i>m</i> - Xylene
283.18	1.49	0.0865	0.529	0.002	.43 0.00318	0.00081	0.00866	0.227	0.118	0.0250
313.19	3.49	0.1463	0.565	0.007	93 0.00517	0.00089	0.00897	0.138	0.106	0.0216
338.19	5.39	0.1634	0.548	0.011	48 0.00563	0.00089	0.00860	0.137	0.104	0.0211
u	u					u				u
(z Carbon dioxide)	(z Hydrogen sulphide)	u (z Methan	u (z Et e)	hane)	u (z Propane)	(z Cyclopentane	u (z Benzene)	u (z Tol	uene)	(z <i>m</i> - Xylene)
2E-03	9E-03	7E-05	1E-	.04	2E-05	3E-04	6E-03	3E-0)3	8E-04
3E-03	9E-03	2E-04	2E-	.04	3E-05	3E-04	4E-03	3E-0)3	7E-04
3E-03	9E-03	3E-04	2E-	04	2E-05	3E-04	4E-03	3E-()3	6E-04

Table C.1: Experimental composition of the liquid phase for MIX 2. u: uncertainty of measurements results from calibration.

Temperatures [K]	Pressures [MPa]	Carbon dioxide	Hydrogen sulphide	Methan	e Ethane	Propane	Cyclopentane	Benzene	Toluene	<i>m</i> - Xylene
283.17	1.50	0.429	0.500	0.0576	0.00556	0.00086	0.0005	0.005	0.0019	0.0004
313.23	3.50	0.433	0.468	0.0740	0.00548	0.00083	0.0009	0.011	0.0050	0.0010
336.82	5.42	0.408	0.493	0.0663	0.00502	0.00080	0.0012	0.017	0.0068	0.0013
u	u					u				u
(z Carbon dioxide)	(z Hydrogen sulphide)	u (z Methane)	u (z Et)	chane) u	ı (z Propane)	(z Cyclopentane	u (z Benzene)) u (z Tol	uene)	(z <i>m</i> - Xylene)
8E-03	9E-03	2E-05	2E-	.04	2E-05	2E-05	1E-04	6E-0)5	1E-05
7E-03	9E-03	2E-04	2E-	.04	2E-05	3E-05	4E-04	1E-0)4	3E-05
7E-03	9E-03	2E-04	1E-	04	2E-05	4E-05	5E-04	2E-0)/	4E-05

Table C.2: Experimental composition of the vapour phase for MIX 2. u: uncertainty of measurements results.

APPENDIX D. EXPERIMENTAL HYDRATE DISSOCIATION CONDITIONS OF MIX 3 AND 4

Table D.1: Experimental hydrate dissociation conditions in the presence of distilled water of MIX 3 (Table 2.5)

Aqueous Fractions	Temperatures [K]	Pressures [MPa]
Aqueous Fractions	(± 0.03)	(± 0.001)
0.758	290.85	3.434
0.872	290.65	3.904
0.891	290.85	4.565

Uncertainties are calculated and presented for these experimental results in Appendices E and F.

 Table D.2: Experimental hydrate dissociation conditions in the presence of distilled

 water of MIX 4 (Table 2.6)

Aqueous Fractions	Temperatures [K]	Pressures [MPa]
Aqueous Fractions	(± 0.03)	(± 0.001)
0.716	295.68	4.277
0.758	295.79	5.734
0.765	296.14	8.063

APPENDIX E. CALCULATION OF UNCERTAINTIES ON HYDRATE DISSOCIATION POINT MEASUREMENTS

As seen on Figure 2.7, the hydrate dissociation point is determined as the intersection between two curves. Depending on the tendency curve used to represent the different point, there is an uncertainty, more or less important, on the pressure and the temperature calculated. In addition to this uncertainty, the uncertainty on calibration of temperature and pressure probes is also considered.

E.1. UNCERTAINTY ON CALIBRATION

The uncertainty on calibration u_{calib} is a standard uncertainty of type B. The probability of distribution of the physical parameter θ considered follows a rectangular law. The probability of distribution is therefore unvarying in the interval $[3.\theta^-; \theta^+]$. 2*a* is the interval width. The uncertainty u_{calib} is calculated by Equation (E.1):

$$u_{calib}(\theta) = \frac{a}{\sqrt{3}}$$

(E.1)

E.2. UNCERTAINTY ON HYDRATE DISSOCIATION POINT MEASUREMENT

The uncertainty on hydrate dissociation point measurement has two sources of uncertainties: the uncertainty on temperature and the one on pressure.

The physical parameter θ can be expressed as a function of independent parameters α_k (Equation (E.2)):

$$\theta = f(\alpha_1, \alpha_2, \dots, \alpha_N)$$
(E.2)

The uncertainty on the hydrate dissociation point measurement u can be expressed as (Equation (E.3)):

$$u(\theta, K = 2) = 2 \sqrt{\sqrt{\sum_{k=1}^{N} \left(\frac{\partial f}{\partial \alpha_{k}}\right)^{2} u^{2}(\alpha_{k})} + u_{calib}^{2}(\theta)}$$

(E.3)

where 2 is the coverage factor to better represent the uncertainty on the measurement. With K=2, the confidence is about 95%.

In the case of hydrate point measurement, the uncertainty is about the temperature and the pressure of the intersection of two slopes.

The curve before the dissociation point is usually a second-order polynomial equation (Equation (E.4)):

$$P = A''T^2 + B''T + C''$$
(E.4)

And the curve after the dissociation point is usually a straight line (Equation (E.5)):

$$P = A'T + B'$$

(E.5)

The temperature of hydrate dissociation is defined as (Equation (E.6)):

$$A''T^2 + B''T + C'' = A'T + B'$$

(E.6)

It is equivalent to solve the following equation (Equation (E.7)):

$$A''T^{2} + (B'' - A')T + (C'' - B') = 0$$
(E.7)

The temperature of hydrate dissociation point T^* is thus defined by Equation (E.8).

$$T^* = \frac{-(B^{"} - A^{\prime}) + \sqrt{\Delta}}{2A^{"}}$$

with

$$\Delta = (B'' - A')^2 - 4A''(C'' - B')$$
(E.8)

and

$$P^* = A^{"}T^{*2} + B^{"}T^* + C'$$

Thus the temperature depends on parameters A ", B ", C ", A and B." The uncertainty on the temperature can be defined as follows (Equation (E.9)):

$$\overline{u(T^*, K = 2)}$$

$$= 2\sqrt{\left[\frac{\partial T^*}{\partial A^{"}}u_c(A^{"})\right]^2 + \left[\frac{\partial T^*}{\partial B^{"}}u_c(B^{"})\right]^2 + \left[\frac{\partial T^*}{\partial C^{"}}u_c(C^{"})\right]^2 + \left[\frac{\partial T^*}{\partial A^{'}}u_c(A^{'})\right]^2 + \left[\frac{\partial T^*}{\partial B^{'}}u_c(B^{'})\right]^2 + u_{calib}^2(T)}$$
(E.9)

where $u_c(\alpha_k)$ is the variance of the parameter α_k , defined after a linear regression of parameters.

As for the pressure, it can be calculated by Equation (E.5). Thus it is dependent on parameters A' and B' and the temperature T^* (Equation (E.10)).

$$u(P^*, K = 2)$$

$$= 2\sqrt{\left[\frac{\partial P^*}{\partial A^{"}}u_c(A^{"})\right]^2 + \left[\frac{\partial P^*}{\partial B^{"}}u_c(B^{"})\right]^2 + \left[\frac{\partial P^*}{\partial C^{"}}u_c(C^{"})\right]^2 + \left[\frac{\partial P^*}{\partial T^*}u(T^*)\right]^2 + u_{calib}^2(P)}$$
(E.10)

In the case if the curve before the dissociation point is a straight line, Equation (E.4) becomes Equation (E.11):

$$P^* = B^{"}T + C^{"}$$
(E.11)

Then the temperature of dissociation point is defined as (Equation (E.12)):

$$T^* = \frac{B' - C''}{B'' - A'}$$
(E.12)

The uncertainty on temperature is expressed by Equation (E.13):

$$u(T^*) = 2\sqrt{\left[\frac{\partial T^*}{\partial B^{"}}u_c(B^{"})\right]^2 + \left[\frac{\partial T^*}{\partial C^{"}}u_c(C^{"})\right]^2 + \left[\frac{\partial T^*}{\partial A'}u_c(A')\right]^2 + \left[\frac{\partial T^*}{\partial B'}u_c(B')\right]^2 + u_{calib}^2(T)}$$
(E.13)

And Equation (E.10) becomes Equation (E.14):

$$u(P^*, K = 2) = 2\sqrt{\left[\frac{\partial P^*}{\partial A'}u_c(A')\right]^2 + \left[\frac{\partial P^*}{\partial B'}u_c(B')\right]^2 + \left[\frac{\partial P^*}{\partial T^*}u(T^*)\right]^2 + u_{calib}^2(P)}$$
(E.14)

An example is given in Table E.1 for hydrate dissociation conditions of MIX 3 (Table D.1).

Table E.1: Experimental hydrate dissociation conditions in the presence of distilled water of MIX 3 and corresponding uncertainties

Temperatures [K]	u(T, K=2) [K]	Pressures [MPa]	u(P, K=2) [MPa]
290.9	3.7	3.4	0.2
290.7	2.4	3.9	0.4
290.9	0.07	4.6	0.1

N.B.: Since bubble point measurement follows the same procedure as for hydrate dissociation point measurement, uncertainties can be calculated in the same way.

APPENDIX F. CALCULATION OF UNCERTAINTIES ON AQUEOUS MOLE FRACTION

For a binary system, the aqueous mole fraction is defined as (Equation (F.1)):

$$x_{aq} = \frac{n_{aq}}{n_{aq} + n_2}$$

(F.1)

The uncertainty is given by Equation (F.2)

$$u(x_{aq}) = \sqrt{u_{rep}^2(x_{aq}) + \left(\frac{\partial x_{aq}}{\partial n_{aq}}\right)_{n_2}^2 u^2(n_{aq}) + \left(\frac{\partial x_{aq}}{\partial n_2}\right)_{n_{aq}}^2 u^2(n_2)}$$

whether

$$u(x_{aq}) = \sqrt{u_{rep}^2(x_{aq}) + \left(\frac{1 - x_{aq}}{n_{aq} + n_2}\right)^2 u^2(n_{aq}) + \left(\frac{x_{aq}}{n_{aq} + n_2}\right)^2 u^2(n_2)}$$
(F.2)

In our case, measurements are not always repeated, so u_{rep} cannot be calculated. But if they are repeated, it can be calculated as shown in Appendix B.

The number of moles n_i is determined with the volume injected. The mixture prepared is always loaded as a single mixture, under liquid phase. The aqueous solution is also under liquid state. In both cases, it is assumed that the operating temperature is not influencing the density of the fluids. Then the uncertainty on n_i can be calculated with the following simplified equation (Equation (F.3)):

$$u(n_i) = \frac{\rho_i}{M_i} u(V_i)$$
(F.3)

In the following part, uncertainties are given for calculated aqueous mole fractions for the experimental work presented in Table D.1 (MIX 3). The uncertainties on volumes are given by the manufacturers. The uncertainty on the pump is $0.3\%_{vol}$ and on the external cylinder 2.10^{-2} cm³. Thus the calculated uncertainties are given in Table F.1.

Table F.1: Experimental aqueous fraction and corresponding uncertainties of hydrate dissociation conditions of MIX 3 (Table 2.5)

Aqueous Fractions (x _{aq})	u(x _{aq} , K=2)	
0.758	0.009	
0.872	0.004	
0.891	0.008	

APPENDIX G. LIST OF PUBLICATIONS

G.1. ARTICLE

Hajiw, M., Chapoy, A., Coquelet, C., *Hydrocarbons - Water Phase Equilibria using the CPA Equation of State with a Group Contribution Method*, The Canadian Journal of Chemical Engineering, 2014, DOI: 10.1002/cjce.22093


G.2. CONFERENCES

• **SFGP 2013** (oral presentation):

Hajiw, M., Chapoy, A., Coquelet, C., *Hydrocarbons - Water Phase Equilibria using the CPA Equation of State with a Group Contribution Method*

• ICGH 8 (poster)

Hajiw, M., Chapoy, A., Coquelet, C., *Effect of Acid Gases on Methane Hydrate Stability Zone*



• AIChE 2014 (poster):

Hajiw, M., Chapoy, A., Coquelet, C., Methanol Content in Natural Gas Systems: Modelling with the GC-PR-CPA Eos

G.3. INDUSTRIAL PROJECTS

• Joint Industrial Project "Gas Hydrates and Flow Assurance":

The aim of this project is to deal with gas hydrate problems in subsea pipelines. It is mainly focused on sour and acid gases, at different concentrations. Different studies are conducted, including the impact of thermodynamic inhibitors on hydrate stability zone, inhibitor distribution in water, hydrate formation in low water content. The development of the thermodynamic model is part of this project and has been developed in six Progress Reports (01 to 05), as well as experimental measurements.

• Joint Industrial Project "Impact of Common Impurities on CO₂ Capture, Transport and Storage":

In the context of Carbon Capture, Transport and Storage (CCS), the impact of impurities on carbon dioxide transported is studied. The presence of these impurities during transport may lead to flow assurance issues, such as gas hydrate formation. The aim of this project is to study the phase behaviour of carbon dioxide in the presence of impurities and their properties (viscosity and density). Experimental measurements have been presented in two Progress Reports (01 and 02).

• Gas Processors Association "Impact of Aromatic on Acid Gas Injection":

When the natural gas is produced, acid gases are usually removed with different types of amines before being compressed for injection in underground formations. However, amines can also absorb aromatic compounds. The aim of this project is to investigate the impact of aromatics on acid gas compression design. Indeed they can condense at high pressures and lead to liquid formation in compressors or hydrate formation. Experimental measurements have been included in one Progress Report (March 2014).

ETUDE DES CONDITIONS DE DISSOCIATION DES HYDRATES DE GAZ EN PRESENCE DE GAZ ACIDES

RESUME:

De l'eau est souvent présente lors du transport du gaz naturel et du CO₂ capturé. Lors des étapes de production et de transport, les conditions de température et de pression sont sujettes au changement. La condensation de l'eau (à l'origine de la corrosion et donc d'une rupture possible des pipelines) et à la formation de glace et/ou d'hydrates en sont les conséquences principales. Or la formation d'hydrates est un sérieux problème avec un risque de blocage des pipelines. Pour éviter la formation des hydrates, des inhibiteurs chimiques sont utilisés. Il est donc indispensable de bien connaitre les équilibres entre phases pour les différents mélanges considérés pour un fonctionnement et une production en toute sécurité.

D'une part un modèle prédictif, GC-PR-CPA, a été développé. Il combine une équation d'état adaptée aux systèmes contenant de l'eau (CPA) et un modèle de contribution de groupe basé sur le modèle PPR78. Ce modèle permet de prédire, avec précision, des équilibres liquide-vapeur et liquide-liquide, des courbes de stabilité des hydrates et des enthalpies de mélange.

D'autre part, des mesures expérimentales (équilibres liquide-vapeur et points de dissociation d'hydrates de gaz acides) ont été effectuées pour compléter les bases de données sur des fluides réels, mieux comprendre leur comportement ainsi que l'influence des impuretés et de valider le modèle.

Mots clés : Thermodynamique, équations d'état, CPA, travail expérimental, hydrates, inhibiteurs

HYDRATE MITIGATION IN SOUR AND ACID GASES

ABSTRACT:

Whether in natural gas or carbon dioxide transport, water may be present. During production, transportation and processing, changes in temperature and pressure can lead to water condensation (cause of corrosion, and consequently a possible pipeline rupture), ice and/or gas hydrates formation. Hydrates are a serious flow assurance problem and may block pipelines. To avoid hydrates formation, chemical inhibitors are used. Therefore accurate knowledge of mixtures phase equilibria are important for safe operation of pipelines and production/processing facilities.

On one hand, a predictive model, called GC-PR-CPA, has been developed. It combines an equation of state adapted to systems containing associating compounds (CPA) to a group contribution method, based on the PPR78 model. This model predicts with good accuracy vapour-liquid and liquid-liquid equilibria, hydrate stability zone and enthalpies of mixing.

On another hand, experimental measurements (vapour-liquid equilibria and hydrate dissociation points of acid gases) have been conducted to complete database of real fluids, better understand their behaviour in the presence of impurities and to validate the model.

Keywords: Thermodynamic, equations of state, CPA, eexperimental work, hydrates, inhibitors



